Rev. 04.28.10\_84 NTS350 Series 1 of 4

# NTS350 Series 350 Watts

**Total Power:** 200 - 350 Watts **Input Voltage:** 85 - 264 Vac 120 - 300 Vdc **# of Outputs:** Single





### **Special Features**

- Active power factor correction
- IEC EN6100-3-2 compliance
- Remote sense
- Power fail and remote inhibit
- Single wire current sharing
- Built-in EMI filter
- Low output ripple
- 5 V standby
- 12 V fan output
- Overvoltage protection
- Overload protection
- Thermal overload protection
- DC power good
- Built in OR-ing diode / FET
- Optional fan cover (-CF suffix)
- Optional end fan cover (-CEF suffix)

### **Electrical Specifications**

Electrical 3p				
Input				
Input range:	85 - 264 Vac (wide range)			
Frequency:	47 - 440 Hz (47- 63 Hz for -CEF versions)			
Inrush current:	38 A max., cold start @ 25 °C			
Efficiency:	85% typical at full load			
EMI filter:	FCC Class B conducted and radiated; CISPR22 Class B conducted and radiated; EN55022 Class B conducted and radiated; VDE0878PT3 Class B conducted and radiated.			
Safety ground leakage current:	< 0.5 mA @ 50/60 Hz, 264 Vac input			
Output				
Maximum power:	200 W for convection; 350 W with 30CFM forced air			
Adjustment range:	± 5%			
Standby output:	5 V @ 2 A regulated, ± 5%			
Fan output:	12 V @ 1 A, -5 %, +7%, 0.5 A for -CF version			
Hold-up time:	20 ms @ 350 W load, 115 Vac nominal line at factory voltage setting			
Overload protection:	Short circuit protection on all outputs. Case overload protected @ 115 - 130% above peak rating			
Overvoltage protection:	20 - 35% above nominal output			

### Safety

TUV 60950
UL 0950
CSA 60950
cULus 60950
NEMKO 60950
AUSTEL 60950

CB Certificate and reportCE Mark (LVD)





Rev. 04.28.10\_84 NTS350 Series 2 of 4

Logic Control	
Power failure:	TTL logic signal goes high 100 - 500 msec after main output. It goes low at least 4 msec before loss of regulation
Remote on/off:	Requires an external contact closure to inhibit outputs
DC OK:	TTL logic goes high after the output is in regulation. It goes low when there is loss of regulation.
Remote sense:	Compensates for 0.5 V lead drop min. Will operate without remote sense connected. Reverse connection protected.

### **Environmental Specifications**

Operating temperature:	$0^{\circ}$ to 50 °C ambient derate each output as 2.5% per degree from 50° to 70 °C.
Storage temperature: Electromagnetic susceptibility:	-40 °C to +85 °C Designed to meet EN61000-4; -2, -3, -4, -5, -6, -8, -11 Level 3
Humidity:	Operating; non-condensing 10% to 90% RH
Vibration:	Three orthogonal axes, sweep at 1 oct/min, 5 min. dwell at four major resonances. 2 G peak 8 Hz to 500 Hz, operational
MTBF demonstrated:	1M hours at full load and 25 °C ambient conditions

Ordering Information							
Model Number	Output Voltage	Minimum Load	Maximum Load with Convection Cooling	Maximum Load with 30CFM Forced Air	Peak Load <sup>1</sup>	Regulation <sup>2</sup>	Ripple P/P (PARD)³
NTS353	12 V	0 A	16.6 A	29.2 A	33 A	± 2%	120 mV
NTS355	24 V	0 A	8.3 A	14.6 A	16.5 A	± 2%	240 mV
NTS358	48 V	0 A	4.2 A	7.3 A	8.2 A	± 2%	480 mV
NTS359	54 V	0 A	3.7 A	6.5 A	7.4 A	± 2%	540 mV

- 1. Peak current lasting < 30 seconds with a maximum 10% duty cycle.
- 2. At 25 °C including initial tolerance, line voltage, load currents and output voltages adjusted to factory settings.
- 3. Peak-to-peak with 20 MHz bandwidth and 10  $\mu F$  (tantalum capacitor) in parallel with a 0.1  $\mu F$  capacitor at rated line voltage and load ranges.
- 4. CF suffix added to the model number indicates cover with top fan. -CEF suffix added to the model number indicates cover with end mounted fan cover and AC inlet

### Pin Assignments

Connecto	ρΓ	
SK1	PIN 1 PIN 3 PIN 5	Line Neutral Ground
SK5 1 5 6 10	PIN 1 PIN 2 PIN 3 PIN 4 PIN 5 PIN 6 PIN 7 PIN 8 PIN 9 PIN 10	V1 swp - Remote Sense + Remote Sense 5VSB (standby) 5VSB return +12V Common Inhibit DC power good (DC Power Fail (POK)

#### **Mating Connectors**

**SK1 AČ input** Molex 09-50-8051 (USA) Molex 09-91-0500 (UK) PINS:08-52-0113

**SK2,3,4** Molex BB-124-08

SK5 Control signals Molex 90142-0010

PINS: 90119-2110 or Amp: 87977-3 PINS: 87309-8

Emerson Network Power Connector Kit #70-841-022 includes all of the above

### **Adjustment Potentiometers**

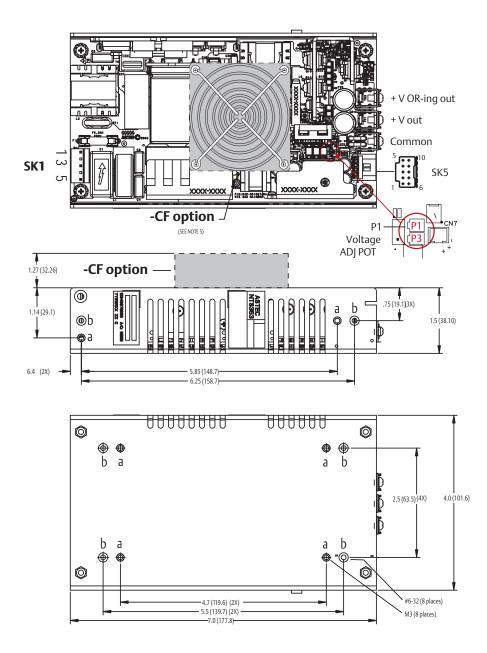
P1 +V1 Output adjust P3 +5VSB adjust

#### Notes

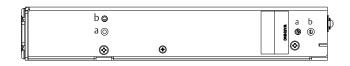
- 1. Specifications subject to change without notice.
- 2. All dimensions in inches (mm), tolerance is  $\pm .02$ ".
- 3. Specifications are at factory settings
- 4. Mounting maximum insertion depth is 0.12".
- 5. Warranty: 2 year
- 6. Weight: 2.5 lb. / 1.13 kg.

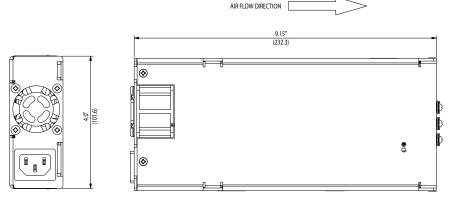
#### Rev. 04.28.10\_84 NTS350 Series 3 of 4

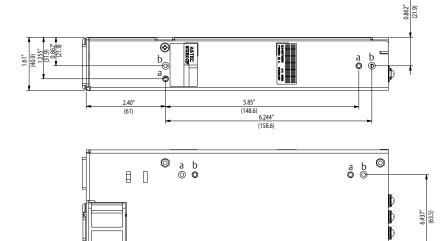
# **Mechanical Drawing**



# Mechanical Drawing - CEF option







4.7"

0

### **Americas**

Rev. 04.28.10\_84 NTS350 Series

5810 Van Allen Way Carlsbad, CA 92008

Telephone: +1 760 930 4600 Facsimile: +1 760 930 0698

### **Europe (UK)**

Waterfront Business Park Merry Hill, Dudley West Midlands, DY5 1LX United Kingdom

Telephone: +44 (0) 1384 842 211 Facsimile: +44 (0) 1384 843 355

### Asia (HK)

14/F, Lu Plaza 2 Wing Yip Street Kwun Tong, Kowloon Hong Kong

Telephone: +852 2176 3333 Facsimile: +852 2176 3888

For global contact, visit:

### www.Emerson.com/EmbeddedPower

### techsupport.embeddedpower @emerson.com

While every precaution has been taken to ensure accuracy and completeness in this literature, Emerson Network Power assumes no responsibility, and disclaims all liability for damages resulting from use of this information or for any errors or omissions.

### **Emerson Network Power.**

The global leader in enabling business-critical continuity.

AC Power

Connectivity

DC Power

Embedded Computing

Embedded Power

Monitoring

Outside Plant

Power Switching & Controls

Precision Cooling

Racks & Integrated Cabinets

Services

0

#6-32 (8 places)

Surge Protection

#### EmersonNetworkPower.com

Emerson Network Power and the Emerson Network Power logo are trademarks and service marks of Emerson Electric Co. ©2009 Emerson Electric Co.