


(2,54mm) .100"

IDSS, IDSD, IDMS, IDMD SERIES



SLIM BODY FLAT RIBBON IDC CABLES

SPECIFICATIONS

IDSS, IDSD

For complete specifications see www.samtec.com?IDSS or www.samtec.com?IDSD

Insulator Material: Black Glass Filled

Polyester

Plating: Au over 50µ" (1,27µm) Ni or Sn over 100µ" (2,54µm) Cu or 50µ" (1,27µm) Ni Wire:

28 AWG 7/36 stranded Tinned Copper

Temperature Range:

-20°C to +105°C (Rainbow Cable) -40°C to +105°C (Gray Cable) Contact: BeCu

Current Rating:

Contact Resistance: 10 m Ω max

Lead Size Range: (0,56mm) .022" SQ to (0,71mm) .028" SQ **Lead Insertion Depth:**

(5,59mm) .220" to (6,22mm) .245"

Insertion Force: (Single contact only)

4oz avg. ((0,64mm) .025" SQ probe)
Withdrawal Force:

(Single contact only) 3oz avg.

302 avg. ((0,64mm) .025" SQ probe) RoHS Compliant: Yes

SPECIFICATIONS

IDMS, IDMD

For complete specifications see www.samtec.com?IDMS or www.samtec.com?IDMD

Insulator Material: Black Glass Filled

Polyester

Plating:
Au over 50µ" (1,27µm) Ni or
Sn over 100µ" (2,54µm) Cu
or 50µ" (1,27µm) Ni Wire:

28 AWG 7/36 stranded

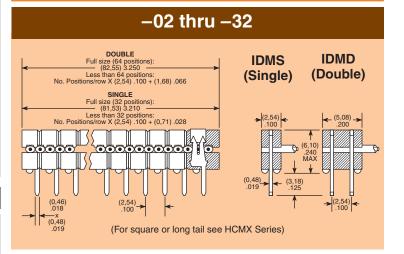
Tinned Copper
Temperature Range:
-20°C to +105°C
(Rainbow Cable)
-40°C to +105°C

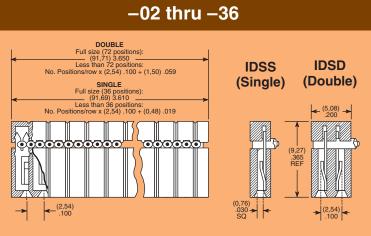
(Gray Cable) Terminal: Phosphor Bronze **Current Rating:**

RoHS Compliant: Yes

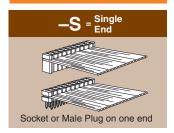
This Series is non-standard, non-returnable.

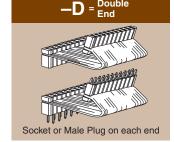
Mates with: NO. PINS TSW, MTSW, TSM, EJH **STRIP** OPTION **PER ROW IDSD Mates with:** TST, HTST, ZST = Single D = Double IDM (Color coded cable N/A for = Standard Tail Male Plug 31 thru 36 pins/row. IDS See -G = Socket

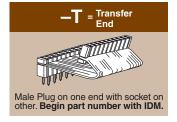




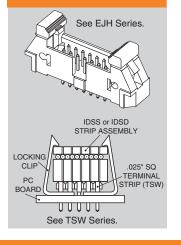
ASSEMBLY







EJECTOR HEADERS & LOCKING CLIPS

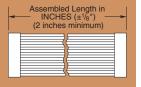






OPTION

"XX.XX" = Assembled Length



POLARIZING KEY


Optional polarizing key for use with IDSS & IDSD Series. Also polarizes SSW, SSQ, ESW & ESQ Series. Black High Temperature Thermoplastic

Order: Part Number PK-01-06 (Available in wheels of six each)

ALSO AVAILABLE

Molded-To-Position IDC Assembles

- Low Profile
- Skinny side locks
- Dual beam contacts
- Single and double row
- (6,35mm) .025" square and (5,84mm) .230" length tail available Call Samtec for HCXX Series.



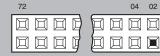
Tin Plating (Both ends)

10μ" (0,25μm) Gold IDS (-T End Assembly Required)

A = Tin IDS 10μ" (0,25μm) Gold IDM (-T End Assembly Required)

Standard plating is selective gold over BeCu contact for IDS; Selective gold over phosphor bronze for IDM.

–P "XX" =Polarized



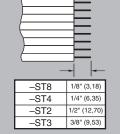
Specify "XX" as position. For Double the same position will be polarized on both ends. (Not available on IDM or EDM, unless transfer, then only the socket is polarized.)

= Gray Cable

Specify -G for Gray cable. Gray cable has one red edge. IDSS and IDMS uses .100" centerline cable. IDSD and IDMD uses .050" centerline cable. Cable is 28 AWG 7/36 copper wire. Standard cable is same as above except color coded.

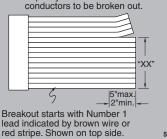
–ST "X" = Stripped & Tinned

Specify Suffix from table. All dimensions are ± 1/16" Not available in 28 positions and higher.



-B "XX" = Breakout

Specify "XX" as number of conductors to be broken out.

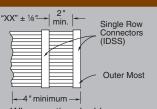


–RW

#1 wire opposite position #1.

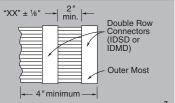
= Reversed Wiring

-S "XX" = Daisy Chain Single



When mating double row connector with two single row connectors, the outer most single will be connected to Conductor #1 and the inside single to Conductor #2.

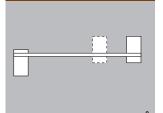
–D "XX" = Daisy Chain, Double



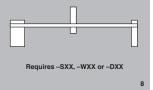
–W "XX" = Wiring Reversed Daisy Chain, Single

Same as -S "XX" except outer strip connected to Conductor #2 and inside strip connected to Conductor #1.

-R= Reversed



−M = Middle Reversed



_O = Outside Reversed

