Model 66 3/8" Square Multiturn Cermet Trimming Potentiometer



ELECTRICAL

Standard Resistance Range	10 Ohms to 2 Megohms
Standard Resistance Tolerance	$\pm 10\% (<100 \text{ Ohms} = \pm 20\%)$
Input Voltage	200 Vdc Max. or rms not to exceed power rating
Slider Current	100 mA Max. or within rated power, whichever is less
Power Rating	0.5 Watts at 70°C derating to 0 at 125°C
End Resistance	2 Ohms Max.
Actual Electrical Travel	20 turns nominal
Dielectric Strength	1,000 Vrms
Insulation Resistance	1,000 Megohms Min.
Resolution	Essentially infinite
Contact Resistance Variation	1% or 1 Ohm Max., whichever is greater

ENVIRONMENTAL

Seal 85°C Fluorinert® (No		
Temperature Coefficient	$\pm 100 \text{ ppm/°C} (<100 \text{ Ohms} = \pm 250 \text{ ppm/°C})$	
Operating Temperature Range	-65°C to +150°C	
Thermal Shock	Five cycles -65 °C to $+150$ °C (1% Δ RT, 1% Δ VR)	
Moisture Resistance	Ten 24 hour cycles (1% ΔRT, IR 1,000 Megohms Min.)	
Shock	6 ms sawtooth, 100 G's (1% ΔRT, 1% ΔVR)	
Vibration	20 G's, 10 to 2,000 Hz (1% ΔRT, 1% ΔVR)	
High Temperature Exposure	xposure 250 hours at 125°C (2% ΔRT, 2% ΔVI	
Rotational Life	200 cycles (3% ΔRT)	
Load Life	1,000 hours at 70°C & 0.5 Watts (2% ΔRT)	
Resistance to Solder Heat	260°C for 10 sec. (1% ΔRT)	

MECHANICAL

Mechanical Stops	Clutch action, both ends
Torque, Starting	5 ozin. Max. (0.035 N-m)
Weight	0.04 oz. nominal (1.1 grams)

Specifications subject to change without notice. Fluorinert® is a registered trademark of 3M Company.

BI Technologies Corporation

4200 Bonita Place, Fullerton, CA 92835 USA

Phone: 714 447 2345 Website: www.bitechnologies.com

June 3, 2010



Model 66

PACKAGING

Standard (no code): Boxes. Capacity = 100 units for 66W. 50 units for all other pin styles.

Option (TR code, available for 66W & 66X only): Tape & Reel. All units oriented with #1 pin to the right of the direction of feed.

Tape	Width =	18 mm	
	Sprocket =	Single hole, 0.050" spacing	
	Capacity =	1,000 units	
	Seat plane to centerline of sprocket hole =	0.71" (18 mm)	
Reel	Diameter =	14" (363 mm)	

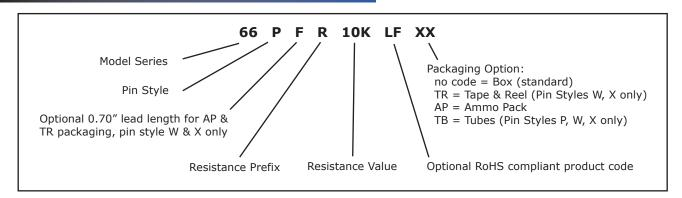
Option (AP code, available for 66X & 66W only): Ammo Pack. All units oriented with #1 pin to the right of the direction of feed.

Ammo	Tape Fold =	12" (305 mm)
	Box =	1.8" x 13" x 10" (46 mm x 330 mm x 254 mm)

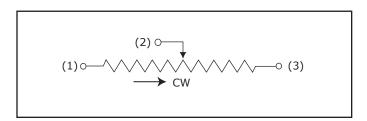
Option (TB code): Tubes. All units oriented with #1 pin to same side. Tube capacity = 50 units.

	Pin Style	Р	w	х
Dimensions	Width =	0.57"	0.28"	0.28"
	Height =	0.66"	0.93"	0.93″
	Length =	20.9"	20.6"	24.4"

ORDERING INFORMATION



CIRCUIT DIAGRAM



BI Technologies Corporation

4200 Bonita Place, Fullerton, CA 92835 USA

Phone: 714 447 2345 Website: www.bitechnologies.com

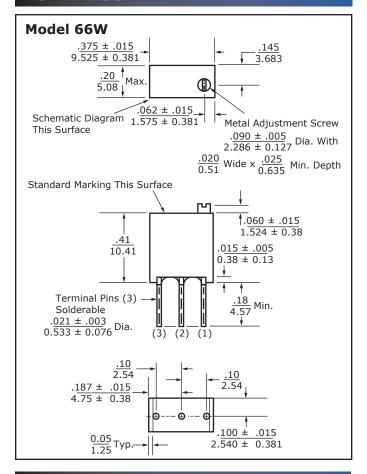
June 3, 2010



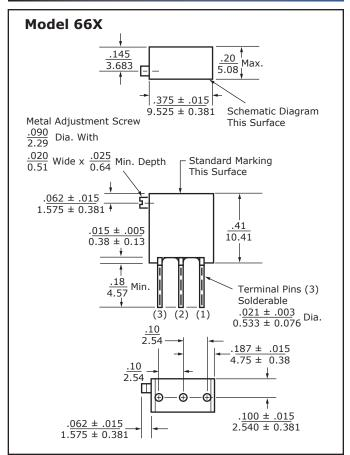
Model 66 page 2 of 3

Model 66

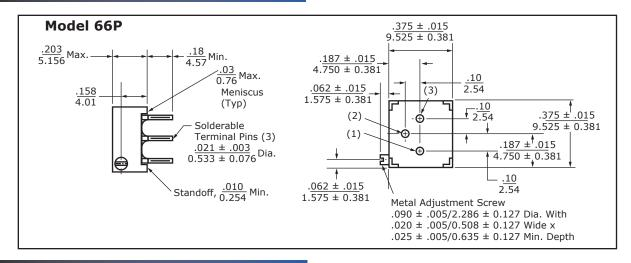
TOP ADJUSTMENT



SIDE ADJUSTMENT



SIDE ADJUSTMENT



STANDARD RESISTANCE VALUES

10	100	1K	10K	50K	250K	2Meg
20	200	2K	20K	100K	500K	
50	500	5K	25K	200K	1Meg	

BI Technologies Corporation

4200 Bonita Place, Fullerton, CA 92835 USA

Phone: 714 447 2345 Website: www.bitechnologies.com

June 3, 2010



Model 66 page 3 of 3