

3-terminal Filters(SMD Array)

Conformity to RoHS Directive

Supports Digital Broadcasting Signals and Foreign DVB-H

MEA Series MEA1608PE Type

FEATURES

- 4-line LC filter are built in one chip for high-density circuit design.
- 0.5mm low profile.
- For improvement of the mobile phone's frame(bit) error rate.
- This product is suitable for the LCD signal lines in mobile phone.

APPLICATIONS

For LCD and camera signal lines in mobile phone.

TEMPERATURE RANGES

| Operating | -40 to +85°C | |
|-----------|--------------|--|
|-----------|--------------|--|

PRODUCT IDENTIFICATION

| MEA | 1608 | Ρ | E220 | Т |
|-----|------|-----|------|-----|
| (1) | (2) | (3) | (4) | (5) |

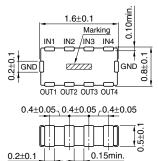
(1)Series name (4)Capacitance (pF) (2)Dimensions L×W E220: 22pF

(3) π type circuit (5)Packaging style T:Taping

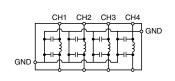
PACKAGING STYLE AND QUANTITIES

| Packaging style | Quantity |
|-----------------|------------------|
| Taping | 4000 pieces/reel |

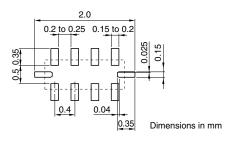
SHAPES AND DIMENSIONS/CIRCUIT DIAGRAM/RECOMMENDED PC BORARD PATTERN (REFLOW)











ELECTRICAL CHARACTERISTICS

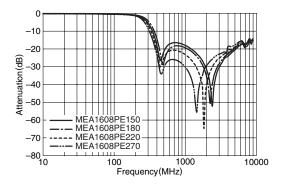
| Part No. | Rated voltage | Rated current | Capacitance | Cutoff frequency |
|--------------|---------------|---------------|-------------|------------------|
| | (V)max. | (mA)max. | (pF) | (MHz) |
| MEA1608PE150 | 6.3 | 100 | 15 | 200 |
| MEA1608PE180 | 6.3 | 100 | 18 | 200 |
| MEA1608PE220 | 6.3 | 100 | 22 | 200 |
| MEA1608PE270 | 6.3 | 100 | 27 | 200 |
| MEA1608PE330 | 6.3 | 100 | 33 | 200 |
| MEA1608PE360 | 6.3 | 100 | 36 | 200 |
| MEA1608PE440 | 6.3 | 100 | 44 | 200 |
| MEA1608PE540 | 6.3 | 100 | 54 | 200 |

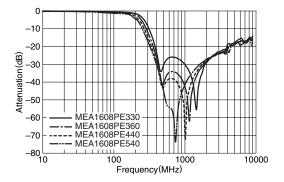
- Conformity to RoHS Directive: This means that, in conformity with EU Directive 2002/95/EC, lead, cadmium, mercury, hexavalent chromium, and specific bromine-based flame retardants, PBB and PBDE, have not been used, except for exempted applications.
- Please contact our Sales office when your application are considered the following:
 The device's failure or malfunction may directly endanger human life (e.g. application for automobile/aircraft/medical/nuclear power devices, etc.)

All specifications are subject to change without notice.

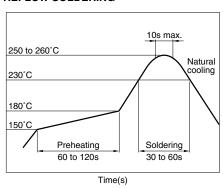


TYPICAL ELECTRICAL CHARACTERISTICS ATTENUATION vs. FREQUENCY CHARACTERISTICS





RECOMMENDED SOLDERING CONDITION REFLOW SOLDERING



[•] All specifications are subject to change without notice.