# 3M<sup>™</sup> Mini D Ribbon (MDR) Connectors

.050" Boardmount Through-Hole Vertical Receptacle - Shielded

102 Series



- Wiper-on-wiper contact for reliable repetitive plugging
- Rugged die cast metal case construction
- Screw lockdown for reliable PCB retention
- Interface latch design for connection stability
- IEEE 1284C Interface as a 36 contact connector
- Contacts: 14, 20, 26, 36, 40, 50, 68, 80 and 100
- See Regulatory Information Appendix (RIA) for chemical compliance information.

Date Modified: March 5, 2007

TS-0427-18 Sheet 1 of 3

## **Physical**

Insulation Material: Glass Filled Polyester (PBT) or Glass Filled Polyester (PCT) - (High Temp.

Option) - See ordering information

Flammability: UL 94V-0

Color: Black (PBT) or Beige (PCT)-High Temp. Option - See ordering information

Contact Material: Copper Alloy

**Plating** Underplating:  $100 \mu''$  [  $2.5 \mu m$  ] Nickel

Wiping Area:  $30 \mu''$  [  $0.76 \mu m$  ] Min. Gold Solder Tails: See ordering information

Body Material: Zinc Alloy

Plating: Nickel

**Shroud & Latch Hook** 

Material: Steel Plating: Nickel

Marking: 3M Logo and Part Number

### **Electrical**

Current Rating: 1 A

**Insulation Resistance:**  $> 5 \times 10^8 \Omega$  at 500 V<sub>DC</sub> Withstanding Voltage: 500 V<sub>RMS</sub> for 1 Minute

### **Environmental**

Temperature Rating: -20°C to +85°C

Solder Dip Test - 260°C for 10 secs., two times after 100°C max. preheat, 60 sec. **PBT Insulation Process Rating:** 

max. duration.

PCT Insulation Process Rating High Temp. Option: 260°C (profile per J-STD-020C)

UL File No.: E68080

**Interconnect Solutions** 

# 3M™ Mini D Ribbon (MDR) Connectors

.050" Boardmount Through-Hole Vertical Receptacle - Shielded

102 Series

Contact	Dim ensions							
Quantity	A B C D E							
14	0.300 [ 7.62 ]   0.93 [ 23.6 ]   1.16 [ 29.5 ]   0.50 [ 12.6 ]   .77 [ 19.5 ]							
20	0.450 [ 11.43 ]   1.08 [ 27.5 ]   1.31 [ 33.4 ]   .65 [ 16.4 ]   .92 [ 23.4 ]							
26	.600 [ 15.24 ] 1.23 [ 31.3 ] 1.46 [ 37.2 ] .80 [ 20.2 ] 1.07 [ 27.2 ]							
36	.850 [ 21.59 ]     1.48 [ 37.6 ]     1.71 [ 43.5 ]     1.05 [ 26.6 ]     1.32 [ 33.5 ]							
40 50	.950 [ 24.13 ]     1.58 [ 40.2 ]     1.81 [ 46.1 ]     1.15 [ 29.1 ]     1.42 [ 36.1 ]       1.200 [ 30.48 ]     1.83 [ 46.5 ]     2.06 [ 52.4 ]     1.40 [ 35.5 ]     1.67 [ 42.4 ]							
68	1.650 [41.91] 2.28 [57.9] 2.51 [63.8] 1.85 [46.9] 2.12 [53.8]							
80	1.950 [49.53] 2.58 [65.6] 2.81 [71.5] 2.15 [54.5] 2.42 [61.5]							
100	2.450 [62.23] 3.08 [78.3] 3.31 [84.2] 2.65 [67.2] 2.92 [74.2]							
.23 [5.8]	.075 [1.905] .075 [1.905] .0157 SQ [0.399] .134 [3.4]							
(2X) Lockstand see ordering info below								
Ordering Information  X 102 XX - 62 X 2 X C  Blank = Stand., PBT Insulator N = High Temp. Option, PCT Insulator Contact Quantity (See Table) A0 = 100 pos.  X 102 XX - 62 X 2 X C  Solder tail Plating: V = Tin-Lead over nickel (RIA E3 & C2 apply) P = Gold flash over nickel (RIA E1 & C1 apply)  Lockstand Thread 0 = M 2.6 (Special) 1 = M 2.5 (Standard)								
	TS-0427-18 Sheet 2 of 3							

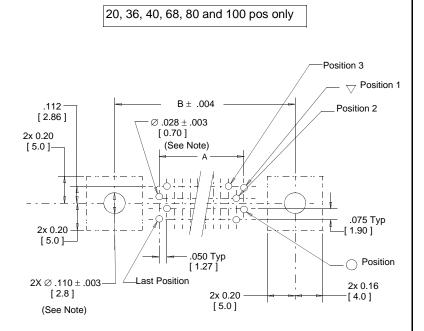
# 3M™ Mini D Ribbon (MDR) Connectors

.050" Boardmount Through-Hole Vertical Receptacle - Shielded

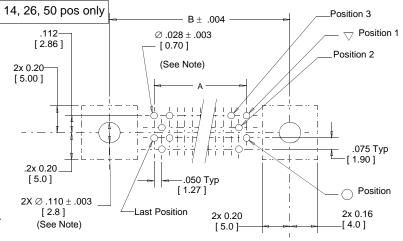
102 Series

Contact	Dimensions			
Quantity	A	В		
20	.450 [ 11.43 ]	1.081 [ 27.45 ]		
36	.850 [ 21.59 ]	1.481 [ 37.61 ]		
40	.950 [ 24.13 ]	1.581 [ 40.15 ]		
68	1.650 [ 41.91 ]	2.281 [ 57.93 ]		
80	1.950 [ 49.53 ]	2.581 [ 65.55 ]		
100	2.450 [ 62.23 ]	3.081 [ 78.25 ]		

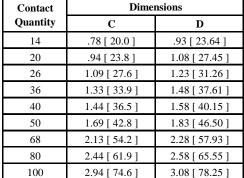
Contact	Dimensions			
Quantity	A	В		
14	.300 [ 7.62 ]	0.931[ 23.64 ]		
26	.600 [ 15.24 ]	1.231 [ 31.26 ]		
50	1.200 [ 30.48 ]	1.831 [ 46.50 ]		




Recommended Board Layout Viewed from Connector Side



Note: Plated through holes for  $.062^{\prime\prime}$  board thickness.





**Interconnect Solutions** http://www.3M.com/interconnects/

3M is a trademark of 3M Company. For technical, sales or ordering information call 800-225-5373

# Regulatory Information Appendix 3M Electronic Solutions Division/Interconnect

#### **EUROPE**

### **Appendix E1: European Union RoHS**

Directive 2002/95/EC, Restriction of the Use of Certain Hazardous Substances in Electrical & Electronic Equipment, as amended by EU Commission Decision 2005/618/EC.

### This product is RoHS Compliant 2005/95/EC.

"RoHS Compliant 2005/95/EC" means that the product or part ("Product") does not contain any of the substances in excess of the maximum concentration values in EU Directive 2002/95/EC, as amended by Commission Decision 2005/618/EC, unless the substance is in an application that is exempt under EU RoHS. Unless otherwise stated by 3M in writing, this information represents 3M's best knowledge and belief based upon information provided by third party suppliers to 3M.

In the event any product is proven not to conform with 3M's Regulatory Information Appendix, then 3M's entire liability and Buyer's exclusive remedy will be in accordance with the Warranty stated below.

#### **Appendix E2: European Union RoHS**

Directive 2002/95/EC, Restriction of the Use of Certain Hazardous Substances in Electrical & Electronic Equipment, as amended by EU Commission Decision 2005/618/EC

This product contains lead in the compliant pin area in excess of the maximum concentration value allowed but is compliant by exemption under EU Commission Decision 2005/747/EC.

"RoHS Compliant 2005/95/EC" means that the product or part ("Product") does not contain any of the substances in excess of the maximum concentration values in EU Directive 2002/95/EC, as amended by Commission Decision 2005/618/EC, unless the substance is in an application that is exempt under EU RoHS. Unless otherwise stated by 3M in writing, this information represents 3M's best knowledge and belief based upon information provided by third party suppliers to 3M.

In the event any product is proven not to conform with 3M's Regulatory Information Appendix, then 3M's entire liability and Buyer's exclusive remedy will be in accordance with the Warranty stated below.

#### **Appendix E3: European Union RoHS**

Directive 2002/95/EC, Restriction of the Use of Certain Hazardous Substances in Electrical & Electronic Equipment as amended by Commission Decision 2005/618/EC.

This product contains lead in the solder tail area in excess of the maximum concentration value allowed. Unless otherwise stated by 3M in writing, this information represents 3M's best knowledge and belief based upon information provided by third party suppliers to 3M.

In the event any product is proven not to conform with 3M's Regulatory Information Appendix, then 3M's entire liability and Buyer's exclusive remedy will be in accordance with the Warranty stated below.

### **Appendix E4: European Union RoHS**

Directive 2002/95/EC, Restriction of the Use of Certain Hazardous Substances in Electrical & Electronic Equipment, as amended by EU Commission Decision 2005/618/EC.

This product contains decaBDE in the insulating material in excess of the maximum concentration value allowed but is compliant by exemption under EU Commission Decision 2005/17/EC.

"RoHS Compliant 2005/95/EC" means that the product or part ("Product") does not contain any of the substances in excess of the maximum concentration values in EU Directive 2002/95/EC, as amended by Commission Decision 2005/618/EC, unless the substance is in an application that is exempt under EU RoHS. Unless otherwise stated by 3M in writing, this information represents 3M's best knowledge and belief based upon information provided by third party suppliers to 3M.

In the event any product is proven not to conform with 3M's Regulatory Information Appendix, then 3M's entire liability and Buyer's exclusive remedy will be in accordance with the Warranty stated below.



## Appendix C1: China RoHS

Electronic Industry Standard of the People's Republic of China, SJ/T11363-2006, Requirements for Concentration Limits for Certain Hazardous Substances in Electronic Information Products.

This symbol, per Marking for the Control of Pollution Caused by Electronic Information Products, SJ/T11364-2006, means that the product or part **does not** contain any of the following substances in excess of the following maximum concentration values in any homogeneous material: (a) 0.1% (by weight) for lead, mercury, hexavalent chromium, polybrominated biphenyls or polybrominated diphenyl ethers; or (b) 0.01% (by weight) for cadmium. Unless otherwise stated by 3M in writing, this information represents 3M's best knowledge and belief based upon information provided by third party suppliers to 3M.

In the event any product is proven not to conform with 3M's Regulatory Information Appendix, then 3M's entire liability and Buyer's exclusive remedy will be in accordance with the Warranty stated below.



#### **Appendix C2: China RoHS**

Electronic Industry Standard of the People's Republic of China, SJ/T11363-2006, Requirements for Concentration Limits for Certain Hazardous Substances in Electronic Information Products.

This symbol, per Marking for the Control of Pollution Caused by Electronic Information Products, SJ/T11364-2006, means that the product or part **does** contain a substance, as detailed in the chart below, in excess of the following maximum concentration values in any homogeneous material: (a) 0.1% (by weight) for lead, mercury, hexavalent chromium, polybrominated biphenyls or polybrominated diphenyl ethers; or (b) 0.01% (by weight) for cadmium. Unless otherwise stated by 3M in writing, this information represents 3M's best knowledge and belief based upon information provided by third party suppliers to 3M.

The numerical reference in the symbol above should not be construed as a representation regarding the product's life or an extension of a product warranty. The product warranty is stated below. In the event any product is proven not to conform with 3M's Regulatory Information Appendix, then 3M's entire liability and Buyer's exclusive remedy will be in accordance with the product Warranty stated below.

产品中有毒有害物质或元素的名称及含量 Name and Content of Hazardous Substances or Elements

/ ##   11 4 11 11 10 10 10 10 10 10 10 10 10 10 10									
部件名称	有毒有害物质或元素 (Hazardous Substances or Elements)								
(Part or Component Name)	铅(Pb)	汞 (Hg)	镉 (Cd)	六价铬 (Cr(VI))	多溴联苯 (PBB)	多溴二苯醚 (PBDE)			
端子镀层(contact plating)	×	0	0	0	0	0			

〇:表示该有毒有害物质在该部件所有均质材料中的含量均在SJ/T11363-2006 标准规定的限量要求以下。(Indicates that this hazardous substance contained in all of the homogeneous materials for this part is below the limit requirement in SI/T11363-2006.)

#### **Important Notice**

All statements, technical information, and recommendations related to 3M's products are based on information believed to be reliable, but the accuracy or completeness is not guaranteed. Before using this product, you must evaluate it and determine if it is suitable for your intended application. You assume all risks and liability associated with such use. Any statements related to the product which are not contained in 3M's current publications, or any contrary statements contained on your purchase order shall have no force or effect unless expressly agreed upon, in writing, by an authorized officer of 3M.

#### Warranty; Limited Remedy; Limited Liability.

This product will be free from defects in material and manufacture for a period of one (1) year from the time of purchase. 3M MAKES NO OTHER WARRANTIES INCLUDING, BUT NOT LIMITED TO, ANY IMPLIED WARRANTY OF MERCHANTABILITY OR FITNESS FOR A PARTICULAR PURPOSE. If this product is defective within the warranty period stated above, your exclusive remedy shall be, at 3M's option, to replace or repair the 3M product or refund the purchase price of the 3M product. Except where prohibited by law, 3M will not be liable for any indirect, special, incidental or consequential loss or damage arising from this 3M product, regardless of the legal theory asserted.



**Electronic Solutions Division** 

6801 River Place Blvd. Austin, TX 78726-9000 800/225-5373 www.3M.com/interconnects

<sup>×:</sup>表示该有毒有害物质至少在该部件的某一均质材料中的含量超出SJ/T11363-2006 标准规定的限量要求。(Indicates that this hazardous substance contained in at least one of the homogeneous materials used for this part is above the limit requirement in SJ/T11363-2006.)