
3M™ Pak 50 Boardmount Plug

.050" Straight and Right Angle, Through-Hole

P50E Series



- P50E Plug offers straight and right angle through-hole options
- Right angle P50E Plug comes with and without retention clips
- Latch/eject mechanism maintains a secure connection
- Mates to the P50E wiremount socket
- RoHS* compliant

Date Modified: December 13, 2006

TS-1144-03 Sheet 1 of 3

Physical

Insulation

Material: Glass Filled Nylon

Flammability: UL 94V-0

Color: Black

Contact

Material: Copper Alloy

Plating

Underplating: Nickel

Wiping Area: $10 \mu'' [0.25 \mu m]$ Gold

Solder Tails: Gold Flash Retention Clips: Tin-Copper

Electrical

Current Rating: 0.5 A

Insulation Resistance: $10^3 \Omega$ at $500 V_{DC}$

Withstanding Voltage: 650 V_{AC} for 1 minute

Environmental

Temperature Rating: -55°C to +85°C

Process Rating: 260°C (ref J-STD-020C)

"RoHS compliant" means that the product or part does not contain any of the following substances in excess of the following maximum concentration values in any homogeneous material, unless the substance is in an application that is exempt under RoHS: (a) 0.1% (by weight) for lead, mercury, hexavalent chromium, polybrominated biphenyls or polybrominated diphenyl ethers; or (b) 0.01% (by weight) for cadmium. Unless otherwise stated by 3M in writing, this information represents 3M's knowledge and belief based upon information provided by third party suppliers to 3M.

Interconnect Solutions

3M™ Pak 50 Boardmount Plug

.050" Straight and Right Angle, Through-Hole

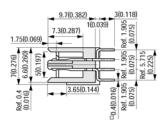
P50E Series

Product Table / Dimensions (For Straight and Right Angle)

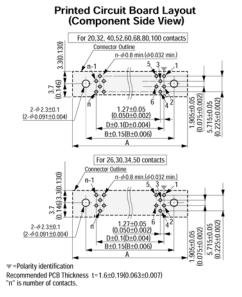
Contact Quantity	Α	В	С	D
20	27.83	22.86	15.83	11.43
	[1.096]	[0.900]	[0.623]	[0.450]
26	31.64	26.67	19.64	15.24
	[1.246]	[1.050]	[0.773]	[0.600]
30	34.18	29.21	22.18	17.78
	[1.346]	[1.150]	[0.873]	[0.700]
32	35.45	30.48	23.45	19.05
	[1.396]	[1.200]	[0.923]	[0.750]
34	36.72	31.75	24.72	20.32
	[1.446]	[1.250]	[0.973]	[0.800]
40	40.53	35.56	28.53	24.13
	[1.596]	[1.400]	[1.123]	[0.950]

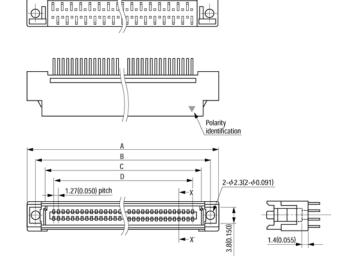
Contact Quantity	Α	В	С	D
50	46.88	41.91	34.88	30.48
	[1.846]	[1.650]	[1.373]	[1.200]
52	48.15	43.18	36.15	31.75
	[1.896]	[1.700]	[1.423]	[1.250]
60	53.23	48.26	41.23	36.83
	[2.096]	[1.900]	[1.623]	[1.450]
68	58.31	53.34	46.31	41.91
	[2.296]	[2.100]	[1.823]	[1.650]
80	65.93	60.96	53.93	49.53
	[2.596]	[2.400]	[2.123]	[1.950]
100	78.63	73.66	66.63	62.23
	[3.096]	[2.900]	[2.623]	[2.450]

X-X´ Cross Section

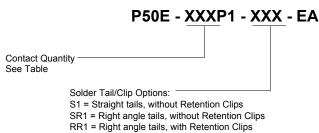


Straight Plug

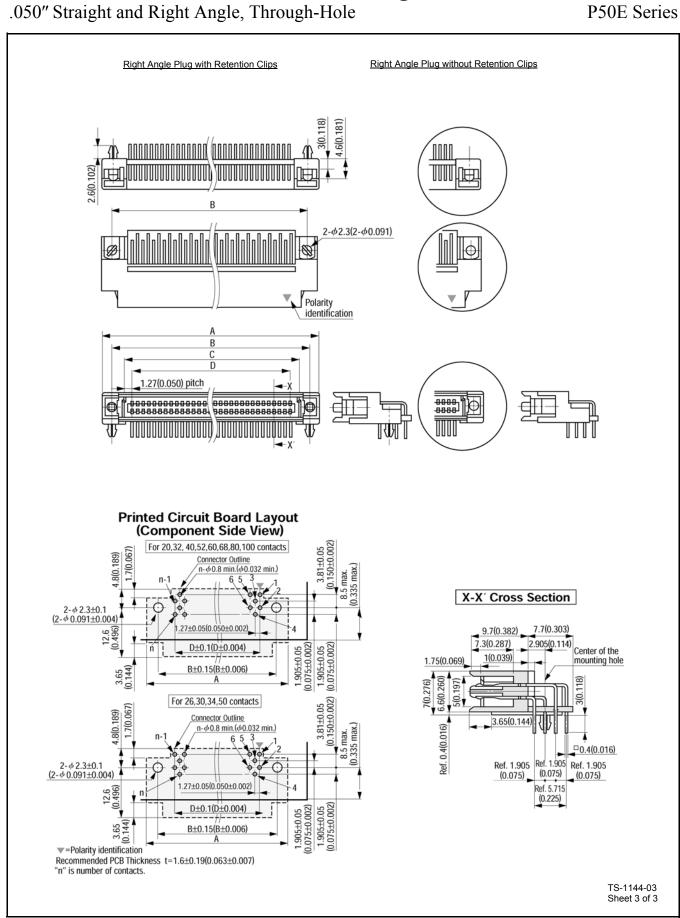




Ordering Information



TS-1144-03 Sheet 2 of 3



Important Notice

All statements, technical information, and recommendations related to 3M's products are based on information believed to be reliable, but the accuracy or completeness is not guaranteed. Before using this product, you must evaluate it and determine if it is suitable for your intended application. You assume all risks and liability associated with such use. Any statements related to the product which are not contained in 3M's current publications, or any contrary statements contained on your purchase order shall have no force or effect unless expressly agreed upon, in writing, by an authorized officer of 3M.

3M

3M Electronics

6801 River Place Blvd. Austin, TX 78726-9000 800/225-5373 www.3M.com/electronics

Warranty; Limited Remedy; Limited Liability.

This product will be free from defects in material and manufacture for a period of one (1) year from the time of purchase. 3M MAKES NO OTHER WARRANTIES INCLUDING, BUT NOT LIMITED TO, ANY IMPLIED WARRANTY OF MERCHANTABILITY OR FITNESS FOR A PARTICULAR PURPOSE. If this product is defective within the warranty period stated above, your exclusive remedy shall be, at 3M's option, to replace or repair the 3M product or refund the purchase price of the 3M product. Except where prohibited by law, 3M will not be liable for any indirect, special, incidental or consequential loss or damage arising from this 3M product, regardless of the legal theory asserted.



Minimum 10% Post-Consumer Fiber Printed in USA.

© 3M 2006