


(2,54mm) .100"

IDSS, IDSD, IDMS, IDMD SERIES



SLIM BODY FLAT RIBBON IDC CABLES

SPECIFICATIONS

IDSS, IDSD

For complete specifications see www.samtec.com?IDSS or www.samtec.com?IDSD

Insulator Material: Black Glass Filled

Polyester Plating:

Figure 1. (1,27µm) Ni or Sn over 100µ" (2,54µm) Cu or 50µ" (1,27µm) Ni Wire:

28 AWG 7/36 stranded Tinned Copper

Temperature Range:

-20°C to +105°C (Rainbow Cable) -40°C to +105°C (Gray Cable) Contact:

BeCu Current Rating:

Contact Resistance:

15 mΩ max delta from initial Lead Size Range: (0,56mm) .022" SQ to (0,71mm) .028" SQ Lead Insertion Depth: (5 59mm) .220" to

(5,59mm) .220" to (6,22mm) .245"

Insertion Force: (Single contact only)

4oz avg.

((0,64mm) .025" SQ probe)
Withdrawal Force: (Single contact only)

3oz avg. 302 avg. ((0,64mm) .025" SQ probe) RoHS Compliant: Yes

SPECIFICATIONS

IDMS, IDMD

For complete specifications see www.samtec.com?IDMS or www.samtec.com?IDMD

Insulator Material: Black Glass Filled

Polyester Plating:
Au over 50µ" (1,27µm) Ni or
Sn over 100µ" (2,54µm) Cu
or 50µ" (1,27µm) Ni

Wire:

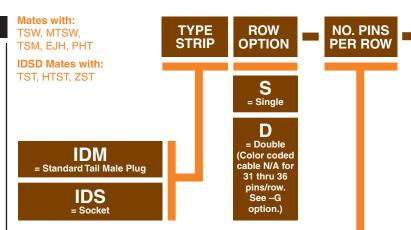
28 AWG 7/36 stranded

Tinned Copper
Temperature Range:
-20°C to +105°C
(Rainbow Cable)
-40°C to +105°C (Gray Cable)

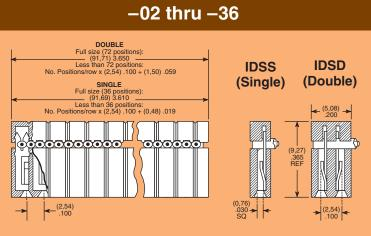
Terminal: Phosphor Bronze **Current Rating:**

RoHS Compliant:

This Series is non-standard, non-returnable.



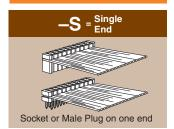
-02 thru -32 DOUBLE **IDMS IDMD** (Double) (Single) Full size (32 positions): (81,53) 3.210 Less than 32 positions: No. Positions/row X (2,54) .100 + (0,71) .028 <- (5,08) → .200 (For square or long tail see HCMX Series)

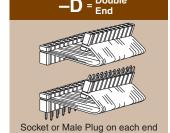


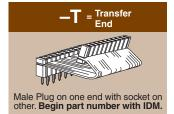
Due to technical progress, all designs, specifications and components are subject to change without notice.

WWW.SAMTEC.COM

ASSEMBLY







ALSO AVAILABLE

Molded-To-Position IDC Assemblies

- Low Profile
- Skinny side locks
- Dual beam contacts
- Single and double row
- (6,35mm) .025" square and (5,84mm) .230^t length tail available Call Samtec for HCXX Series.





"XX.XX" = Assembled Length



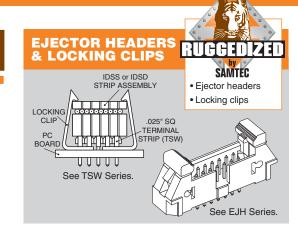
OPTION

POLARIZING KEY



Optional polarizing key for use with IDSS & IDSD Series. Also polarizes SSW, SSQ, ESW & ESQ Series. Black High Temperature Thermoplastic

Order: Part Number PK-01-06 (Available in wheels of six each)



Tin Plating (Both ends)

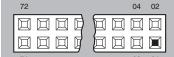
10μ" (0,25μm) Gold IDS (-T End Assembly Required)

10μ" (0,25μm) Gold IDM = Tin IDS (-T End Assembly Required)

Standard plating is selective gold over BeCu contact for IDS; Selective gold over phosphor bronze for IDM.

-P "XX"

=Polarized




Specify "XX" as position. For Double the same position will be polarized on both ends. (Not available on IDM or EDM, unless transfer, then only the socket is polarized.)

= Gray Cable

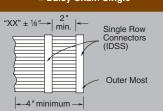
Specify -G for Gray cable. Gray cable has one red edge. IDSS and IDMS uses .100" centerline cable. IDSD and IDMD uses .050" centerline cable. Cable is 28 AWG 7/36 copper wire. Standard cable is same as above except color coded.

-ST "X" = Stripped & Tinned

Specify Suffix from table. All dimensions are ± 1/16

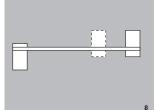


-S "XX" = Daisy Chain Single




When mating double row connector with two single row connectors, the outer most single will be connected to Conductor #1 and the inside single to Conductor #2.

-R= Reversed



$-\mathsf{M}$ = Middle Reversed

B "XX" = Breakout



-RW = Reversed Wiring

#1 wire opposite position #1.

–D "XX" = Daisy Chain, Double

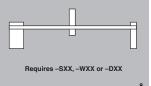
"XX" + 1/8" min. Double Row Connectors (IDSD or IDMD) Outer Most

- 4" minimum -

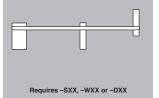
<u>–W "XX"</u> = Wiring Reversed

Daisy Chain, Single

Same as -S "XX" except outer strip connected to Conductor #2 and inside strip connected to Conductor #1.



_O = Outside Reversed



Due to technical progress, all designs, specifications and components are subject to change without notice.

WWW.SAMTEC.COM