


Subminiature, Radial Leaded, Fast-Acting Fuses PC-Tron Series





Description

- · Radial leaded, fast-acting thru-hole fuse
- Ideal for high voltage DC applications
- Board washable
- Optional mounting socket available (PCS)
- · Available in different lead configurations

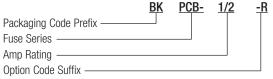
AC Time-Current Characteristics		
% of Amp Rating	Opening Time	
100%	4 hours minimum	
200%	10 second maximum	

Agency Information

- UL Recognized: E19180
- CSA: 42731

Part Number System/Ordering - An Option Code Must Be Selected

• Specify packaging code prefix, product and option code suffix

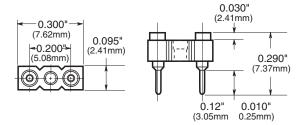


DC Application

The PC-Tron subminiature fuse is UL Recognized for DC supplementary overcurrent protection to provide individual protection for components or internal circuits in equipment. Suitability for a specific application is dependent on time constants and capacitance values. It is the responsibility of the customer to evaluate the information provided for applicability to their particular application.

PCS Mounting Socket (RoHS compliant)

 Available as option. Specify catalog number BK/PCS (100 in a polybag) and short fuse lead length — PCC or PCE



Data Sheet 2034

Specifications							
	Lead AC Voltage AC		AC	DC Voltage	DC Interrupting		
Catalog Number	Length	Rating	Interrupting	Rating	Min.	Max.	
PCB-1/2, 3/4, 1, 1-1/2, 2, 2-1/2	Full - 0.750" (straight)	250V	50A@250V - 10kA@125V 450V		300	5900A	
PCB-3	Full - 0.750" (straight)	250V	50A@250V 350V		300	4400A	
PCB-4	Full - 0.750" (straight)	-	- 400V		300	2500A	
PCC- ¹ / ₂ , ³ / ₄ , 1, 1- ¹ / ₂ , 2, 2- ¹ / ₂	Short 0.100" (straight)	250V	50A@250V - 10kA@125V	450V	300	5900A	
PCC-3	Short 0.100" (straight)	250V	50A@250V - 10kA@125V	350V	300	4400A	
PCD-5	Full - 0.750" (straight)	125V	10kA@125V	250V	300	4200A	
PCE-5	Short 0.100" (straight)	125V	10kA@125V 250V		300	4200A	
PCF-1/2, 3/4, 1, 1-1/2, 2, 2-1/2	0.475"	250V	50A@250V - 10kA@125V	450V	300	5900A	
PCF-3	0.475"	250V	50A@250V - 10kA@125V	350V	300	4400A	
PCG-5	0.475"	125V	10kA@125V	250V	300	4200A	
PCH-1/2, 3/4, 1, 1-1/2, 2, 2-1/2	0.125"	250V	50A@250V - 10kA@125V	450V	300	5900A	
PCH-3	0.125"	250V	50A@250V - 10kA@125V	350V	300	4400A	
PCH-4	0.125"	-	- 400V 300		2500A		
PCI-5	0.125"	125V	10kA@125V 250V 300 4		4200A		

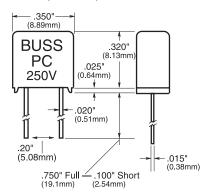
Device designed to carry rated current for four hours minimum. An operating current of 80% or less of rated current is recommended, with further derating required at elevated ambient temperatures.

0810 BU-SB10809 Page 1 of 2

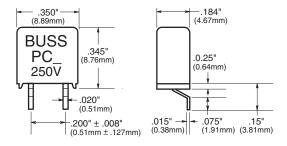


Dimensions - mm (±0.005"/0.13mm)

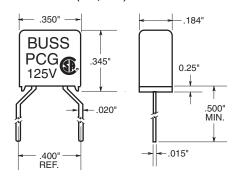
Standard Fuse (PCB, PCD)



Dimensional Data (PCH, PCI)



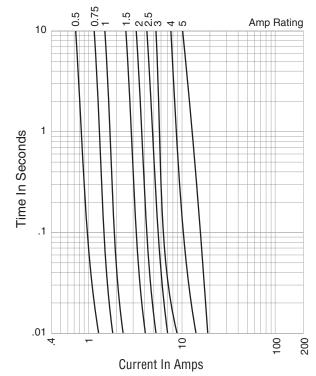
Dimensional Data (PCF, PCG)



Packaging Code		
Packaging Code Prefix Description/Quantity		
Blank	5 fuses	
BK	100 fuses in a carton	
TR*	500 fuses on Tape-and-Reel	

^{*} Only for PCB and PCD

Time-Current Characteristic Curves-Average Melt



Max. Total Clearing I2t (Amps2 Sec.)

Amp	125Vac		250Vac		
Rating	50A	1,000A	10,000A	35A & 50A	
1/2A	0.006	0.006	0.006	0.006	
3/4A	0.016	0.016	0.016	0.016	
1A	0.020	0.020	0.020	0.020	
1-1/2A	0.090	0.090	0.090	0.090	
2A	0.200	0.200	0.200	0.200	
2-1/2A	0.300	0.300	0.300	0.300	
3A	0.750	0.750	0.750	0.750	
5A	5.0	5.0	5.0	_	
Note: Power Factor > 0.90.					

Option Code	
Option Code Suffix Description	
-R	RoHS Compliant
-SD	Solder Dipped

The only controlled copy of this Data Sheet is the electronic read-only version located on the Cooper Bussmann Network Drive. All other copies of this document are by definition uncontrolled. This bulletin is intended to clearly present comprehensive product data and provide technical information that will help the end user with design applications. Cooper Bussmann reserves the right, without notice, to change design or construction of any products and to discontinue or limit distribution of any products. Cooper Bussmann also reserves the right to change or update, without notice, any technical information contained in this bulletin. Once a product has been selected, it should be tested by the user in all possible applications.

Life Support Policy: Cooper Bussmann does not authorize the use of any of its products for use in life support devices or systems without the express written approval of an officer of the Company. Life support systems are devices which support or sustain life, and whose failure to perform, when properly used in accordance with instructions for use provided in the labeling, can be reasonably expected to result in significant injury to the user.

© 2010 Cooper Bussmann www.cooperbussmann.com







Data Sheet 2034

