
COOFER BUSSMann[®]

S-8000 Series

¹/₄" x 1¹/₄" Fuse Blocks



Description

- For ¹/₄" x 1¹/₄" (6.3 x 32mm) fuses
- Bolt-in and snap-in mounting available
- Tight cluster mounting
- All types of terminal configurations
- · Clips made of spring-bronze
- Anti-rotational pin provided
- Flame retardant thermoplastic meets UL 94V0

Environmental Data

- Relative Temperature Index (RTI)
 - Bolt-in 130°C
 - Snap-in 110°C

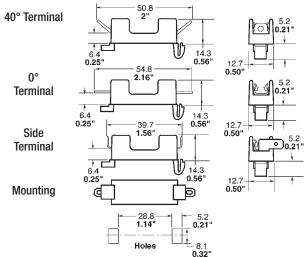
Agency Information

- UL Recognized: E14853
- CSA Certified: 47235

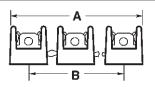
Specifications					
Series	Volts	UL Max Amps	CSA Max. Amps		
S-8000	300Vac/dc	25	21		
S-8100	300Vac/dc	20	13		
S-8200	300Vac/dc	20	16		
S-8300	300Vac/dc	30	25		

Dimensions - mm/in.

S-8000 Single-Pole Snap-In Mounting Series

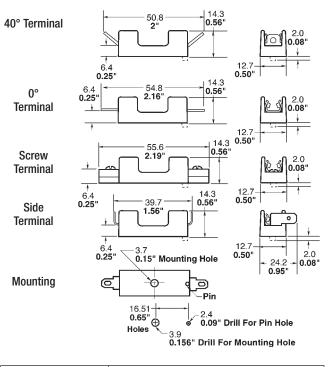


Multiple Pole



Mounting Dimensions					
No. of	Incl	hes	Millimeters		
Poles	Α	B	Α	В	
1	—	_	—	-	
2	1¹/8"	⁵ /8"	28.6	15.9	
3	1³/4"	1 ¹ /4"	44.4	31.8	
4	2 ³ /8"	1 ⁷ /8"	60.3	47.6	
5	3"	2 ¹ /2"	76.2	63.5	
6	3 ⁵/8"	3 ¹ /8"	92.1	79.4	
7	4 ¹ /4"	3 ³ /4"	108.0	95.2	
8	4 ⁷ /8"	4 ³ /8"	123.8	111.1	
9	5 ¹ /2"	5"	139.7	127.0	
10	6 ¹ /8"	5⁵/ 8 ''	155.6	142.9	
11	6 ³ /4"	6 ¹ /4"	171.4	158.8	
12	7 ³/8"	6 ⁷ /8 ¹¹	187.3	174.6	

Dimensions - mm/in. S-8000 Single-Pole Bolt-In Mounting Series



Component		Material		
	Clip	Spring-Bronze, Bright Tin-Plate		
	Body	Thermoplastic		



Page 1 of 2

Data Sheet 2101



RoHS 2002/95/EC

Packaging Code			
Catalog Number Prefix	Description		
Blank	Varies with number of poles. Contact customer service.		
BK/	Varies with number of poles. Contact customer service.		

Ordering

Ordering Specify packaging, product, and 	1. Packaging Code: 2. Series Number:	BK/ S-8		
option code	3. Type Terminal:	0 = Solder 1 = ³ / ₁₆ " quick connect		
Bolt-in Mounting Example:		$2 = \frac{1}{4}$ quick connect		
BK/S-8102-6-R	4. Terminal Angle:	3 = Screw 01 = Straight (0°)		
<u>BK/ S-8 1 02 6</u> - <u>R</u> ↓ ↓ ↓ ↓ ↓ ↓	Ū	$02 = 40^\circ$ Angle		
	5. Number of Poles:	03 = Side* (1 - 12)		
1 2 3 4 5 7		$\mathbf{\hat{1}X} = \mathbf{One}$ pole, No Mounting Stud		
Snap-in Mounting Example:	6. Mounting Style:	SNP = Snap-in Mounting*		

Snap-in Mounting Example:

BK/S-8001-1-SNP-R

BK/	<u>S-8</u>	<u>0</u>	<u>01</u>	- 1	- <u>SNP</u>	-	R
	\checkmark						$\overline{\mathbf{V}}$
1	2	3	4	5	6		7

*Available only in single pole

-R

7. RoHS Compliant Version

This bulletin is intended to present product design solutions and technical information that will help the end user with design applications. Cooper Bussmann reserves the right, without notice, to change design or construction of any products and to discontinue or limit distribution of any products. Cooper Bussmann also reserves the right to change or update, without notice, any technical information contained in this bulletin. Once a product has been selected, it should be tested by the user in all possible applications.

Life Support Policy: Cooper Bussmann does not authorize the use of any of its products for use in life support devices or systems without the express written approval of an officer of the Company. Life support systems are devices which support or sustain life, and whose failure to perform, when properly used in accordance with instructions for use provided in the labeling, can be reasonably expected to result in significant injury to the user.

© 2007 Cooper Bussmann St. Louis, MO 63178 www.cooperbussmann.com

