

PRODUCT SPECIFICATION

197 (Typ)

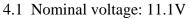
1. SCOPE

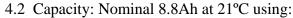
This specification describes the electrical, mechanical and environmental parameters for this battery pack consisting of a Lithium Ion cell 11.1V/8.8 Ah, with protection safety circuit and gas gauge.

2. Dimensions:

- Thickness =0.84"
- Width =4.219"
- Length = 6.59"
- **3. Weight**: 1.430 lb

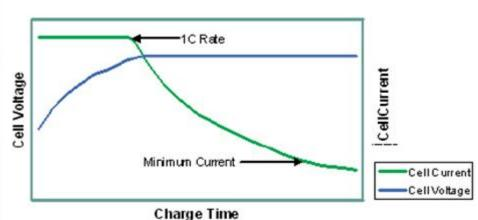
4. Cell specification: Li- Ion Battery 3S4P





- Charge profile of 12.6V
- Recommended charge current of 5000mA
- Charging time of 3 hrs or a taper current of 440mA (C/20),
- Discharge profile with a maximum current of 1760 mA (C/5) to 2.5V
- 4.3 Charging the battery:

Lithium Ion Charging Characteristics



4.3.1 Charging Condition:

- CV of 12.6V max
- CC of 3000mA max.

REVISION 00	ECR/ECN INFORMATION EC No: DATE:	TITLE:	11.1V 8800mAh Li-Ion b	oattery	SHEET No. 1 of 3
DOCUMENT NUMBER: 990314D		CREATE	D/REVISED BY: AIE	CHECKED BY MJS	APPROVED BY MJS



PRODUCT SPECIFICATION

4.3.2 To charge lithium-ion battery packs please follow the charging instruction stated below:

Charging instructions

- Charge Voltage: Limit the maximum charge voltage to 4.2V times the number of cells connected in series. This charging voltage is noted on the product specification sheet.
- Charge current: Packs should be charged at C rate for lithium-ion cells. C is the nominal capacity of the pack. (Example: for a 2400 mAh cell, charge at 2.4A).
- Pre-charge: If the cells are deeply depleted (less than 2.9V per cell), packs should be charged at 10% of their capacity (Example: for a 2400 mAh cell, charge at 240 mA) until reaching 3.0V per cell when charging can be continued as stated above.
- Charge temperature: Do not charge lithium ion cells at less than 0°C or more than 45°C.
- Reverse polarity: When connecting the cells to a charger, verify proper polarity.
- Charge method: Lithium ion cells should be charged using a constant current/constant voltage (CC/CV) method. Apply the charge current as stipulated above in step 2 until the pack reaches the voltage measured in step 1. Then, hold the voltage constant until the current tapers down to about 5% of nominal capacity (Example: for a 2400 mAh cell, charge until current is 120 mA).

4.4 Discharge condition:

- Cutoff voltage of 9.0V
- Maximum discharge current of 4000mA.
- 4.5 Cycle life: 84% of initial minimum capacity after 300 cycles at 0.2C, 21°C

4.6 Temperature:

- Charge 0~45°C
- Discharge -20~60°C
- Storage -20~20°C
- 4.7 Products shipped have 40% state of charge typical

REVISION 00	ECR/ECN INFORMATION EC No: DATE:	TITLE:	11.1V 8800mAh Li-Ion b	oattery	SHEET No. 2 of 3
DOCUMENT NUMBER: 990314D		CREATED/REVISED BY: AIE		CHECKED BY MJS	APPROVED BY MJS



PRODUCT SPECIFICATION

5. Protection Safety Circuit

- Main IC controller is Texas Instruments BQ20z80 with BQ29312 Analog front end
- Overcharge cutoff voltage: 4.35v +/-50mv
- Overdischarge cutoff voltage: 2.60v +/- 50mv
- Overcurrent detection will not occur below 4A and will occur above 8A
- Thermistor 10k,5%
- Gold-Plated Contacts

6. Additional component

- Polyester Label
- Polycarbonate ABS Plastic Tray
- Polycarbonate ABS Plastic Cover
- Nomex, Kapton Tape, PVC Heat Shrink, or similar insulators

7. Storage temperature and Humidity range

- -20-20°C,45-85%RH (within 1year)
- -20~45°C,45-85%RH (within 3 month)
- -20~60°C,45-85%RH (within 1 month)

8. Storage cautions

- Do not store packs in places of high temperature or under direct sunlight
- For long term storage, store packs in 30% charge state.
- Do not store packs in place which may expose them to rain, water or high humidity.

REVISION 00	ECR/ECN INFORMATION EC No: DATE:	TITLE:	11.1V 8800mAh Li-Ion k	oattery	SHEET No. 3 of 3
DOCUMENT NUMBER: 990314D		CREATE	D/REVISED BY: AIE	CHECKED BY MJS	APPROVED BY MJS