

S Type FCR Series

Type FCR Series



Precious metal terminations are screen printed onto a ceramic base and fired. The resistive element is screen printed and fired and the passivation layer added. Each resistor is trimmed to tolerance by sand blasting. The prescribed tile is broken into strips, the end plating is fired on and the strips broken into individual components. Final termination is made by electroplating.

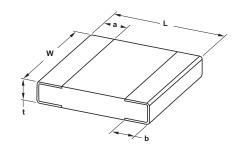
Key Features

- Chip resistors with known fusible characteristics.
 These resistors will not produce flames or smoke during fusing.
- Suitable for battery operated circuits.
- Case sizes 0805, 1206 and 2010.
- FCR chip resistors are suitable for most applications, including high frequency operation.

Characteristics -Electrical

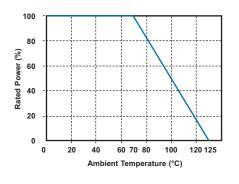
	Rated Wattage		Resistance Range		Fusing Characteristic		
	(70°C) (W)	Tolerance (%)	E-24 Series Standard (Ω)	TCR (ppm/°C)	Resistance (Ω)	Fusing Power (W)	Fusing Time (sec.)
0603	0.063	J ±5	5.6 ~ 33	±500	10 ~ 100	2.00	
0805	0.100	J ±5	10 ~ 82	±500	10 ~ 100	2.50	
1206	0.125	J ±5	10 ~ 82	±500	10 ~ 100	2.50	1 <t≤60< td=""></t≤60<>
1210	±500	J ±5	0.250	10 ~ 300	10 ~ 27 30 ~ 300	3.75 3.00	
2010	0.500	J ±5	10 ~ 100	±500	10 ~ 100	4.50	

Dimensions




Style	L	W	t	а	b
0805	2.0 ±0.1	1.25 ±0.1	0.6 ±0.1	0.4 ±0.2	0.4 ±0.2
1206	3.2 ±0.2	1.6 ±0.2	0.6 ±0.1	0.5 ±0.3	0.5 ±0.25
2010	5.0 ±0.2	2.5 ±0.2	0.6 ±0.1	0.5 ±0.3	0.4 ±0.2/-0.1

Power Derating Curve



Fusing Characteristics



Dimensions are shown for reference purposes only.

Dimensions are in millimetres unless otherwise specified. Specifications subject to change.



Type FCR Series

Mounting

The resistors are suitable for processing on automatic insertion equipment.

Marking

E24 series resistors are marked with a three digit code.

Packaging

All chip resistors are supplied on reels of 2000 or 5000 pieces.

Performance Characteristics

The evaluation of the performance characteristics is carried out with reference to IEC Specifications QC 400 000 and QC 400 600.

TEST REF	Tests	Test Requirements	
4.24	Damp heat, steady state	±5%	
4.25.1 Endurance at 70°C		0805 ±10% 1206, 2010 ±5%	
4.13	Short Term Overload	±5%	
4.19	Rapid change of temperature	±5%	
4.18	Resistance to soldering heat	±3%	

Storage

Unopened reels should be stored within a temperature range of +5°C to +25°C, separated from any dust, chemicals and solvent based materials. Non-adherence to this procedure could affect the solderability of this product.

How to Order



Dimensions are in millimetres unless otherwise specified. 100R

NF