Silicon P-Channel MOS FET

HITACHI

November 1996

Application

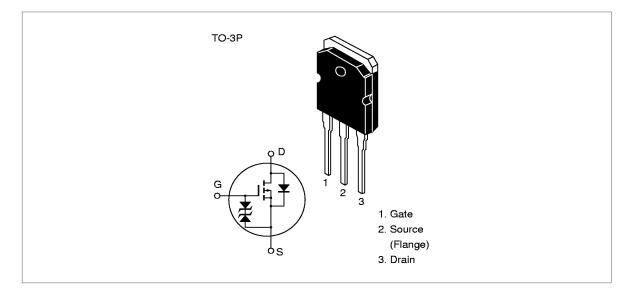
Low frequency power amplifier

Complementary pair with 2SK1056, 2SK1057 and 2SK1058

Features

- Good frequency characteristic
- High speed switching
- Wide area of safe operation
- Enhancement-mode
- Good complementary characteristics
- Equipped with gate protection diodes
- Suitable for audio power amplifier

Outline



Absolute Maximum Ratings (Ta = 25°C)

Item		Symbol	Ratings	Unit
Drain to source voltage	2SJ160	V _{DSX}	-120	V
	2SJ161		-140	
	2SJ162		-160	
Gate to source voltage		V _{GSS}	±15	V
Drain current		I _D	-7	А
Body to drain diode reverse drain current		I _{DR}	-7	А
Channel dissipation		Pch*1	100	W
Channel temperature		Tch	150	°C
Storage temperature		Tstg	–55 to +150	°C

Note 1. Value at $T_c = 25^{\circ}C$

2

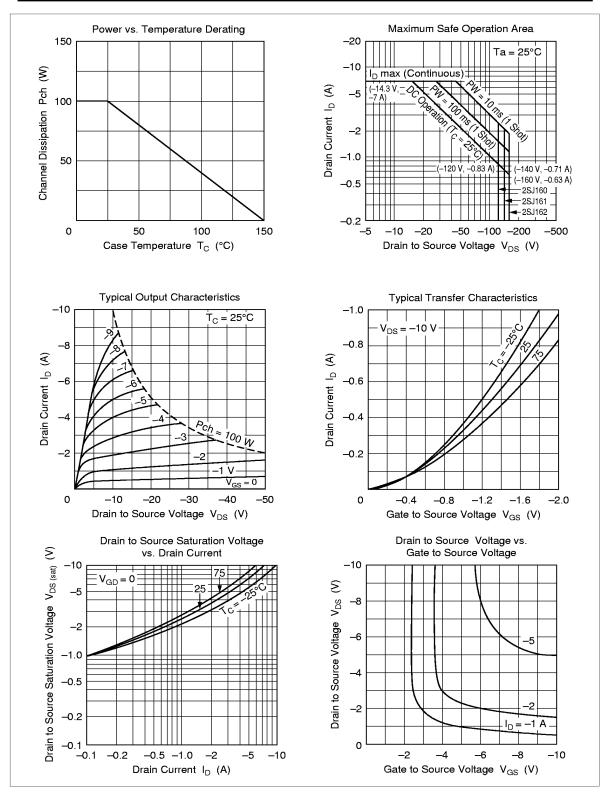
HITACHI

Item		Symbol	Min	Тур	Max	Unit	Test conditions
Drain to source	2SJ160	$V_{(BR)DSX}$	-120	_	_	V	$I_{\rm D}$ = -10 mA , $V_{\rm GS}$ = 10 V
breakdown voltage	2SJ161		-140			V	
	2SJ162		-160			V	
Gate to source breakdown voltage		$V_{(BR)GSS}$	±15	_		V	$I_{g} = \pm 100 \ \mu A, \ V_{DS} = 0$
Gate to source cutof	f voltage	V _{GS(off)}	-1.5		-1.45	V	$I_{\rm D} = -100 \text{ mA}, V_{\rm DS} = -10 \text{ V}$
Drain to source satu voltage	ration	$V_{\text{DS(sat)}}$	—	—	-12	V	$I_{\rm D} = -7$ A, $V_{\rm GD} = 0^{*1}$
Forward transfer ad	mittance	y _{fs}	0.7	1.0	1.4	S	$I_{\rm D} = -3$ A, $V_{\rm DS} = -10$ V ^{*1}
Input capacitance		Ciss	_	900		pF	$V_{GS} = 5 V, V_{DS} = -10V,$
Output capacitance		Coss	_	400		рF	f = 1 MHz
Reverse transfer ca	pacitance	Crss	_	40		pF	
Turn-on time		t _{on}	_	230		ns	$V_{DD} = -20 V, I_{D} = -4 A$
Turn-off time		t _{off}	_	110		ns	
Nate 1 Dulas ter	- 4						

Electrical Characteristics (Ta = 25°C)

Note 1. Pulse test

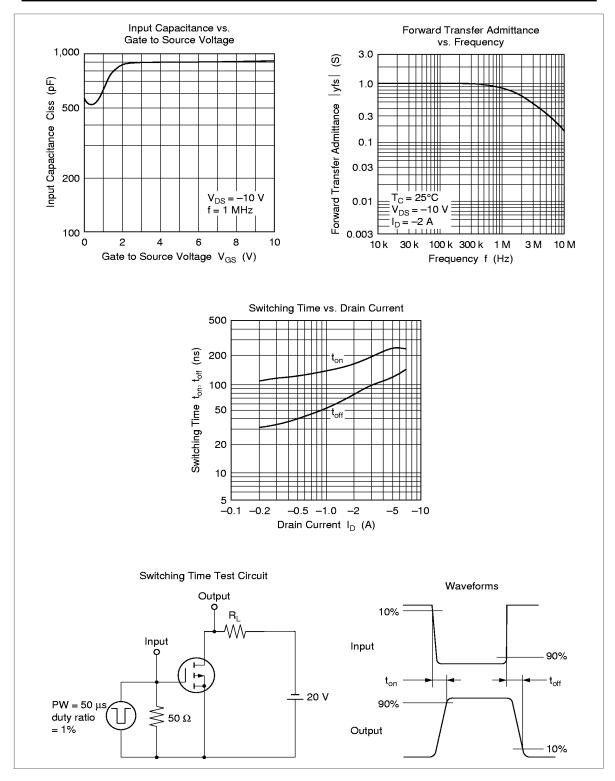
HITACHI



4

HITACHI

Printed from www.freetradezone.com, a service of Partminer, Inc. This Material Copyrighted By Its Respective Manufacturer Downloaded from <u>Elcodis.com</u> electronic components distributor



HITACHI