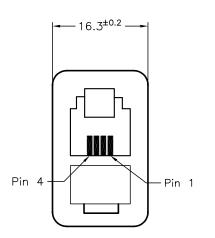
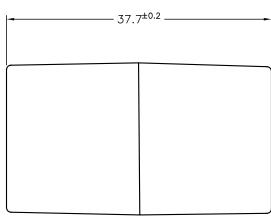


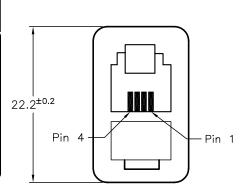
ALL RIGHTS RESERVED. NO PORTION OF THIS PUBLICATION, WHETHER IN WHOLE OR IN PART CAN BE REPRODUCED WITHOUT THE EXPRESS WRITTEN CONSENT OF SPC TECHNOLOGY.

SPC-F005.DWG

REVISIONS			DOC. NO. SPC-F005 * Effective: 7/8/02 * DCP No: 1398					
DCP #	REV	DESCRIPTION	DRAWN	DATE	CHECKD	DATE	APPRVD	DATE
830	Α	RELEASED	JWM	8/28/02	но	8/29/02	DJC	8/29/02







PINOUT

Female Female 1.....4 2.....3 3.....2 4.....1

Materials

Case: Plastic - Ivory Pins: Copper - Gold Plated

DISCLAIMER:
ALL STATEMENTS AND TECHNICAL INFORMATION CONTAINED
HEREIN ARE BASED UPON INFORMATION AND/OR TESTS WE
BELIEVE TO BE ACCURATE AND RELABLE. SINCE
CONDITIONS OF USE ARE BEYOND OUR CONTROL, THE
USER SHALL DETERMINE THE SUITABILITY OF THE PRODUCT
FOR THE INTENDED USE AND ASSUME ALL RISK AND
LIABILITY WHATSOEVER IN CONNECTION THEREWITH.

UNLESS OTHERWISE SPECIFIED, DIMENSIONS ARE FOR REFERENCE PURPOSES ONLY.

TOLERANCES:

DRAWN BY:	DATE:		
Jeff McVicker	8/28/02		
CHECKED BY:	DATE:		
Hisham Odish	8/29/02		
APPROVED BY:	DATE:		
Daniel Carey	8/29/02		

2	DRAWING TITLE: Four—Conductor Cord Coupler — Cross Wired									
	SIZE	DWG. NO.		ELEC	TRONIC FIL	E	REV			
2	Α	8588-0215			52N9505.dwg					
2	SCAL	E: NTS	U.O.M.: Millimeters		SHEET:	1 OF	- 1			