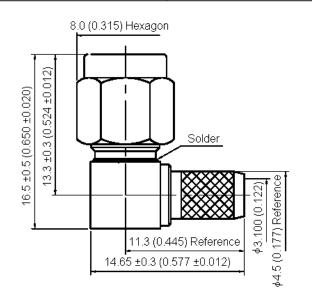


PART NO.

19-02F-4-TGG

	REVISIONS							
ECN	# REV	DESCRIPTION	DRAWN	DATE	CHECKD	DATE	APPRVD	DATE
-	А	RELEASED	Nirosha	04/9/07	Suresh	04/9/07	G. C	19/9/07

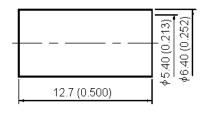


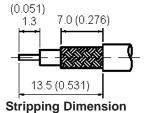
Specifications:

Bodies : Brass per JIS-C3604. Centre Contact : Brass per JIS-C3604.

Insulation : PTFE per ASTM D1457 and ASTM D1710.

Connector interface per MIL-STD-348A. Part to be clean and free of burrs.





Dimensions : Millimetres (Inches)

the data sheet and is contentions the information placeting one wetter a fairth contention from the proposes in connection with the products to which It relates. No licence of any infollectual property rights is granted. The Information is subject to change with unfolice and replaces all data sheets previously supplied. The Information supplied is seleved to be accurate but the Group assumes no responsibility for its accuracy or completeness, any error in or omission from it for far any use made of it. Users of this data sheet should check for themselves the Information and the suitability of the production of the pr

TOLERANCES:

UNLESS OTHERWISE
SPECIFIED,
DIMENSIONS ARE
FOR REFERENCE
PURPOSES ONLY.

DRAWN BY:	DATE:
Nirosha	04/09/07
CHECKED BY:	DATE:
Suresh	04/09/07
APPROVED BY:	DATE:
G.Cook	19/09/07

:	DRAV	VING TITLE:	19-02F-	-4-TG				
:	size A	DWG NO.	V10000487	ELECTRONIC FILE 1169627_DWG				REV A
:	SCALE: NTS		U.O.M.: mm (Inches)		SHEET:	1	OF	2



PART NO.

19-02F-4-TGG

	REVISIONS								
E	CN#	REV	DESCRIPTION	DRAWN	DATE	CHECKD	DATE	APPRVD	DATE
	-	Α	RELEASED	Nirosha	04/9/07	Suresh	04/9/07	G. C	19/9/07
Г									

Specification Table

Number	Description	Material	Finish	Part Number			
1	Сар		Cold 2u" Minimum				
2	Body I	Gold 3μ" Minimum					
3	Centre Contact	Diass	Gold 50μ" Minimum				
4	Body II		Gold 3μ" Minimum				
5	Insulation I	PTFE	None	19-02F-4-TGG			
6	Washer	Stainless Steel	None				
7	Gasket	Silicone	Red				
8	Shell	Brass	Gold 3μ" Minimum				
9	Crimp Ferrule	Diass	Gold				

http://www.farnell.com

http://www.newark.com

http://www.cpc.co.uk

(the "Group") or are licensed to it. No licence is grained for the use of I other than Information purposes in connection with the products to which it relates. No licence of any intellectual property rights is grained. The Information is subject to change with our notice and replaces all data sheets previously supplied. The Information supplied it believed to be accurate but the Group assumes no responsibility for its accuracy or completeness, any error in or omission from it not for any use made of it. Users of this data sheet should check for themselves the information and the suitability of the products for their purpose and not make any assumptions based on information included or omitted. Liability for loss or diamage resulting from any relation on the Information or the Information or the prossibility of such hose or diamage resulting from any relation or the Information of the possibility of such hose or diamage arising is excluded. This will not operate to limit or restrict the Group's lability for death or personal injury resulting from its negligence.

TOLERANCES:
UNLESS OTHERWISE SPECIFIED, DIMENSIONS ARE FOR REFERENCE PURPOSES ONLY.
DIMENSIONS ARE
FOR REFERENCE
PURPOSES ONLY.

DRAWN BY:	DATE:
Nirosha	04/09/07
CHECKED BY:	DATE:
Suresh	04/09/07
APPROVED BY:	DATE:
G.Cook	19/09/07

DRAWING TITLE: 19-02F-4-TGG							
size A	DWG NO.	M10000487	ELECTRONIC FILE 1169627_DWG				REV A
SCALE: NTS U.O.M.: mm (Inches)			SHEET:	2	OF	2	
SCAL	E: NTS	U.O.M.: mm (Inches)	110			OF	=