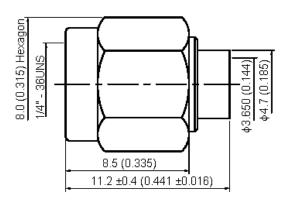
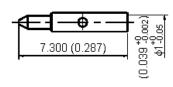


PART NO.

19-55W-3-TGG

		REVISIONS						
ECN#	CN # REV DESCRIPTION		DRAWN	DATE	CHECKD	DATE	APPRVD	DATE
-	Α	RELEASED		04/9/07	Suresh	04/9/07	G. C	19/9/07



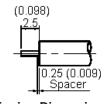


Specifications:

Bodies : Brass per JIS-C3604. Centre Contact : Brass per JIS-C3604.

Insulation : PTFE per ASTM D1457 and ASTM D1710.

Connector interface per MIL-STD-348A. Part to be clean and free of burrs.



Stripping Dimension

Dimensions : Millimetres (Inches)

This data sheet and its contents (the "Information") belong to the Premier Famell Group (the "Croup") or are licensed to it. No licence is granted for the use of it other than for information purposes in connection with the products to which it relates. No licence of any intellectual property rights is granted. The information is subject to change withour notice and replaces all data sheets previously supplied. The information supplied is believed to be accurate but the Going assumes no responsibility for its accuracy or shelved to be accurate but the Going assumes no responsibility for its accuracy or data sheet should check for themselves the Information and the suitability of the products for their purpose and not make any assumptions based on information included or ormitted. Liability for loss or damage resulting from any reliance on the Information or use of it (including liability resulting from me) gience or where the Group was aware of the possibility of such loss or damage arising is excluded. This will not operate to limit or restrict the Gorph; liability for delatin or personal injury resulting from its negligence.

TOLERANCES:

UNLESS OTHERWISE SPECIFIED,
DIMENSIONS ARE FOR REFERENCE PURPOSES ONLY.

DRAWN BY:	DATE:
Santosh	04/09/07
CHECKED BY:	DATE:
Suresh	04/09/07
APPROVED BY:	DATE:
G.Cook	19/09/07

:	DRAWING TITLE: 19-55W-3-TGG								
:	SIZE DWG NO. M10000480				ELECTRONIC FILE REV 1169619_DWG A				
:	SCALE: NTS		U.O.M.: mm (Inches)		SHEET:	1	OF	2	



PART NO.

19-55W-3-TGG

			REVISIONS						
ECI	N # REV DESCRIPTION		DRAWN	DATE	CHECKD	DATE	APPRVD	DATE	
-		A RELEASED		Santosh	04/9/07	Suresh	04/9/07	G. C	19/9/07

Specification Table

Number	Description	Material	Finish	Part Number	
1	Shell	Brass Gold 3µ" Minimum			
2	Insulation	PTFE	None		
3	Gasket	Silicone	Red	19-55W-3-TGG	
4	Washer	Stainless Steel	None	19-5577-5-100	
5	Body	Brass	Gold 3μ" Minimum	1	
6	Centre Contact	DidSS	Gold 50μ" Minimum		

http://www.farnell.com

http://www.newark.com

http://www.cpc.co.uk

The date sheet and its contents (the "information") belong to the Premier Farnell Group the "County" or and leaned to it. No license is gratted for the use of it when their formation proposes in connection with the products to which it relates. No license farmy intellectual property rights is granted. The Information is subject to change with unclear and replaces all data sheets previously supplied. The Information supplied is elieved to be accurate but the Group issums no responsibility for its accuracy or all sheets are supplied to the product of the products for their purpose and not make any assumptions based on information included or ask sheet should close or damage resulting from any colleance on the Information or se of it fortularly labelity resulting from its present products for the product of the products of their purpose and not make any assumptions based on information included or see of it gratually all the products of the product of the products of the product

	TOLERANCES.
	UNLESS OTHERWISE SPECIFIED, DIMENSIONS ARE FOR REFERENCE PURPOSES ONLY.
ı	

DRAWN BY:	DATE:
Santosh	04/09/07
CHECKED BY:	DATE:
Suresh	04/09/07
APPROVED BY:	DATE:
G.Cook	19/09/07

DRAWING TITLE:			19-55W-3-TGG					
SIZE DWG NO.			V110000480	ELECTRONIC FILE 1169619_DWG				REV A
SCALE: NTS			U.O.M.: mm (Inches)	SHEET: 2			OF	2