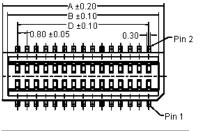
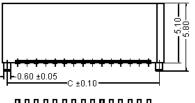



PART NO.

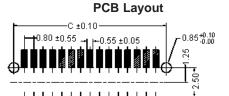
2011 - Series

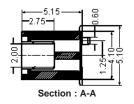
REVISIONS								
ECN#	REV	DESCRIPTION	DRAWN	DATE	CHECKD	DATE	APPRVD	DATE
-	Α	RELEASED	Veena	17/11/08	Suresh	17/11/08	Farnell	01/12/08

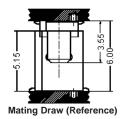












## **Specifications:**

Withstanding voltage : 500V rms for one minute.

Operating temperature range : -40°C to +105°C.

Materials:

Insulator : High temperature plastic (nylon 46).

Colour : White.

Contact : Phosphor bronze.

Plated : Gold.

## **Mating Height Dimension**

P/N (Plug)	Plug Height Dimension	Mating Height Dimension			
2011 - XXG - 515	3.55	6.00			

Dimensions : Millimetres

RoH\$

Compliant

Dimensions : Millimetres

the "Group") or are licensed to it. No licence is granted for the use of it other than for information purposes in connection with the products to which it relates. No licence of any intellectual property rights is granted. The Information is subject to change with un notice and replaces all data sheets previously supplied. The Information supplied believed to be accurate but the Group assumes no responsibility for its accuracy or completeness, any error in or omission from it not for any use made of it. Users of this blass sheet should check for themselves the information and the suitability of the prodcise for their purpose and not make any assumptions based on information included can be seen to the second of the second of the second in the second in second in florularing liability resulting from neighbories or where the Group was awere of the possibility of such loss or draining arising) is excluded. This will not operate to limit or restrict the Group's liability for death or personal injury resulting from its neighbories. TOLERANCES:

UNLESS OTHERWISE
SPECIFIED,
DIMENSIONS ARE
FOR REFERENCE
PURPOSES ONLY.

DRAWN BY:	DATE:	DRAW	ING TITLE:							
Veena	17/11/08		0.8mm Header - 5.15mm Profile Height							
CHECKED BY:	DATE:	SIZE	DWG NO.			FLEC	TRONIC FII	F	Т	REV
Suresh	17/11/08	1 1 1 110001700					1661191-TDS DWG			Α
APPROVED BY:	DATE:	SCALE: NTS		U.O.M.: mm				_		
Farnell	01/12/08						SHEET:	1	OF	2



PART NO.

2011 - Series

I	REVISIONS								
	ECN#	REV	DESCRIPTION	DRAWN	DATE	CHECKD	DATE	APPRVD	DATE
	-	Α	RELEASED	Veena	17/11/08	Suresh	17/11/08	Farnell	01/12/08
Γ									

## **Dimensions**

Number of Positions	Α	В	С	D	Part Number		
40	17.80	16.90	17.00	15.20	2011-40G-515		
60	25.80	24.90	25.00	23.20	2011-60G-515		
80	33.80	32.90	33.00	31.20	2011-80G-515		
100	41.80	40.90	41.00	39.20	2011-100G-515		

Dimensions : Millimetres

## Part Number Explanation:



**Height**: 515 = 5.15mm.

http://www.farnell.com

http://www.newark.com

http://www.cpc.co.uk

This data sheet and its contents (the "Information") belong to the Permier Farnell Group (the "Croup") or are licensed to it. No licence is granted for the use of it other than for information purposes in connection with the products to which it relates. No licence of any intellectual property rights is granted. The Information is subject to histories believed to be accurate but the Ecropus assumes no responsibility for its accuracy or subleved to be accurate but the Ecropus assumes no responsibility for its accuracy or subleved to be accurate but the Ecropus assumes no responsibility for its accuracy or data sheet should check for themselves the Information and the substitution of the cuts for their purpose and not make any assumptions based on information included or omitted. Liability for loss or damage resulting from any relance on the Information use of it (including liability resulting from neglipence or where the Group was aware of the possibility of such loss or damage arising) is excluded. This will not operate to limit or restrict the Group's liability resulting from the pressoral largin years light provised for restrict the Group's liability resulting from the pressoral largin years light provised for restrict the Group's liability resulting from the pressoral largin years light provised for restrict the Group's liability resulting from the pressoral largin years light provised for the provised the provised provised the proposal largin years and provised the Group's larging the pressoral largin years and provised the group of the provised largin years are the provised the group of the provised largin years and provised the group of the provised largin of the pressoral largin years and provised the Group of the group of the provised largin of the group of the provised largin of the provised largin of the provised largin of the group of the provised largin of the provised largin of the group of the provised largin of the group of the provised largin of the group of the provised lar

TOLERANCES:

UNLESS OTHERWISE SPECIFIED,
DIMENSIONS ARE FOR REFERENCE PURPOSES ONLY.

 DRAWN BY:
 DATE:

 Veena
 17/11/08

 CHECKED BY:
 DATE:

 Suresh
 17/11/08

 APPROVED BY:
 DATE:

 Farnell
 01/12/08

0.8mm Header 
SIZE DWG NO. M10001798

SCALE: NTS U.O.M.: mm

DRAWING TITLE:

0.8mm Header - 5.15mm Profile Height

M10001798 ELECTRONIC FILE 1661191-TDS\_DWG

SHEET: 2 OF 2

REV

Α