CRYSTAL OSCILLATOR 32.768 kHz

SG-3030LC/JF/JC

SG-3040LC/JC SG-3032JC

- •Built-in 32.768 kHz crystal unit allows adjustment-free efficient operation..
 •Use of C-MOS IC enables reduction of current consumption.
 •VIO controls swing amplitude (SG-3030 / SG-3040).

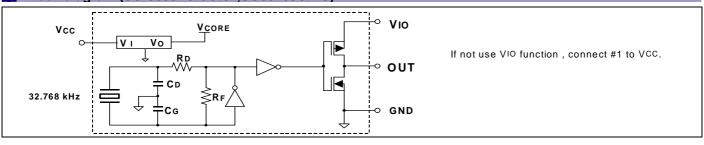


Specifications (characteristics)

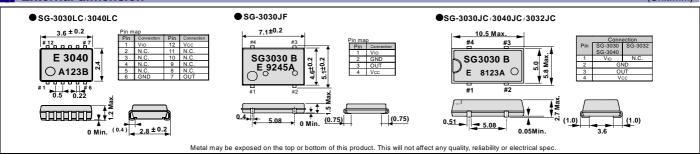
ltem		Symbol	Specifications			Remarks
			SG-3030LC/JF/JC	SG-3040LC/JC	SG-3032JC	Remarks
Output frequency range		fo	32.768 kHz			
Supply voltage		Vcc	1.5 V to 5.5 V	0.9 V to 3.6 V	1.8 V to 3.6 V	
Interface power supply voltage		Vio	1.5 V to 5.5 V	0.9 V to 3.6 V	_	
Temperature	Storage temperature	T_stg	-55 °C to +125 °C		Store as bare product after unpacking	
range	Operating temperature	T_use	-40 °C to	+85 °C	-20 °C to +70 °C	
Frequency tolerance		F_tol(osc)	5 ±23 × 10 ⁻⁶			+25 °C,Vcc=3.3 V (SG-3040: Vcc=1.2 V)
Frequency temperature coefficient		Fo-Tc	$+10 \times 10^{-6} / -120 \times 10^{-6}$			-20 °C to +70 °C (+25 °C is reference)
Frequency / voltage coefficient		Fo-Vcc	$\pm 2 \times 10^{-6}$ / V Max.	$\pm 5 \times 10^{-6} / V \text{ Max.}$	$\pm 2 \times 10^{-6} / V Max.$	+25 °C
Current consumption		Icc	2 μA Max.	3.1 μA Max.	5 μA Max	3.3 V, No load condition
Symmetry		SYM	45 % to 55 % 40 % to 60 %		1/2 Vcc(Vio)level (SG-3040: Vio=1.2 V to 3.6 V)	
High output voltage		Voн	Vio-0.4 V Min. Vcc-0.4 V Min.		IOH=-0.4 mA (SG-3040: VIO=1.2 V to 3.6 V)	
Low output voltage		Vol	0.4 V Max.			IoL= 0.4 mA (SG-3040: Vio=1.2 V to 3.6 V)
Output load condition (CMOS)		L_CMOS	15 pF Max.			CMOS load
Output rise and fall time		tr / tf	200 ns Max.	100 p	Max	CMOS load:20 % Vcc(Vio) to 80 % Vcc(Vio)level
			200 HS IVIAX.	100 ns Max.		(SG-3040: Vio=1.2 V to 3.6 V)
Oscillation start up time		tosc	1 s Max.	3 s Max.		Time at minimum Supply voltage to be 0 s
					viax.	+25 °C (SG-3030: Vcc= 2.0 V to 5.5 V)
Frequency aging		F_aging	$\pm 5 \times 10^{-6}$ / year Max.			+25 °C, Vcc= 3.3 V, First year

Unless otherwise stated, characteristics (specifications) shown in the above table are based on the rated operating temperature and voltage condition.

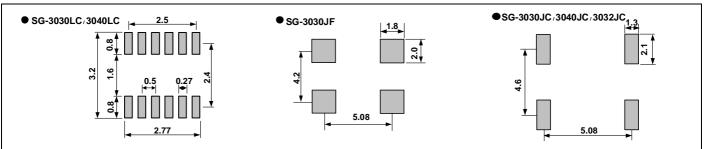
Block diagram (SG-3030LC/JC/JF,SG3040JC/LC)



External dimension (Unit:mm)



Footprint (Recommended) (Unit:mm)



"3D STRATEGY" EPSON TOYOCOM

In order to meet customer needs in a rapidly advancing digital, broadband and ubiquitous society, we are committed to offering products that are one step ahead of the market and a rank above the rest in quality. To achieve our goals, we follow a "3D (three device) strategy" designed to drive both horizontal and vertical growth. We will to grow our three device categories of "Timing Devices", "Sensing Devices" and "Optical Devices", and expand vertical growth through a combination of products from these categories.

Quartz devices have become crucial in the network environment where products are increasingly intended for broadband, ubiquitous applications and where various types of terminals can transfer information almost immediately via LAN and WAN on a global scale. Epson Toyocom Corporation addresses every single aspect within a network environment. The new corporation offers "Digital Convergence" solutions to problems arising with products for consumer use, such as, core network systems and automotive systems.

PROMOTION OF ENVIRONMENTAL MANAGEMENT SYSTEM CONFORMING TO INTERNATIONAL STANDARDS

At Epson Toyocom, all environmental initiatives operate under the Plan-Do-Check-Action(PDCA) cycle designed to achieve continuous improvements. The environmental management system (EMS) operates under the ISO 14001 environmental management standard.

All of our major manufacturing and non-manufacturing sites, in Japan and overseas, completed the acquisition of ISO 14001 certification. In the future, new group companies will be expected to acquire the certification around the third year of operations.

ISO 14000 is an international standard for environmental management that was established by the International Standards Organization in 1996 against the background of growing concern regarding global warming, destruction of the ozone layer, and global deforestation.

WORKING FOR HIGH QUALITY

Epson Toyocom quickly began working to acquire company-wide ISO 9000 series certification, and has acquired ISO 9001 or ISO 9002 certification for all targeted products manufactured in Japanese and overseas plants.

Epson Toyocom has acquired QS-9000 certification, which is of a higher level. Also, TS 16949 certification, which is also of a higher level, has been acquired.

QS-9000 is an enhanced standard for quality assurance systems formulated by leading U.S.automobile manufacturers based on the international ISO 9000 series.

ISO/TS 16949 is a global standard based on QS-9000, a severe standard corresponding to the requirements from the automobile industry.

Notice

- •This material is subject to change without notice.
- •Any part of this material may not be reproduced or duplicated in any form or any means without the written permission of Epson Toyocom.
- •The information, applied circuitry, programming, usage, etc., written in this material is intended for reference only. Epson Toyocom does not assume any liability for the occurrence of infringing on any patent or copyright of a third party. This material does not authorize the licensing on for any patent or intellectual copyrights.
- •Any product described in this material may contain technology or the subject relating to strategic products under the control of the Foreign Exchange and Foreign Trade Law of Japan and may require an export license from the Ministry of International Trade and Industry or other approval from another government agency.
- You are requested not to use the products (and any technical information furnished, if any) for the development and/or manufacture of weapon of
 mass destruction or for other military purposes. You are also requested that you would not make the products available to any third party who may
 use the products for such prohibited purposes.
- •These products are intended for general use in electronic equipment. When using them in specific applications that require extremely high reliability, such as the applications stated below, you must obtain permission from Epson Toyocom in advance.
- / Space equipment (artificial satellites, rockets, etc.) / Transportation vehicles and related (automobiles, aircraft, trains, vessels, etc.)
- / Medical instruments to sustain life / Submarine transmitters / Power stations and related / Fire work equipment and security equipment / traffic control equipment / and others requiring equivalent reliability.
- In this new crystal master for Epson Toyocom, product codes and markings will remain as previously identified prior to the merger.

 Due to the on-going strategy of gradual unification of part numbers, please review product codes and markings, as they will change during the course of the coming months.
 - We apologize for the inconvenience, but we will eventually have a unified part numbering system for Epson Toyocom that will be user friendly.