

**Vishay Semiconductors** 

# High Efficiency Blue LED, $\varnothing$ 5 mm Untinted Non - Diffused Package

#### Description

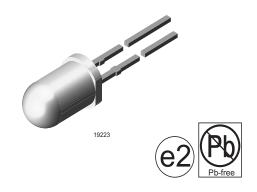
This device has been redesigned in 1998 replacing SiC by GaN technology to meet the increasing demand for high efficiency blue LEDs.

It is housed in a 5 mm waterclear plastic package. All packing units are categorized in luminous intensity groups. That allows users to assemble LEDs with uniform appearance.

#### Features

- GaN on SiC technology
- Standard  $\varnothing$  5 mm T-1  $^{3}/_{4}$  package
- Small mechanical tolerances
- Small viewing angle
- Very high intensity
- Luminous intensity categorized
- ESD class 1
- Lead-free device

#### Parts Table



### Applications

Status lights OFF / ON indicator Background illumination Readout lights Maintenance lights Legend light

Part	Color, Luminous Intensity	Angle of Half Intensity $(\pm \phi)$	Technology
TLHB5800	Blue, $I_V > 130 \text{ mcd}$	4 °	GaN on SiC
TLHB5802	Blue, I <sub>V</sub> = (240 to 640) mcd	4 °	GaN on SiC

#### **Absolute Maximum Ratings**

 $T_{amb} = 25 \text{ °C}$ , unless otherwise specified

TLHB580.

Parameter	Test condition	Symbol	Value	Unit
Reverse voltage		V <sub>R</sub>	5	V
DC Forward current	$T_{amb} \le 65 \ ^{\circ}C$	١ <sub>F</sub>	20	mA
Surge forward current	$t_p \le 10 \ \mu s$	I <sub>FSM</sub>	0.1	A
Power dissipation	$T_{amb} \le 65 \ ^{\circ}C$	Pv	100	mW
Junction temperature		Tj	100	°C
Operating temperature range		T <sub>amb</sub>	- 40 to + 100	°C
Storage temperature range		T <sub>stg</sub>	- 40 to + 100	°C
Soldering temperature	$t \leq 5 \text{ s}, 2 \text{ mm}$ from body	T <sub>sd</sub>	260	°C
Thermal resistance junction/ ambient		R <sub>thJA</sub>	350	K/W

Document Number 83021 Rev. 1.6, 30-Aug-04

# TLHB580.

#### **Vishay Semiconductors**



#### **Optical and Electrical Characteristics**

 $T_{amb} = 25 \ ^{\circ}C$ , unless otherwise specified

#### Blue

#### TLHB580.

Parameter	Test condition	Part	Symbol	Min	Тур.	Max	Unit
Luminous intensity 1)	I <sub>F</sub> = 20 mA	TLHB5800	Ι <sub>V</sub>	130	380		mcd
		TLHB5802	١ <sub>V</sub>	430		1500	mcd
Dominant wavelength	I <sub>F</sub> = 10 mA		λ <sub>d</sub>		466		nm
Peak wavelength	I <sub>F</sub> = 10 mA		λ <sub>p</sub>		428		nm
Angle of half intensity	I <sub>F</sub> = 10 mA		φ		± 4		deg
Forward voltage	I <sub>F</sub> = 20 mA		V <sub>F</sub>		3.9	4.5	V
Reverse voltage	I <sub>R</sub> = 10 μA		V <sub>R</sub>	5			V

 $^{1)}$  in one Packing Unit  $I_{Vmin}/I_{Vmax} \leq 0.5$ 

#### Typical Characteristics (T<sub>amb</sub> = 25 °C unless otherwise specified)

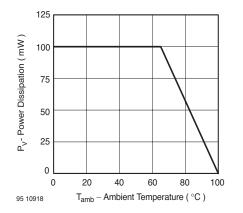


Figure 1. Power Dissipation vs. Ambient Temperature

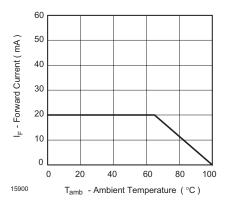


Figure 2. Forward Current vs. Ambient Temperature

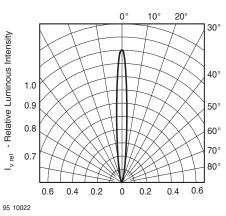


Figure 3. Rel. Luminous Intensity vs. Angular Displacement

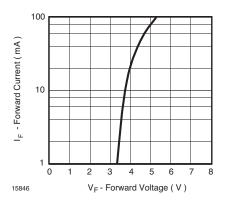


Figure 4. Forward Current vs. Forward Voltage



### **TLHB580.**

#### **Vishay Semiconductors**

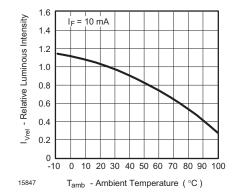


Figure 5. Rel. Luminous Flux vs. Ambient Temperature

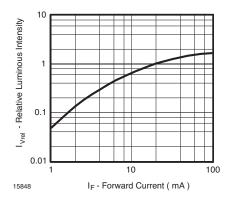


Figure 6. Relative Luminous Flux vs. Forward Current

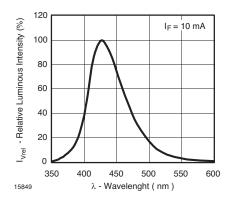


Figure 7. Relative Intensity vs. Wavelength

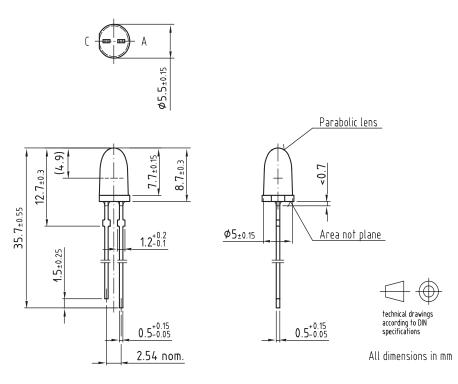
Document Number 83021 Rev. 1.6, 30-Aug-04

## TLHB580.

#### **Vishay Semiconductors**



#### Package Dimensions in mm



Drawing-No.: 6.544-5310.01-4 Issue: 2; 04.07.03

95 11476



#### **Vishay Semiconductors**

#### **Ozone Depleting Substances Policy Statement**

It is the policy of Vishay Semiconductor GmbH to

- 1. Meet all present and future national and international statutory requirements.
- 2. Regularly and continuously improve the performance of our products, processes, distribution and operatingsystems with respect to their impact on the health and safety of our employees and the public, as well as their impact on the environment.

It is particular concern to control or eliminate releases of those substances into the atmosphere which are known as ozone depleting substances (ODSs).

The Montreal Protocol (1987) and its London Amendments (1990) intend to severely restrict the use of ODSs and forbid their use within the next ten years. Various national and international initiatives are pressing for an earlier ban on these substances.

Vishay Semiconductor GmbH has been able to use its policy of continuous improvements to eliminate the use of ODSs listed in the following documents.

- 1. Annex A, B and list of transitional substances of the Montreal Protocol and the London Amendments respectively
- 2. Class I and II ozone depleting substances in the Clean Air Act Amendments of 1990 by the Environmental Protection Agency (EPA) in the USA
- 3. Council Decision 88/540/EEC and 91/690/EEC Annex A, B and C (transitional substances) respectively.

Vishay Semiconductor GmbH can certify that our semiconductors are not manufactured with ozone depleting substances and do not contain such substances.

### We reserve the right to make changes to improve technical design and may do so without further notice.

Parameters can vary in different applications. All operating parameters must be validated for each customer application by the customer. Should the buyer use Vishay Semiconductors products for any unintended or unauthorized application, the buyer shall indemnify Vishay Semiconductors against all claims, costs, damages, and expenses, arising out of, directly or indirectly, any claim of personal damage, injury or death associated with such unintended or unauthorized use.

Vishay Semiconductor GmbH, P.O.B. 3535, D-74025 Heilbronn, Germany Telephone: 49 (0)7131 67 2831, Fax number: 49 (0)7131 67 2423

Document Number 83021 Rev. 1.6, 30-Aug-04



Vishay

### Notice

Specifications of the products displayed herein are subject to change without notice. Vishay Intertechnology, Inc., or anyone on its behalf, assumes no responsibility or liability for any errors or inaccuracies.

Information contained herein is intended to provide a product description only. No license, express or implied, by estoppel or otherwise, to any intellectual property rights is granted by this document. Except as provided in Vishay's terms and conditions of sale for such products, Vishay assumes no liability whatsoever, and disclaims any express or implied warranty, relating to sale and/or use of Vishay products including liability or warranties relating to fitness for a particular purpose, merchantability, or infringement of any patent, copyright, or other intellectual property right.

The products shown herein are not designed for use in medical, life-saving, or life-sustaining applications. Customers using or selling these products for use in such applications do so at their own risk and agree to fully indemnify Vishay for any damages resulting from such improper use or sale.