

T-1 3/4 (5mm) SOLID STATE LAMP

P/N: L-53LID

HIGH EFFICIENCY RED

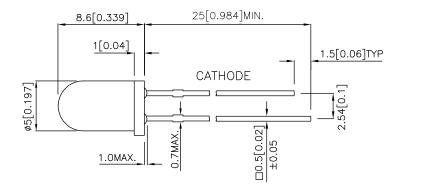
Features

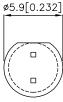
- •LOW POWER CONSUMPTION.
- ●POPULAR T-13/4 DIAMETER PACKAGE.
- •GENERAL PURPOSE LEADS.
- •RELIABLE AND RUGGED.
- •LONG LIFE SOLID STATE RELIABILITY.
- •AVAILABLE ON TAPE AND REEL.
- ●LOW CURRENT IF=2mA OPERATING.
- ●RoHS COMPLIANT.

Description

The High Efficiency Red source color devices are made with Gallium Arsenide Phosphide on Gallium Phosphide Orange Light Emitting Diode.

Package Dimensions





Notes:

- 1. All dimensions are in millimeters (inches).
- 2. Tolerance is $\pm 0.25 (0.01")$ unless otherwise noted.
- 3. Lead spacing is measured where the leads emerge from the package.
- 4. Specifications are subject to change without notice.

SPEC NO: DSAA4230 REV NO: V.8 DATE: APR/14/2006 PAGE: 1 OF 3

APPROVED: J. Lu CHECKED: Allen Liu DRAWN: Y.L.LI

Kingbright

Selection Guide

Part No.	Dice	Lens Type	lv (mcd) [2] @ 2 mA		Viewing Angle [1]
		,	Min.	Тур.	2 0 1/2
L-53LID	HIGH EFFICIENCY RED (GaAsP/GaP)	RED DIFFUSED	0.7	5	60°

- 1. θ 1/2 is the angle from optical centerline where the luminous intensity is 1/2 the optical centerline value.
- 2. Luminous intensity/ luminous Flux: +/-15%.

Electrical / Optical Characteristics at Ta=25°C

Symbol	Parameter	Device	Тур.	Max.	Units	Test Conditions
λpeak	Peak Wavelength	High Efficiency Red	627		nm	IF=20mA
λD [1]	Dominant Wavelength	High Efficiency Red	625		nm	I=20mA
Δλ1/2	Spectral Line Half-width	High Efficiency Red	45		nm	IF=20mA
С	Capacitance	High Efficiency Red	15		pF	VF=0V;f=1MHz
VF [2]	Forward Voltage	High Efficiency Red	2.0	2.5	V	Ir=20mA
IR	Reverse Current	High Efficiency Red		10	uA	VR = 5V

- 1.Wavelength: +/-1nm.
- 2. Forward Voltage: +/-0.1V.

Absolute Maximum Ratings at Ta=25°C

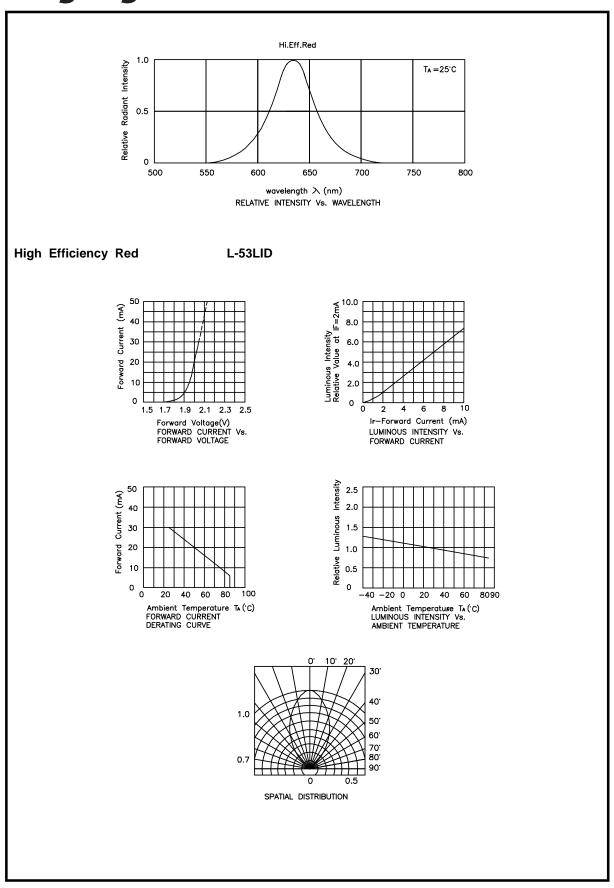
Parameter	High Efficiency Red		
Power dissipation	105		
DC Forward Current	30		
Peak Forward Current [1]	160	mA	
Reverse Voltage	5	V	
Operating/Storage Temperature	-40°C To +85°C	<u> </u>	
Lead Solder Temperature [2] 260°C For 3 Seconds			
Lead Solder Temperature [3]	260°C For 5 Seconds		

- 1. 1/10 Duty Cycle, 0.1ms Pulse Width.
 2. 2mm below package base.
- 3. 5mm below package base.

SPEC NO: DSAA4230 REV NO: V.8 DATE: APR/14/2006 PAGE: 2 OF 3

APPROVED: J. Lu CHECKED: Allen Liu DRAWN: Y.L.LI

Kingbright



SPEC NO: DSAA4230 REV NO: V.8 DATE: APR/14/2006 PAGE: 3 OF 3
APPROVED: J. Lu CHECKED: Allen Liu DRAWN: Y.L.LI