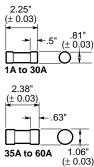
# LOW-PEAK® Dual-Element Time-Delay Fuses Class J - 600 Volt

# LPJ 1-60 Amps



### **Dimensional Data**



Catalog Symbol: LPJ-\_SP

Dual-Element, Time-Delay – 10 seconds (minimum) at 500%

rated current Current-Limiting

Ampere Rating: 1 to 60A

**Voltage Rating:** 600Vac (or less)

300Vdc (or less)

Interrupting Rating: 300,000A RMS Sym. (UL)

100,000A dc

#### **Agency Information:**

UL Listed — Special Purpose\*, Guide JFHR, File E56412 CSA Certified, 200,000 AIR, Class J per CSA 22.2 No. 248.8 Class 1422-02, File 53787

\*Meets all performance requirements of UL Standard 248-8 for Class J fuses.

#### **Catalog Symbol and Ampere Ratings**

LPJ-1SP	LPJ-3SP	LPJ-7SP	LPJ-25SP
LPJ-11/4SP	LPJ-3-2/10SP	LPJ-8SP	LPJ-30SP
LPJ-1-% <sub>10</sub> SP	LPJ-31/2SP	LPJ-9SP	LPJ-35SP
LPJ-1-%10SP	LPJ-4SP	LPJ-10SP	LPJ-40SP
LPJ-2SP	LPJ-41/2SP	LPJ-12SP	LPJ-45SP
LPJ-21/4SP	LPJ-5SP	LPJ-15SP	LPJ-50SP
LPJ-21/2SP	LPJ-5% <sub>10</sub> SP	LPJ-17½SP	LPJ-60SP
LPJ-28/10SP	LPJ-6SP	LPJ-20SP	

## **Carton Quantity and Weight**

Ampere Ratings	Carton _ Qty.	Weight**	
		Lbs.	Kg.
1-30	10	1.09	0.494
35-60	10	1.78	0.808

<sup>\*\*</sup>Weight per carton.

CE CE logo denotes compliance with European Union Low Voltage Directive (50-1000Vac, 75-1500Vdc). Refer to Data Sheet: 8002 or contact Bussmann Application Engineering at 636-527-1270 for more information.

#### **General Information:**

- True dual-element fuses with a minimum 10 second timedelay at 500% overload.
- Long time-delay minimizes needless fuse openings due to temporary overloads and transient surges.
- Can often be sized for back-up protection against motor burnout from overload or single-phasing if other overload protective devices fail.
- High interrupting rating to safely interrupt overcurrents up to 300,000A.
- High degree of current limitation due to the fast speed-ofresponse to short-circuits.
- Faster response to damaging short-circuit currents than mechanical overcurrent protective devices.
- Reduces let-through thermal and magnetic forces in order to protect low withstand rated components.
- Proper sizing provides "no damage" Type "2" coordinated protection for NEMA and IEC motor control in accordance with IEC Standard 947-4-1.
- Dual-element fuses have lower resistance than ordinary fuses so they run cooler.
- Lower watts loss reduces power consumption.
- Unique dimensions assure that another class of fuse with a lesser voltage rating, interrupting rating or current-limiting ability cannot be substituted.
- · Space-saving package for equipment down sizing.

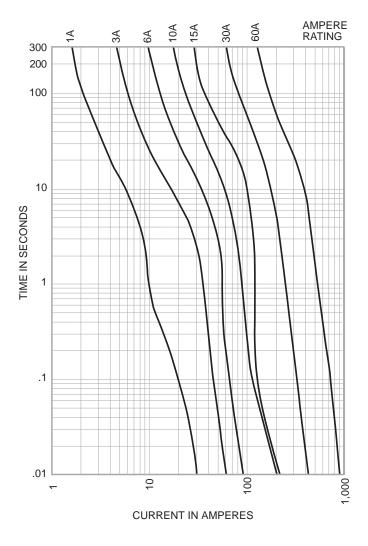


# Recommended fuseblocks/fuseholders for Class J 600V fuses

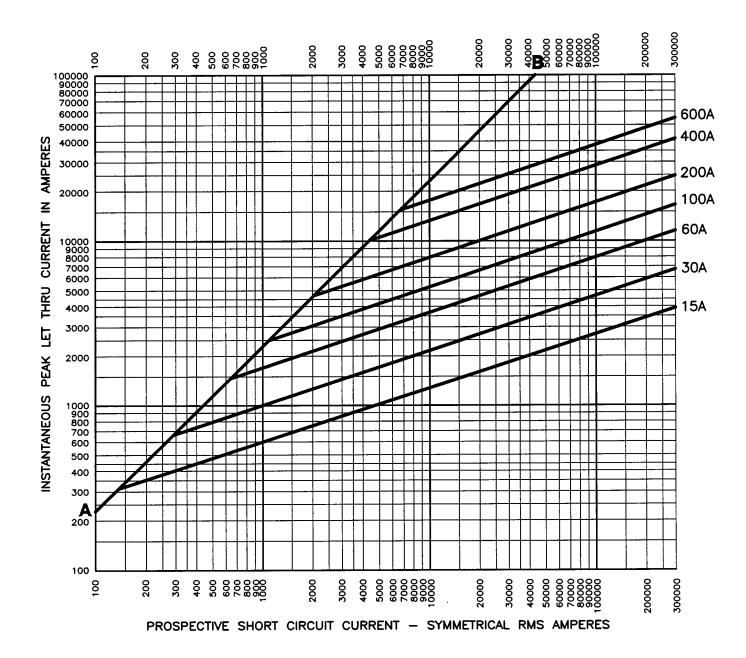
#### See Data Sheets listed below

- Finger-safe fuseholders 1152
- Open fuseblocks 1114
- Open pyramid fuseblocks 1108

#### **Time-Current Characteristic Curves-Average Melt**



#### **Current Limitation Curves**



The only controlled copy of this Data Sheet is the electronic read-only version located on the Bussmann Network Drive. All other copies of this document are by definition uncontrolled. This bulletin is intended to clearly present comprehensive product data and provide technical information that will help the end user with design applications. Bussmann reserves the right, without notice, to change design or construction of any products and to discontinue or limit distribution of any products. Bussmann also reserves the right to change or update, without notice, any technical information contained in this bulletin. Once a product has been selected, it should be tested by the user in all possible applications.

