

# ¼" x 1 ¼" Fuse Holders HKP Panel-Mount Series

# Description

- For ¼" x 1 ¼" (6.3 x 32mm) fuses
- Maximum panel thickness %" (7.9mm) thick
- Bayonet-type knob
- Vibration resistant
- · Military version is designated FHN26G1
- Standard plastic nut
- Optional metal nut
- Cap 9435-1/2
- Neoprene washer 9732

## Agency Information

- UL Recognized: IZLT2, E14853
- CSA Component Acceptance: Class 6225-01, File 47235
- CE (HKP, HKP-L, HKP-W, HKP-OO)

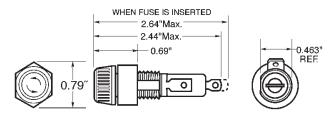
### Ordering

- Specify packaging, product, and option code
- Optional metal nut, order seperately part number BK/1A4806-2 (100 parts minimum)

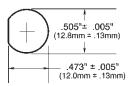
## Dimensions - in (mm)

Drawing Not to Scale

HKP-BBHH, HKP-HH, HKP-LW-HH



#### **Punched Mounting Hole**



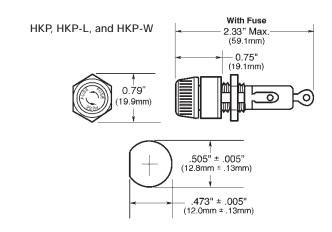
Component	Material
Terminal	Tin-Plated Brass
Body	Thermoset
Cap	Thermoset
Nut	Thermoplastic

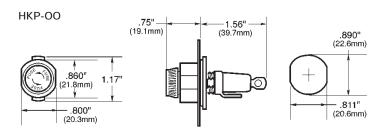




#### **Environmental Data**

- Temperature rating (RTI): The mounting body for all devices has a temperature rating of 150°C.
   The knob for these devices are molded plastic with a temperature rating of 150°C.
- Meets UL 94HB
- Terminal Strength: 5 pounds
- Torque: Mounting 20 inch-pound
- Salt Spray (corrosion): Test condition B





Data Sheet 2106



0608 BU-SB07473 Page 1 of 2

Specifications				
Product	Feature	Voltage	Current	
Code		Rating	Rating	
HKP	Standard	250V	30A	
HKP-BBHH	¼" Quick-Connects, nut and washer assembled	250V	15A	
HKP-HH	¼" Quick-Connects	250V	15A	
HKP-L	2250 stand-off barrier	250V	30A	
HKP-LW-HH	Drip-proof knob, 2250V stand-off barrier and ¼" quick connects	250V	15A	
HKP-00	Snap-lock	250V	30A	
HKP-W	Drip-proof knob	250V	30A	

Packaging		
Packaging Code Prefix	Description	
Blank	10 fuseholders packed into a carton	
BK	100 fuseholder components packed separately into a carton	

Option Code		
Option Code Suffix	Description	
-R	RoHS compliant version	

The only controlled copy of this Data Sheet is the electronic read-only version located on the Cooper Bussmann Network Drive. All other copies of this document are by definition uncontrolled. This bulletin is intended to clearly present comprehensive product data and provide technical information that will help the end user with design applications. Cooper Bussmann reserves the right, without notice, to change design or construction of any products and to discontinue or limit distribution of any products. Cooper Bussmann also reserves the right to change or update, without notice, any technical information contained in this bulletin. Once a product has been selected, it should be tested by the user in all possible applications.

Life Support Policy: Cooper Bussmann does not authorize the use of any of its products for use in life support devices or systems without the express written approval of an officer of the Company. Life support systems are devices which support or sustain life, and whose failure to perform, when properly used in accordance with instructions for use provided in the labeling, can be reasonably expected to result in significant injury to the user.

© 2008 Cooper Bussmann St. Louis, MO 63178 www.cooperbussmann.com









0608 BU-SB07473 Page 2 of 2 Data Sheet 2106