Ordering information codes

		Code
Model	48 x 48 mm	95
Outputs	SSd / relay	00
	relay / relay	11
	SSd / SSd	22
	4-20mA / relay	B1
	4-20mA / ssd	B2
	0-5V / relay	C1
	0-5V / ssd	C2
	0-10V / relay	D1
	0-10V / ssd	D2
Output 3	Always relay	1
Programmer		P
Inputs	Sensor	Α
	4-20mA	В
	0-5V	C
	0-10V	D
Communications	None fitted	0
	RS232 fitted	2
	RS485 fitted	4
Unused		00

Ordering example 1 Model 9500P ssd/relay/relay outputs 4-20mA input, RS485 fitted

Ordering example 2 Model 9500 with 4-20mA/ssd/relay outputs, sensor input, no comms

95 00 1	РВ	4	00
---------	----	---	----



Codes for additional software and hardware

CALgrafix	10	02	GB	0	0	0
	10	00	C D	•	_	
CALgrafix Professional	10	03	GB	•	٥	0
Communications board RS232	3C	00	00	2	0	0
Communications board RS485	3C	00	00	4	0	0
RS232 to RS485 converter	3C	25	00	0	К	3
CALopc OPC server	10	05	GB	0	0	0
CALpoll	Available on the web					

Ask for these brochures for our other product ranges



Temperature Controllers This low-cost range is dedicated for temperature control and also has the added options for RS232 & RS485 communications boards. All controllers have P.I.D. control, autoture, heat-cool strategy and a single ramp-soak profile.



Temperature Sensors
This comprehensive catalogue is full of
useful information as well as a wide range
of thermocouples and RTDs for all
applications. Also included is a range of
accessories from cables, connectors, glands
to thermowells



This range of solid-state relays completes the solution from sensors to control output. This catalogue shows a range of hockey-puck style SSRs and the Solitron range with built-in heat sinks that are easy to specify and install.





CAL Controls Ltd

Bury Mead Road, Hitchin, Herts, SG5 1RT. UK

Tel: + 44 (0)1462-436161 Fax: + 44 (0)1462-451801
email: sales@eal-controls.co.uk
http://www.cal-controls.co.uk

CAL Controls Inc 1117 S. Milwaukee Avenue, Libertyville, IL 60048. USA Tei: (847) 680-7080 Fax: (847) 816-6852 email: sales@el-controls.com http://www.cal-controls.com

a VIDA GROUP company



The CAL 9500P
Programmable
Profiling
Temperature &
Process Controller











The CAL 9500P Programmable Temperature / Process Controller with Communications & Software Support

CAL innovators in control

Established in 1963, CAL is a dynamic and strong company leading the industry in single-loop controllers. CAL's pioneering spirit established many of today's world standards for controllers such as the first 48mm x 48mm (1/16™DIN) analogue controller, followed by the first digital controller of the same size and then the first 24mm x 48mm (1/32NDDIN) controller.

CAL's range of easy-to-use controllers are complemented by a suite of software products for communications, data-logging and supervisory control.

CAL has developed a reputation based on product support, innovation and attractivelystyled controllers that enhance our customers' equipment, panels and machines.

Standard colour is Jade Green, other colours are subject to minimum order quantities.

The CAL 9500P programmable process controller

The CAL 9500P is a versatile programmable controller for temperature and process control applications. It is designed to offer the highest functionality in a 48mm x 48mm (1/16TH DIN) package.

The 9500P can be factory configured in a range of process control or temperature control options making the controller dedicated to the application, ideal for both OEM and manufacturing process

This combination of programmable ramp/soak profiles, process control inputs and 3 outputs, together with RS232 or RS485 comms makes the CAL 9500P a unique and affordable package

Controller functionality

• Full P.I.D. operation

- Autotune at 75% of set-point or at set-point
- Heat-cool operation
- RS232 or RS485 communications options
- CE, UL & CSA compliant



- Thermocouples & RTD (PT100, 2 or 3 wire)
- Analogue 0-20mA, 4-20mA, 0-50mV, 0-5V, 0-10V

CAL has made the task of scaling inputs very simple: example: 4-20mA = 60-260 units, where 4mA = 60 units note: 4-20mA corresponds to an input range of 10-50mV

Step 1, enter scale max' = 260,

Step 2. enter scale min' = 60.

Step 3, enter input max' = 50 (i.e. 50mV = 20mA) Step 4, enter input min' = 10 (i.e. 10mV = 4mA).

Outputs (total of three outputs)

- Solid state relay drive (SSD) and Relays (2 amp)
- Analogue 4-20mA, 0-5V, 0-10V

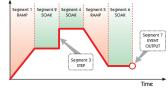


Programmer functionality

- Up to 31 programs (profiles)
- Up to 126 segments
- Unlimited use of event outputs via the 2nd and 3rd outputs
- Copy/Paste/Edit/Delete functions to simplify program building
- Up to 999 program loop cycles, or continuous loop
- Hold back function, to ensure the next segment is not started until the last segment reaches the set-point 3 power fail recovery options, (Hold, Continue or
- Reset) • Front panel interrogation of the program position
- Memory usage indication during programming. (note: program capacity is a memory function and different types of segment use more/less memory).

Profile of a single program

Set-point



Subset of the functions list:

- hoLd Suspends program until run
- Run program
- Edit Insert, delete or copy programs

Power failure modes

- rSEt Reset to program start
- Continue from interruption Cont • hoLd Hold at interruption

- Segment types
- Ramp to next set-point SoAK Hold set-point for set time
- StEP Step to new set-point
- · LooP Repeat the program
- Call up another program
- F oP Generate an event output at end of segment
- Edit Delete or insert a segment

Hold back function

• hb.u Hold back, this function 'holds back' the ramping set-point until the measured value catches up with the ramping set-point. This does not reduce the next segment.

Memory Allocation Table

Function	Memory Usage
Ramp	4 Bytes
Ramp with Holdback	5 Bytes
Soak	2 Bytes
Step	3 Bytes
Loops (1-3)	1 Byte
Loop (4+)	2 Bytes
Call	1 Byte
Event Output	1 Byte
Program Header	1 Byte

Maximum capacity; 351 Bytes, 126 segments per program, 31 programs

Example 1 (349 Bytes) One program of 116 segments (58 ramps, 58 soaks)



4 programs of 28 segments (14 ramps, 14 soaks)

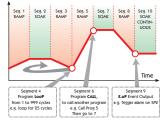
Example 3 (341 Bytes)

31 programs of (ramp-soak-ramp)



The above ramps are without hold-back option

Ed, E



The CAL 9500P is potentially the most versatile and flexible controller in its size and price range. The above program shows what is possible from this unique controller

Visit our website for - pdf technical manuals, application notes, tutorials and much more

www.cal-controls.com

www.cal-controls.com

Software and Connectivity

Using CAL controllers there's a wide range of software support products designed to suit different applications.

Product	CALgrafix	CALopc	CALpoll
Description	Easy to use and install software application requiring no design work.	Software driver for OPC client/server applications such as SCADA.	Example demo program plus source code to help you build a custom application.
Ideal for:	Chart-recorders, Data-logger, Alarms, Programming 9500P profiles	Large SCADA applications requiring many inputs other than CAL	Custom software applications dedicated to one application.
For use by:	Plant/Process engineers, Supervisors, Quality control, System/Machine designers	Process engineers, Plant managers, SCADA system builders.	Software engineers with Visual C experience
Typical applications	Quality control, Process optimisation, Lab equipment	Process control, Manufacturing	OEM machines, development projects
License cost	\$	\$	Gratis/web
Development cost	\$	\$\$\$	\$\$\$\$\$\$
Flexibility/versatility	Connect to other h/w	Connect to other h/w	As flexible as the s/w
Other comments	Designed for simplicity with many features	User must also purchase the SCADA software	For use with Visual C ++ Compiler

Terminology:

SCADA Supervisory Control And Data Acquisition OPC Object Linking and Embedding for Process Control

OEM Original Equipment Manufacturer

CALopc - OPC server

The CALopc server is a MODBUS RTU software product designed for integration into OPC client/server

applications such as SCADA.

CALopc includes pre-configured templates for all CAL controllers, together with controller bitmaps and the 7-segment LED true type font.

Using this OPC server allows 'tags' to be added to all

controller functions and built into the SCADA application enabling the display and changing of any parameters in a custom configured application for complete process monitoring and control.



CALpoll - tools for custom software engineers

CALpoll is a free of charge software product available from www.cal-controls.com It includes an example program and source code in Visual C++. It is ideal for use by software engineers who wish to create custom applications that need to communicate with CAL controllers via the MODBUS RTU protocol.

The source code includes routines for communicating via MODBUS saving the software engineer significant development time. The example program also doubles as an ideal diagnostic tool for proving that the communications hardware is set up correctly.

For further details please contact CAL.

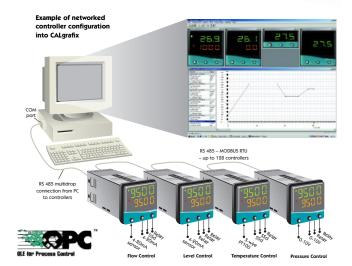
CALgrafix Process Monitoring and Configuration Software

CALgrafix is cost-effective process monitoring and controller configuration software that provides added value to using CAL's range of temperature and process controllers.

Functions

- Data-logger with archiving process data
- Chart-recorder for on-screen viewing of trends
- Virtual instrument display
- On-screen alarm displays with audible notification
- A unique drag'n'drop feature for programming 9500P profiles
- \bullet 'Cloning' of instrument settings
- Saving of applications of multiple controller set-ups
- Configuration/programming tool for controllers
- OPC client/server architecture





Ideal for:

Recording process data for manufacturing reporting, quality control, health & safety purposes, or OEM system development.

Applications:

Food industry, Dairy industry, Carbon fibre, Glass, Rubber & Plastics manufacturing, Ovens, Furnaces, Kilns, Autoclaves, Environmental cabinets, Plastics machines, Laboratory and Scientific equipment, Bottling and beverage production and many other process industries.

Visit our website for - pdf technical manuals, application notes, tutorials and much more

www.cal-controls.com

www.cal-controls.com

CAL 9500P Specifications

B, E, J, K, L, N, R, S, T IEC 584–1–1 : EN60584–1 20:1 (0.05°/°C) typical 100Ω maximum 9 types: Standards: CJC rejection: External resist Resistance thermometer RTD/Pt100 2 or 3 wire IEC751: EN60751 (100 Ω 0°C/138.5 Ω 100°C Pt) Bulb current: 0.2mA maximum Analogue process inputs 0 to 50mV, +/- 0.1%. 0-20mA, 4-20mA, +/- 0.1%. 0-5V, +/- 0.1%. 0-10V, +/- 0.1% $\label{eq:Applicable to all Thermocouple and RTD inputs (SM =sensor maximum)} \begin{tabular}{ll} Calibration accuracy: & +/- 0.25\% SM +/- 1 °C \\ Sampling frequency: & input 10Hz, CJC 2 sec. \end{tabular}$ Negligible effect up to 140dB, 240V, 50-60Hz Common mode rejection: Series mode rejection: Temperature coefficient: Reference conditions: 60dB, 50-60Hz 50ppm/°C SM typical 22°C +/- 2°C, rated voltage after 15 minutes settling time Output devices (check configuration) SSd1 and SSd2: Relay 1,2,3 ation) Solid state relay driver: To switch a remote SSR 6Vdc (nominal) 20mA non-isolated Miniature power relay: Form A/SPST contacts (AgCdO): 2A/250Vac resistive load 4-20mA 500\Omega max +/- 0.1\% full scale typical Analogue output: 0–5Vdc 10mA (500 Ω min) +/- 0.1% full scale typical 0–10Vdc 10mA (1K Ω min) +/- 0.1% full scale typical General Upper, 4 Digits, high brightness green LED. 10mm (0.4") high. Lower, 4 Digits, high brightness orange LED 9mm (0.35") high. Digital range -199 to 9999. Hi-res mode -199.9 to 999.9. LED output indicators - SP1 square, green; SP2/SP3 round, red Keypad: 3 elastomeric buttons Programmer functions: Segments: Total of 126 per program Programs: Program memory: Maximum of 31 programs 351 Bytes (see memory allocation table) Environmental Humidity: Altitude: Installation: Max 95% non-condensing up to 2000M Categories II and III Pollution: Degree II Protection: EMC emission: EMC immunity: NEMA 4X, IP66 (Front panel only) EN50081-1 FCC Rules 15 subpart J Class A EN50082-2 0-50°C (32-130°F) Ambient: Mouldings: Weight: Safety: 180g (6.4 oz) EN61010-/CSA22.2 No 1010.1 92 (see users manual) Dimensions Front facia: Sleeve length: 51.0 x 51.0mm (2.0" x 2.0") (includes gasket) 106.7mm (4.2") (with gasket fitted) 44.8 x 44.8mm (1.76" x 1.76") Instrument body: 116.2mm (4.57") 100-240Vac, 50-60Hz +/- 10% maximum permitted fluctuation Supply Voltage:

Technical Specifications

Typical Application

In this example the load temperature is monitored by a temperature transducer/transmitter which provides a 4-20mA input signal to the controller. The 4-20mA output has been allocated to SP1 to drive an SCR power controller providing a phase angle controlled output to the heater.

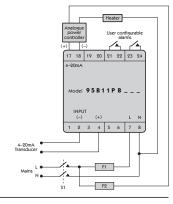
F1 Fuse: 1A time lag type to IEC127. CSA/UL rating


250Vac

F2 Fuse: High Rupture Capacity (HRC) Suitable for

maximum rated load current

\$1 Switch: IEC/CSA/UL Approved disconnecting device.





Visit our website for - pdf technical manuals, application notes, tutorials and much more

www.cal-controls.com

www.cal-controls.com

Power Requirements: