## Proximity Sensors Capacitive Thermoplastic Polyester Housing Type EC, M30, AC







- Featuring TRIPLESHIELD™ Sensor Protection
- Rated operational voltage: 20-250 VAC
- Adjustable sensing distance 2-16 mm or 4-25 mm
- Output: SCR
- Make and break switching function
- LED indication
- High noise immunity
- · Flush and non-flush types
- Plug and Cable versions available
- DC versions in the same housing

### **Product Description**

Capacitive proximity switches with either sensing distance 16 mm flush mounted or 25 mm sensing distance non-flush mounted. 2-wire AC output with a switch for choosing NO and NC

switching. Grey M30 polyester housing with 2 m PVC cable or plug. Ideal for use in level and plastic machinery applications. Both types are available in metal housings.

Ordering Key	EC 3025 TBA P L-6
Capacitive proximity switch	
Housing diameter (mm) —	
Rated operating dist. (mm) -	
Output type	
Housing material —	
Housing type —	
Connection type —	

## **Type Selection**

Housing Rated Mounting diameter operating dist. (S <sub>n</sub> ) 1)	Ordering no. SCR, cable Make & break switching	Ordering no. SCR, plug Make & break switching		
M30	16 mm	Flush (built-in)	EC 3016 TBAPL	EC 3016 TBAPL-6
M30	25 mm	Non-flush	EC 3025 TBAPL	EC 3025 TBAPL-6

<sup>1)</sup> Object: Grounded steel plate

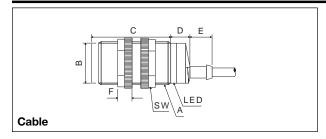
## **Specifications**

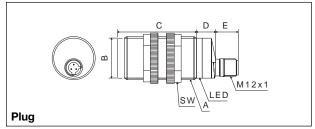
Rated operating dist. (S <sub>n</sub> )	
3016:	2 to 16 mm
	factory set at 16 mm
3025:	4 to 25 mm
	factory set at 25 mm
Sensitivity	Adj. multiturn pot.meter
Effective operating dist. (S <sub>r</sub> )	$0.9~x~S_n \leq S_r \leq 1.1~x~S$
Usable operating dist. (S <sub>u</sub> )	$0.8 \ x \ S_r \leq S_n > 1.2 \ x \ S_r$
Repeat accuracy (R)	≤ 5%
Hysteresis (H)	4 to 20% of sensing distance
Rated operational volt. (U <sub>B</sub> )	20 to 250 VAC
	(ripple included)
Ripple	≤ 10%
Rated operational current (I <sub>e</sub> )	
Continuous	≤ 500 mA
Short-time	< 2.5 A (max. 20 ms)
Min. load current	≤ 10 mA
OFF-state current (I <sub>r</sub> )	< 2.5 mA (@ 240 VAC)
	1.7 mA (@ 120 VAC)
Voltage drop (U <sub>d</sub> )	$\leq$ 10 VAC (at loads $\geq$ 20 mA)
Protection	Transients

Power ON delay	≤ 100 ms		
Frequency of operating cycles (f)	10 Hz		
Indication for output ON	LED, yellow		
Environment Degree of protection	IP 67 (Nema 1, 3, 4, 6, 13)		
Temperature Operating temperature Storage temperature	-25° to +80°C (-13° to +176°F) -40° to +85°C (-40° to +185°F)		
Housing material Body Cable end Nuts	Grey, thermoplastic polyester Polyester Black reinforced nylon		
Connection Cable  Plug (-6) Cable for plug (-6)	Grey, 2 m, 2 x 0.5 mm <sup>2</sup> Oil proof, PVC M12 x 1 double keyed CON6A-series		
Weight (incl. nuts)	<b>3016:</b> 140 g <b>3025:</b> 150 g		
Approvals	UL, CSA		
CE-marking	Yes		



#### **Dimensions**





Туре	A	B Ø mm		D mm			
EC 3016TBAPL(-6)	M30 x 1.5 x 50	28	50	13.6	15.4	10	36
EC 3025TBAPL(-6)	M30 x 1.5 x 50	28	62	13.6	15.4	10	36

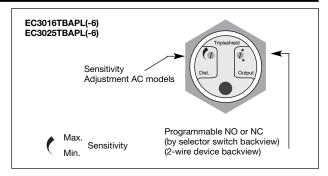
## **Adjustment Guide**

The environments in which capacitive sensors are installed can often be unstable regarding temperature, humidity, object distance and industrial (noise) interference. Because of this, Carlo Gavazzi offers as standard features in all *TRIP-LESHIELD™* capacitive sensors a user-friendly sensitivity adjustment instead of having a fixed sensing range, extended sensing range to accom-

modate mechanically demanding areas, temperature stability to ensure minimum need for adjusting sensitivity if temperature varies and high immunity to electromagnetic interference (EMI).

#### Note:

Sensors are factory set (default) to maximum rated sensing range.



## **Installation Hints**

Capacitive sensors have the unique ability to detect almost all materials, either in liquid or solid form. Capacitive sensors can detect metallic objects, however, their traditional use is for non-metallic materials such as:

Plastic Industry

Resins, regrinds or moulded products. Chemical Industry

Cleansers, fertilisers, liquid soaps, corrosives and petrochemicals.

Wood Industry

Saw dust, paper products, door and window frames.

 Ceramic & Glass Industry

Relief of cable strain

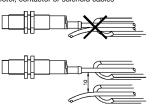
Raw material, clay or finished products, bottles.

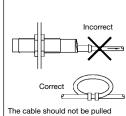
Packaging Industry

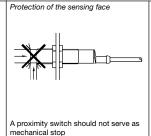
Package inspection for level or contents, dry goods, fruits and vegetables, dairy products.

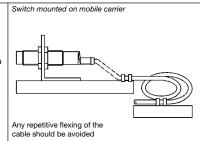
Materials are detected due to their dielectric constant. The bigger the size of an object, the higher the density of material, the better or easier it is to detect the object. Nominal sensing distance for a capacitive sensor is referenced to a grounded metal plate (ST37). For additional information regarding dielectric ratings of materials please refer to Technical Information.

To avoid interference from inductive voltage/ current peaks, separate the prox. switch power cables from any other power cables, e.g. motor, contactor or solenoid cables



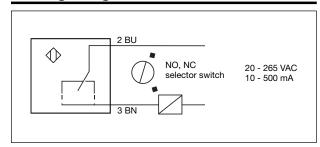








## **Wiring Diagram**



# **Delivery Contents**

- Capacitive switch: EC 30.. TBAPL(-6)
- Screw driver
- 2 nuts
- Packaging: Cardboard box
  Installation & Adjustment Guide (MAN CAP ENG/GER)

## **Accessories**

• Plugs CONH6A.. serie.

For further information please refer to "Accessories.