Rotary coded switches



BCD (10 position) and Hexadecimal (16 position), real and complementary codes.

Fully sealed and suitable for flow soldering and solvent cleaning, these switches have a black polyamide casing (UL94 rated) and bold white characters.

choice of low profile screwdriver-operated, knurled knob or large easy-to-operate colour coded knobs.

 Gold plated wiping contacts for reliable low level switching.

If you have a volume requirement for a product variant not shown on this sheet please contact us.

Principal Electrical and Performance Data

at 20°C \pm 5°C, 75% RH and initial values unless otherwise stated

Contact Ratings (Max): (a) 30V switched, 100Vrms non switching.

(b) 125mA switched or carried at 85°C max.

Contact Resistance: (100% checked): $100m\Omega$ max. measured at 10mVdc/10mA max., initial value and after:-(a) 20,000 detent steps at rated current. (b) Storage for 240 hours at 85°C carrying rated current.

Contact Life: Reliability (16 position switches): An analysis of nearly 4,000,000 dry circuit contact closures monitored (after closure) at 10mVdc/10mA max. disclosed: (a) > 99.998% of results < 100mΩ. (b) No contact resistance > 20Ω.

Insulation Resistance: (100% checked): 1,000 MΩ min. at 240Vdc (1 minute) initial and after:-(a) 10 days exposure to 90-95% RH at 40°C. (b) 1,000 complete rotations of 16 detents.

Dielectric Strength: 1 minute: 250Vrms

Inter Contact Capacitance: 5pf max. at 1MHz.

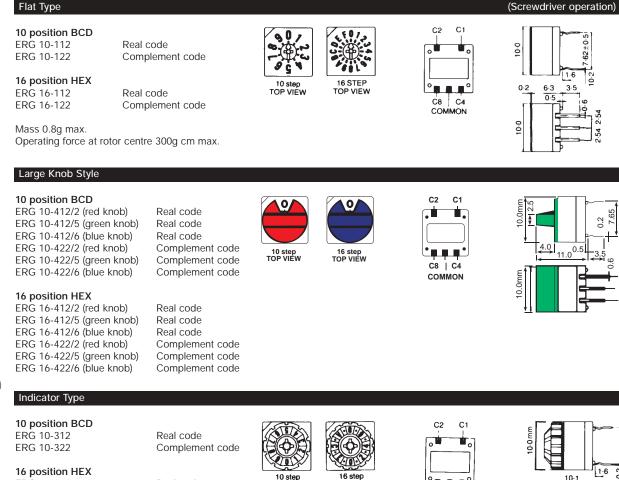
Environmental Temperature Category: -55°C to +85°C.

Climate Category: 55/85/10 storage and use.

Vibration: Shock 10-200Hz 1.52mm or 15g, 50g, 11ms.

Please note: BS 2011 is now superseded by BS EN 60068.





FRG 16-312 ERG 16-322

Suitable for vertical and horizontal (edge of PCB operation).

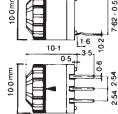
Drilling Matrix (All Types)

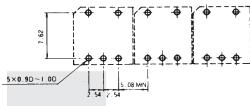
5

otary coded switche

Real code Complement code 10 step TOP VIEW 16 step TOP VIEW

C8 C4 COMMON





Mass 1g max. Operating force of rotor centre 300g cm max.

This range is manufactured to our specification in Japan.

e = real code O = compliment code															od		
Pin	No.	Position (BCD & HEX)															
1 111		0	1	2	3	4	5	6	7	8	9	Α	в	С	D	Е	F
С	1	0		0	•	C		0		0		0		0	•	0	
С	2	0	0	•	•	0	0			0	0			0	0		
С	4	0	0	0	0	•	•			0	0	0	0	٠		٠	
С	8	0	0	0	0	0	0	0	0	•		•					

This leaflet is believed to contain the best information available at the time of printing, but is subject to change without notice. Performance figures, where quoted, are actually estimates based on our experience or that of our customers or statutory authorities. In common with all components reliability varies with many factors, and users are invited to contact us in appropriate cases so that where relevant information is available it may be considered by the user. All supplies are subject to the Company's standard conditions of sale which are available on request.



Luton Road, Dunstable, Bedfordshire LU5 4LJ England Telephone: 01582 662241 Fax: 01582 600767

E-mail: info@erg.co.uk http://www.erg.co.uk