









Product Profile

The Series 61 is a high quality, modular switch range that includes pushbuttons, indicators, selector switches, keylock switches and **Emergency-stops.** Available in raised or flush mount.

Self cleaning snap-action and slowmake switching elements available.

Technical drawings see pages 67-68

- IP65 Protection
- Switch Rating, 5A, 250VAC
- · Raised Mounting into 16mm cut out
- Flush Mounting into 22.5mm, 21x21mm and 21x27mm cut out
- Illumination using midget-grooved T-13/4 lamps or single chip LED's
- All standard lenses are transparent with translucent white diffusers and are available in different colors
- For keylock switches 135 different key codes are available



A guide to ordering parts choice of front bezel determines front shape for flush mount versions.

Accessories are optional.

For a complete indicator you will need to order the appropriate indicator, LED, lens and bezel (for flush mount only)



For a complete illuminated pushbutton you will need to order the appropriate actuator, contact block, LED, lens and bezel (for flush mount only)





For a complete selector switch you will need to order the appropriate actuator, contact block, LED, lever and bezel (for flush mount only)



Illuminated pushbutton







O: Indicator

Indicator bodies, raised, round, square and rectangular, black plastic, 16mm mounting



Universal indicator body for flush mount, black plastic



Illuminated pushbutton actuator, raised, round, square and rectangular, black plastic, 16mm mounting

				1 .0	mounting		
Image	Part No.	Size	Part No.	Image	Part No.	Action	Size
1	61-0050.02	24 x 24mm	61-0000.02	1	61-1150.0	Momentary	24 x 24mm
2	61-0030.02	18 x 24mm		1	61-1250.0	Maintained	24 x 24mm
3	61-0020.02	18 x 18mm		2	61-1130.0	Momentary	18 x 24mm
4	61-0010.02	18mm Ø		2	61-1230.0	Maintained	18 x 24mm
				3	61-1120-0	Momentary	18 x 18mm
				3	61-1220.0	Maintained	18 x 18mm
				4	61-1110.0	Momentary	18mm Ø
				4	61-1210.0	Maintained	18mm Ø
			Flush mount adapter determines round,				
			square or rectangular				

For complete switch also order $\begin{tabular}{l} \begin{tabular}{l} \begin{tabular}{l}$



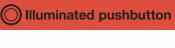
For complete switch also order 🎖 🛕



For complete switch also order 🕢 🍟 🛕









Universal illuminated flush mount pushbutton actuator, round, black plastic

Part No.	Action
61-1100.0	Momentary
61-1200.0	Maintained
Flush mount ada	apter determines round,
square or rectan	gular

For complete switch also order 🕢 🍟 🛕



















Keylock switch Emergency-stop switch Emergency-stop, twist release and key release, Universal keylock switch, Universal keylock switch, 27mm diameter for 16mm mounting, foolproof actuator, 2 position for actuator, 3 position for to EN 60947-5-5 and EN 418 raised and flush mount raised and flush mount Mom 42° Maint 90 Part No. Product reference Drawing Part No. Action Drawing Part No. Key rem. Action Key rem. 61-3440.4/1 Twist release 61-2101.0/D 3 61-2501.0/D Momentary/Momentary Momentary Α 61-2201.0/D 61-5441.4/K 2 61-2601.0/D Maintained/Maintained Key release Maintained Α 2 61-2203.0/D Maintained 61-2602.0/D Maintained/Maintained С 4 R 2 61-2205.0/D Maintained C+A 4 61-2603.0/D Maintained/Maintained C 4 61-2604.0/D Maintained/Maintained A+B 4 61-2605.0/D Maintained/Maintained C+A4 61-2606.0/D Maintained/Maintained C+B 4 61-2607.0/D Maintained/Maintained C+A+B

22.5mm

For complete switch also order 🗔 🛕



Must use Emergency-stop contact blocks

For complete switch also order 🗔 🛕



For complete switch also order lacksquare








For flush mount order flush front bezel and front bezel adapter

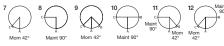
Universal keylock switch, actuator, 3 position for raised and flush mount







Universal selector switch, actuator, 2 and 3 position for raised and flush mount



Part No.	Action	Key rem.	Drawing	Part No.	Action
61-2701.0/D	Maintained/Momentary	Α	7	61-4110.0	Momentary
61-2703.0/D	Maintained/Momentary	С	8	61-4210.0	Maintained
61-2705.0/D	Maintained/Momentary	C+A	9	61-4510.0	Momentary/Momentary
61-2801.0/D	Momentary/Maintained	А	10	61-4610.0	Maintained/Maintained
61-2802.0/D	Momentary/Maintained	В	11	61-4710.0	Maintained/Momentary
61-2804.0/D	Momentary/Maintained	A+B	12	61-4810.0	Momentary/Maintained
ount order flus	sh front bezel and front b	ezel adapter	Flush mou	nt adapter determ	ines round, square or rectangular
	61-2701.0/D 61-2703.0/D 61-2705.0/D 61-2801.0/D 61-2802.0/D 61-2804.0/D	61-2701.0/D Maintained/Momentary 61-2703.0/D Maintained/Momentary 61-2705.0/D Maintained/Momentary 61-2801.0/D Momentary/Maintained 61-2802.0/D Momentary/Maintained 61-2804.0/D Momentary/Maintained	61-2701.0/D Maintained/Momentary A 61-2703.0/D Maintained/Momentary C 61-2705.0/D Maintained/Momentary C+A 61-2801.0/D Momentary/Maintained A 61-2802.0/D Momentary/Maintained B	61-2701.0/D Maintained/Momentary A 7 61-2703.0/D Maintained/Momentary C 8 61-2705.0/D Maintained/Momentary C+A 9 61-2801.0/D Momentary/Maintained A 10 61-2802.0/D Momentary/Maintained B 11 61-2804.0/D Momentary/Maintained A+B 12	61-2701.0/D Maintained/Momentary A 7 61-4110.0 61-2703.0/D Maintained/Momentary C 8 61-4210.0 61-2705.0/D Maintained/Momentary C+A 9 61-4510.0 61-2801.0/D Momentary/Maintained A 10 61-4610.0 61-2802.0/D Momentary/Maintained B 11 61-4710.0 61-2804.0/D Momentary/Maintained A+B 12 61-4810.0

For complete switch also order 🗔 🛕



For complete switch also order 🗔 🍟 🛕



Series 61

Choose one component from each of the colored sections to assemble a complete switch. For other options or further information please contact EAO Switch directly.











Contact block for pushbuttons and 2 position keylock and selector switches, snap-action, QC/solder terminals



Emergency-stop contact block, slow make



Contact block, 3 position keylock and selector switch, snap-action, QC/solder terminals

Part No.	Contact type	Contact material	Image	Part No.	Contact type	Contact material	Terminal	Part No.	Contact type	Contact material
61-8410.12	1NO	Silver	1	61-8755.11	2NC	Silver	Screw	61-8520.12	2N0	Silver
61-8410.22	1NO	Gold	2	61-8755.17	2NC	Silver	QC/solder	61-8520.22	2NO	Gold
61-8420.12	2N0	Silver	1	61-8775.11	1NO/1NC	Silver	Screw			
61-8420.22	2N0	Gold	2	61-8775.17	1NO/1NC	Silver	QC/solder			
61-8470.12	1NO/1NC	Silver								
61-8470.22	1NO/1NC	Gold								

For complete switch also order \bigcirc \bigcirc \bigcirc



For complete switch also order (

For complete switch also order &



LED



LED, T-1 3 / $_4$ MG, single chip, 12 Volt and 28 Volt. Also available in 6 Volt, 24 Volt and 48 Volt



Lens, transparent with white diffuser, plastic for raised, rectangular indicator and pushbutton actuators



Lens, transparent with white diffuser, plastic for raised, square indicator and pushbutton actuators

Color	Part No.	Voltage	Color	Part No.	Size	Color	Part No.	Size
Red	10-2J09.1062	12VAC/DC, 7/14mA	Red	61-9331.2	18 x 24mm	Red	61-9351.2	24 x 24mm
Yellow	10-2J09.1064	12VAC/DC, 7/14mA	Yellow	61-9331.4	18 x 24mm	Yellow	61-9351.4	24 x 24mm
Green	10-2J09.1065	12VAC/DC, 4/7mA	Green	61-9331.5	18 x 24mm	Green	61-9351.5	24 x 24mm
Blue	10-2J09.1066	12VAC/DC, 7/14mA	Blue	61-9331.6	18 x 24mm	Blue	61-9351.6	24 x 24mm
O White	10-2J09.1069	12VAC/DC, 7/14mA	O Clear	61-9331.7	18 x 24mm	O Clear	61-9351.7	24 x 24mm
Red	10-2J13.1062	28VAC/DC, 7/14mA						
Yellow	10-2J13.1064	28VAC/DC, 7/14mA						
Green	10-2J13.1065	28VAC/DC, 4/7mA						
Blue	10-2J13.1066	28VAC/DC, 7/14mA						
O White	10-2J13.1069	28VAC/DC, 7/14mA						











A Accessories



Lens, transparent with white diffuser, plastic for raised, square indicator and pushbutton actuators



Lens, transparent with white diffuser, plastic for raised, round indicator and pushbutton actuators



Lens, transparent with white diffuser, plastic for flush mount, rectangular indicator and pushbutton actuators

pusition	pushbutton actuators			ilon actuators	•	IIIdicalo	Indicator and pushbutton actuators			
Color	Part No.	Size	Color	Part No.	Size	Color	Part No.	Size		
Red	61-9321.2	18 x 18mm	Red	61-9311.2	18mm Ø	Red	61-9681.2	24 x 30mm		
Yellow	61-9321.4	18 x 18mm	Yellow	61-9311.4	18mm Ø	Yellow	61-9681.4	24 x 30mm		
Green	61-9321.5	18 x 18mm	Green	61-9311.5	18mm Ø	Green	61-9681.5	24 x 30mm		
Blue	61-9321.6	18 x 18mm	Blue	61-9311.6	18mm Ø	Blue	61-9681.6	24 x 30mm		
O Clear	61-9321.7	18 x 18mm	O Clear	61-9311.7	18mm Ø	O Clear	61-9681.7	24 x 30mm		



Lens, transparent with white diffuser, plastic for flush mount, round indicator and pushbutton actuators



Lens, transparent with white diffuser, plastic for flush mount, square indicator and pushbutton actuators



Lever for selector switch, raised and flush mount, colored lever bar options available as indicated


Color	Part No.	Size	Color	Part No.	Size	Color	Part No., Raised	Part No., Flush mount	Window
Red	61-9642.2	25mm Ø	Red	61-9671.2	24 x 24mm	Red	52-928.20	61-9028.20	Transparent
Yellow	61-9642.4	25mm Ø	Yellow	61-9671.4	24 x 24mm	Yellow	52-928.40	61-9028.40	Transparent
Green	61-9642.5	25mm Ø	Green	61-9671.5	24 x 24mm	Green	52-928.50	61-9028.50	Transparent
Blue	61-9642.6	25mm Ø	Blue	61-9671.6	24 x 24mm	Blue	52-928.60	61-9028.60	Transparent
O Clear	61-9642.7	25mm Ø	O Clear	61-9671.7	24 x 24mm	O White	52-928.9	61-9028.9	Opaque
						Black	52-928.0	61-9028.0	Opaque







A Accessories







Flush front bezel for keylocks, black plastic



Flush mount adapter for indicators and pushbuttons

Image	Part No.	Size	Image	Part No.	Size	Image	Part No.	Material	Size
1	61-9250.0	24 x 24mm	1	61-9230.0	18 x 24mm	1	61-9933.10	Plastic	25mm Ø
2	61-9130.0	18 x 24mm	2	61-9220.0	18 x 18mm	2	61-9933.0	Aluminum	25mm Ø
3	61-9120.0	18 x 18mm	3	61-9210.0	18mm Ø	3	61-9931.0	Plastic	24 x 30mm
4	61-9110.0	18mm Ø	4	61-9250.0	24 x 24mm	4	61-9930.0	Plastic	24 x 24mm
						5	61-9933.1	Aluminum	25mm Ø
			Flush bezel must be ordered/used						
				with keylock flus	h mount adapter				



Flush mount adapter for keylocks and selectors



Flap guard, raised and flush mount



Blanking plate

Image	Part No.	Material	Size	Image	Part No.	Size	Raised/Flush mount	Image	Part No.	Size	Mounting hole
1	61-9932.10	Plastic	25 mm Ø	1	61-9922.0	24 x 30mm	Flush	1	61-9450.0	24 x 24mm	16mm Ø
2*	61-9936.0	Plastic	24 x 24mm	2	61-9921.0	24 x 24mm	Flush	2	61-9452.0	24 x 30mm	21 x 27mm
3	61-9932.0	Aluminum	25mm Ø	3	61-9924.0	25mm Ø	Flush	3	61-9451.0	24 x 24mm	21 x 21mm
4	61-9932.1	Black aluminum	25mm Ø	4	61-9920.0	24 x 24mm	Raised	4	51-947.0	18 x 24mm	16mm Ø
5**	61-9930.0	Plastic	24 x 24mm	5	51-925	18 x 24mm	Raised	5	51-948.0	18 x 18mm	16mm Ø
6**	61-9931.0	Plastic	24 x 30mm	6	51-920	18 x 18mm	Raised	6	51-949.0	18mm Ø	16mm Ø
									61-9453.0	25mm Ø	22.5mm Ø
	For keylocks must also order flush front										
	bezel for keylo	ck									
	* For selectors only ** For keylocks only										











A Accessories



Cable shoe for plug-in terminal size 2.8 x 0.5mm and insulation socket



Emergency-stop protective shroud, yellow painted aluminum with 16mm mounting hole



Emergency-stop label, 43mm diameter, English, German, French and no markings, maintains IP65 sealing


1	D. J.M.	D. A.M.	D. J.M.	Maria Comp
Image	Part No.	Part No.	Part No.	Markings
1	31-929	Contact EAO Switch directly	61-9970.0	No markings
2	31-946		61-9970.2	Emergency Stop
			61-9970.1	Not Aus
			61-9970.3	Arret D'urgence



Emergency-stop switch enclosure with 16mm mounting hole, 65mm (w) x 65mm (h) x 57mm (d) and cable gland M16, front protected to IP65



Lens remover for flush mount, mounting tool, lens remover for raised, contact block remover and LED/lamp remover

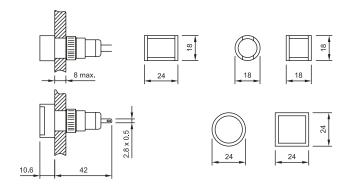


Legend plate, adhesive, natural anodized aluminum finish for flush mount round pushbuttons, 22.5mm mounting hole

Image	Part No.	Image	Part No.	Product description	Image	Part No.
1	61-9480.5	1	61-9730.0	Lens remover for flush mount	1	61-9980.0
2	61-9481.6	2	01-907	Mounting tool	2	704.968.0
		3	02-905	Lens remover for raised	3	704.968.1
		4	61-9711.0	Contact block remover		
		5	61-9740.0	LED/lamp remover		

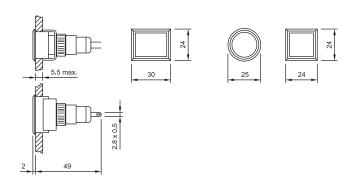
61 Indicator

Raised, Round, Square, Rectangular



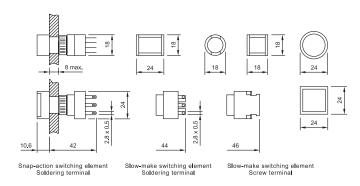
61 Indicator

Flush, Round, Square, Rectangular



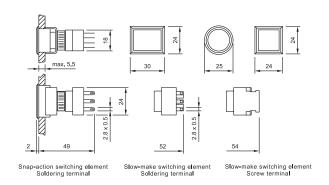
61 Pushbutton

Illuminated, Raised, Round, Square, Rectangular



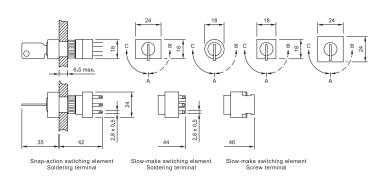
61 Pushbutton

Illuminated, Flush, Round, Square, Rectangular



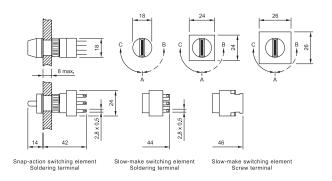
61 Keylock

2 & 3-Position, Round, Square, Rectangular



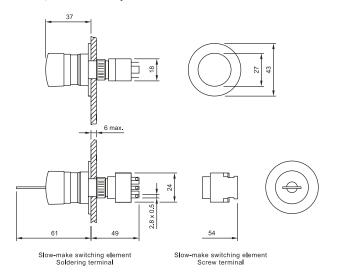
61 Selector

2 & 3-Position, Round, Square, Rectangular



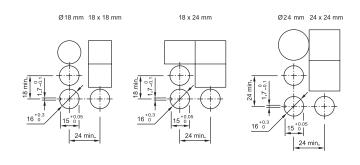
61 E-Stop

EN 418, EN 418 with Key



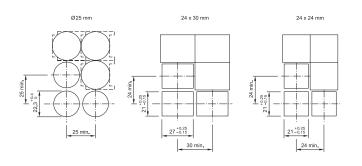
61 Cut-outs

Raised Indicators, Pushbuttons, Keylocks and Selectors



61 Cut-outs

Indicator Flush, Pushbutton Flush



61 E-Stop Cut-outs

EN 418, EN 418 with Key

