

SERIES 62S Compact 1/2" Package



FEATURES

- Compact Size, Requires Minimal Behind Panel Space
- 1/2 Million Rotations for High Torque
- 1 Million Rotational Cycles,3 Million for Non-Detent Styles
- Optional Integral Pushbutton

 Choices of Cable Length and Terminations

APPLICATIONS

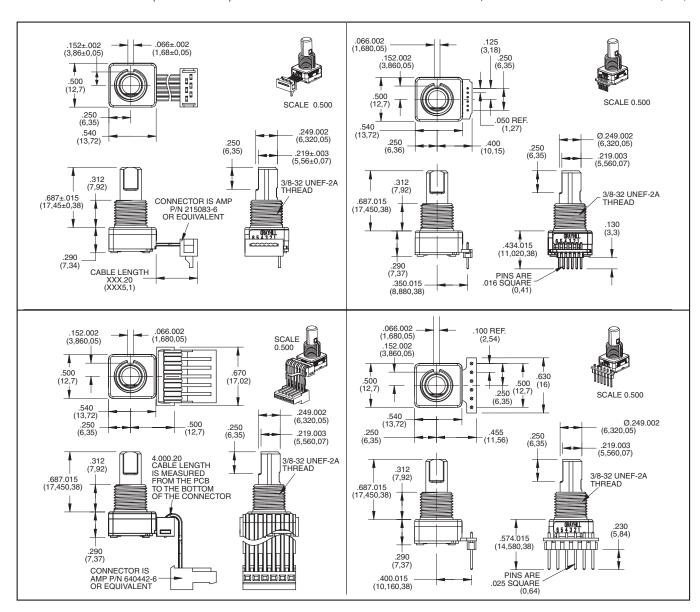
- Global Positioning/Driver Information Systems
- Medical Equipment



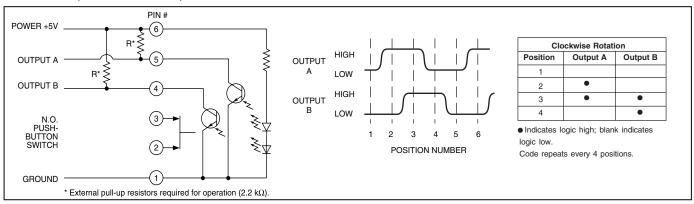


DIMENSIONS In inches (and millimeters)

Unless otherwise specified, standard tolerance is ±.010 (0,25)



CIRCUITRY, TRUTH TABLE, AND WAVEFORM Standard Quadrature 2-Bit Code



SPECIFICATIONS

Environmental Specifications

Operating Temperture Range: -40°C to 85°C Storage Temperature Range: -55°C to 100°C Humidity: 96 Hours at 90-95% humidity at 40°C

Mechanical Vibration: Harmonic motion with amplitude of 15G's, within a varied frequency of 10 to 2000 Hz

Mechanical Shock: Test 1: 100G for 6 mS, half sine wave with a velocity change of 12.3 ft/s; Test 2: 100G for 6 mS, sawtooth wave with a velocity change of 9.7 ft/s

Rotary Electrical and Mechanical Specifications

Operating Voltage: 5.00 ±0.25 Vdc Supply Current: 30mA maximum at 5Vdc Output: Open collector phototransistor, external pull up resistors are required Output Code: 2-Bit quadrature, channel A leads channel B by 90° electrically during clockwise rotation of the shaft

Logic Output Characteristics: Logic High shall be no less than 3.0 Vdc Logic Low shall be no greater than 1.0 Vdc

Minimum Sink Current: 2.0 mA Power Consumption: 150 mW maximum Mechanical Life:

3 Million Cycles Non-Detent Low & Medium 1 Million Cycles High 1/2 Million Cycles 1 cycle is a rotation through all positions and

a full return

AVERAGE ROTATIONAL TORQUE SPECIFICATIONS			
	LOW	MEDIUM	HIGH
	±0.50 IN-OZ	±1.40 IN-OZ	±1.60 IN-OZ
8 POSITION	1.10	1.85	2.75
12 POSITION	1.00	1.70	2.95
16 POSITION	1.40	2.35	3.40
20 POSITION	1.35	2.05	2.80
24 POSITION	1.25	1.95	2.95
32 POSITION	0.95	1.40	2.15

Torque shall be within 50% of initial value throughout life

Mounting Torque: 15 in-lbs maximum Shaft Push-Out Force: 45 lbs minimum Shaft Pull-Out Force: 45 lbs minimum Terminal Strength: 15 lbs minimum terminal pull-out force for cable or header termination Solderability: 95% free of pin holes and voids

Pushbutton Electrical and Mechanical Specifications

Rating: 10 mA at 5 Vdc Contact Resistance: <10Ω Life: 3 million actuations minimum

Contact Bounce: <4 ms Make, <10 ms Break Actuation Force: 9-950±250 grams, 5-510±110 grams, 4-400±100 grams, 3-300±90

grams, 2-200±75 grams Shaft Travel: .020±.010 inch

Materials and Finishes

Bushing: Zamak 2

Shaft: Aluminum or Zamak 2 Retaining Ring: Stainless steel Pushbutton Actuator: Zytel 70G33L

Detent Spring: Music wire Detent Ball: Stainless steel

Code Housing: Polyamide polymer, nylon 6/

10 alloy UL94HB

Code Rotor: Delrin 100

Printed Circuit Boards: NEMA grade FR-4, double clad with copper, plated with gold over nickel

Infrared Emiting Diode Chips: Gallium

aluminum arsenide

Silicon Phototransistor Chips: Gold and

Aluminum Alloys

Resistor: Metal oxide on ceramic substrate

Solder Pins: Brass, plated with tin Pushbutton Dome: Stainless steel Backplate: Stainless steel

Cable: Copper stranded with topcoat in PVC

insulation (Cable version only)

Connector (.050 Center): PA4.6 with tin over

nickel plated phosphor bronze

Connector (.100 Center): Nylon UL94V-2, tin

plated copper alloy

Label: TT406 Thermal transfer cast film Solder: Sn/Ag/Cu, Lead-Free, No Clean Lubricating Grease: NYE nyogel 774L Hex Nut: Nickel, plated with brass Lockwasher: Stainless steel

Header: Hi-Temp glass filled thermoplastic UL94V-0, phoshor bronze (pinned versions

only)

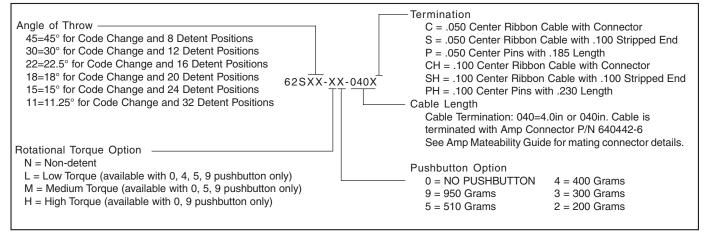
Strain Relief: Glass filled thermoplastic (.100 center cable versions only)

OPTIONS

Contact Gravhill for custom terminations, shaft and bushing configurations, rotational torque pushbutton force, and code output. Control

knobs are also available.

ORDERING INFORMATION



Encoder