
# DIP Switch (Piano Type) A6TR

## Low-profile Piano DIP Switches with a Standard Pitch of 2.54 mm for End-stackable Mounting.

- Low-profile design with a height of only 5 mm and a 2.54-mm pitch.
- Models available with 2, 4, 6, 8, or 10 poles.
- Gold-plated twin contacts with slide-type self-cleaning mechanism for high reliability.
- RoHS Compliant

#### **Application**

Mode setting of MPU Modem Controller of servo motor Coin changer Program controller



### **Ordering Information**

		Tube packaging	
		Short lever	Long lever
No. of poles	Quantity per tube	ALALALA EREERE	77777
2	95	A6TR-2101	A6TR-2104
4	47	A6TR-4101	A6TR-4104
6	31	A6TR-6101	A6TR-6104
8	23	A6TR-8101	A6TR-8104
10	18	A6TR-0101	A6TR-0104

Note: Order in multiples of the quantities given for each package.

### **Specifications**

#### **■** Characteristics

Switching capacity		25 mA at 24 VDC	
Minimum permissible load		10 μA at 3.5 VDC	
Contact resistance		200 m $\Omega$ max.	
Insulation resistance		100 M $\Omega$ min. (at 250 VDC)	
Dielectric strength		500 VAC for 1 min between terminals	
Operating force		30.5 to 795 gf (0.3 to 7.8 N)	
Vibration resistance	<b>Malfunction Durability</b>	10 to 55 Hz, 1.5-mm double amplitude	
Shock resistance	<b>Malfunction Durability</b>	300 m/s² min. (approx. 30G min.)	
Service life	Electrical	1,000 operations min.	
Ambient operating temperature		-20 to 70°C at 60% RH max. (with no icing or condensation)	
Ambient operating humidity		35% to 95% (at 5 to 35°C)	
Weight		0.25 g (2 poles), 0.50 g (4 poles), 0.76 g (6 poles), 1.02 g (8 poles), 1.28 g (10 poles)	

Note: Data shown are of initial value

#### **Dimensions**

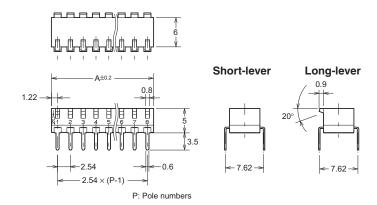
Note: 1. All units are in millimeters unless otherwise indicated.

2. Unless otherwise specified, a tolerance of  $\pm 0.4$  mm applies to all dimensions.

### ■ Through hole terminal Short lever / Long lever

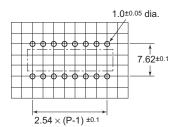
A6TR-□101 A6TR-□104





No. of poles	Model		Dimension A
	Short lever	Long lever	Dilliension A
2	A6TR-2101	A6TR-2104	4.98
4	A6TR-4101	A6TR-4104	10.06
6	A6TR-6101	A6TR-6104	15.14
8	A6TR-8101	A6TR-8104	20.22
10	A6TR-0101	A6TR-0104	25.30

### Mounting holes (top view)




P : Pole numbers

### Internal connections (top view)



#### OMRON





All sales are subject to Omron Electronic Components LLC standard terms and conditions of sale, which can be found at http://www.components.omron.com/components/web/webfiles.nsf/sales\_terms.html

**ALL DIMENSIONS SHOWN ARE IN MILLIMETERS.**To convert millimeters into inches, multiply by 0.03937. To convert grams into ounces, multiply by 0.03527.

## OMRON

**OMRON ELECTRONIC COMPONENTS LLC** 55 E. Commerce Drive, Suite B

Schaumburg, IL 60173

847-882-2288

Cat. No. X303-E-1

11/10

**OMRON ON-LINE** 

Global - http://www.omron.com USA - http://www.components.omron.com

Specifications subject to change without notice Printed in USA

DIP Switch (Piano Type) A6TR