
The product information in this catalog is for reference only. Please request the Engineering Drawing for the most current and accurate design information. All non-RoHS products have been discontinued, or will be discontinued soon. Please check the products status on the Hirose website RoHS search at www.hirose-connectors.com, or contact your Hirose sales representative.



Features

1. Pitch 3.5mm Miniature Type

This is a space saving miniature connector where the adjacent contact pitch is set to 3.5mm and the opposite length is set to 5mm double-row alignment.

2. Current Capacity Secures 7A

Despite miniature power connector, the current capacity 7A is secured using the AWG No.16 cable.

3. Box Type Header

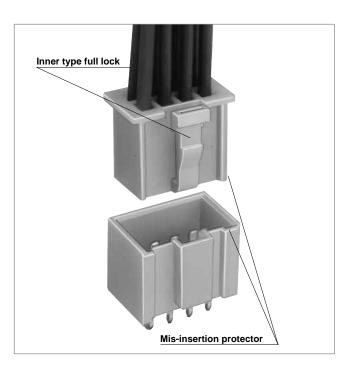
The box type header secures scoop-proof insertion, and perfectly prevents mis-insertion.

4. Inner Type Full Lock Adopted

Adopting the inner type full lock which the locking area is not exposed to the outside, the connector can be engaged under the high reliable and stable conditions.

Applications

Secondary power units for various equipment



The product information in this catalog is for reference only. Please request the Engineering Drawing for the most current and accurate design information. All non-Rol Monder's care see 3. Stratting to the figure of the engineering Drawing for the most current and accurate design information.

Product Specifications

Rating	Current rating (Note1)	Cable Size	AWG#16 : 7A AWG#18 : 6A AWG#20 : 5A AWG#22 : 4A	Operating Temperature Range Operating Moisture Range Storage Temperature Range	-30 to +85°C (Note2) 40 to 80% -10 to +60°C (Note3)
	Voltage rating		300V AC	Storage Moisture Range	40 to 70% (Note3)

	Standard Valu	ue Applicant to the UL CS	SA Safety Standard		A Safety Standard File No.
Rating	Current rating	Cable Size	AWG#16 to #18 : 6A AWG#20 to #22 : 4A	UL CSA	:E52653 :LR95109
	Voltage rating		30V AC		

Item	Specification	Condition
1. Insulation Resistance	1000M ohms min	500V DC
2. Withstanding voltage	No flashover or insulation breakdown.	1500V AC/1 minute
3. Contact Resistance	30m ohms max	100mA
4. Single Insertor/Extraction Force	0.4N(40gf) min., 4.9N(500gf) max.	Measured at the steel pin with $1.52 \times 0.76 \pm 0.002$ mm
5. Vibration	No electrical discontinuity of 1μ s or more	Frequency: 10 to 55 Hz, single amplitude of 0.75 mm, 2 hours in each of the 3 directions.
6. Humidity (Steady state)	Contact resistance: 30m ohms max.Insulation resistance: 1000M ohms min.	96 hours at temperature of $40\pm2^\circ$ C and humidity of 90% to 95%
7 Temperature Ovala	Contact resistance: 30m ohms max:Insulation resistance: 1000M ohms min.	(-55°C: 30 minutes → 5 to 35°C: 10 minutes
7. Temperature Cycle	Contact resistance: som onnis max.insulation resistance: Tooow onnis min.	85°C: 30 minutes → 5 to 35°C: 10 minutes) 5 cycles
8. Durability (Mating/un-mating)	Contact resistance: 30m ohms max.	Tin/tin-copper plated 30 cycles
0. Posistones to Soldering heat	No deformation of components officiating performance	Flow: 250℃ for 10 seconds
9. Resistance to Soldering heat	No deformation of components affecting performance.	Manual soldering: 300°C for 3 seconds

Note 1: The rated current will be changed according to applicable cable sizes. The header rating only is 7A.

Note 2: Includes temperature rise caused by current flow.

Note 3: The term "storage" refers to product stored for long period of time prior to mounting and use. Operating Temperature Range and Humidity range covers non conducting condition of installed connectors in storage, shipment or during transportation.

Note 4: Information contained in this catalog represents general requirements for this Series. Contact us for the drawings and specifications for a specific part number shown.

Material

Product	Part	Material	Treatment	Remarks
Crimping Socket	Insulator	Polyamide resin White (Natural)		UL94V-0
Crimping Contact for Socket	Contact	Phosphor bronze	Tin plated	
Din Haadar	Insulator	Polyamide resin	White (Natural)	UL94V-0
Pin Header	Contact	Brass	Tin-copper plated	

Ordering Information

Connector

<u>MDF6</u> - <u>*</u>	$\frac{DS}{6} - \frac{3.5}{6} \frac{C}{6}$
Series Name : MDF 6	Contact Pitch : 3.5mm
Number of Contacts : 4 to 20	S Contact type
Connector Type	C : Crimping socket
DS : Double row socket	DSA: Straight dip
DP : Double row pin header	DS : Right angle dip

Contact

MDF6 - <u>1618</u> <u>SCF</u>

-			
68.			

Applicable Cable Size	Packaging Type
1618 : AWG#16 to #18	SCF: Socket Contact, Reel
2022 : AWG#20 to #22	SC : Socket Contact, Bag

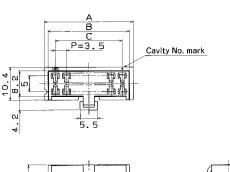
B134 IS Downloaded from Elcodis.com electronic components distributor The product information in this catalog is for reference only. Please request the Engineering Drawing for the most current and accurate design information. All non-RoHS products have been dispersively and the second state of the second states of

Double Row Socket



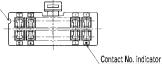
Photo: Connected State

					U	Init: mm
Part Number	CL No.	Number of Contacts	Α	В	С	RoHS
MDF6- 4DS-3.5C	547-0074-1	4	10.5	8.1	3.5	
MDF6- 6DS-3.5C	547-0075-4	6	14.0	11.6	7.0	
MDF6- 8DS-3.5C	547-0076-7	8	17.5	15.1	10.5	
MDF6-10DS-3.5C	547-0077-0	10	21.0	18.6	14.0	
MDF6-12DS-3.5C	547-0078-2	12	24.5	22.1	17.5	YES
MDF6-14DS-3.5C	547-0079-5	14	28.0	25.6	21.0	
MDF6-16DS-3.5C	547-0080-4	16	31.5	29.1	24.5	
MDF6-18DS-3.5C	547-0081-7	18	35.0	32.6	28.0	
MDF6-20DS-3.5C	547-0082-0	20	38.5	36.1	31.5	



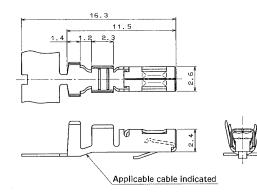


Polarity mark



Note: A packaging quantity is delivered by the bag unit (100 pcs.). If needed, please order the products per bag.

Socket Crimping contact



•Applicable Cable (Tin plating Annealed Copper Wire)

	Conductor Size (Wire construction)	Jacket Diameter
Ī	AWG #16 (26cores/0.254mm)	
Ī	AWG #18 (34cores/0.18 mm)	<i>φ</i> 2.5 to <i>φ</i> 2.0mm
	AWG #20 (21cores/0.18 mm)	
Ī	AWG #22 (17cores/0.16 mm)	<i>φ</i> 1.9 to <i>φ</i> 1.5mm

Note: If other cables are used instead of the applicable cable, please contact Hirose sales department.

•Recommended Cable

۰.

Strip Length

2.7 to 4.4mm

Part Number	CL No.	Applicab	le Cable	Packaging Type	Quantity	RoHS
Fait Nulliber	CLINO.	AWG Size	Jacket Diameter	r donaging rypo	Quantity	rtorite
MDF6-1618SCF	547-0070-0			Reel	5000	
MDF6-1618SC	547-0071-3	#16 to #18	2.5 to 2.0	Bag	100	N
MDF6-2022SCF	547-0072-6	#00.1 #00	4.0.4.5	Reel	5000	Yes
MDF6-2022SC	547-0073-9	#20 to #22	1.9 to 1.5	Bag	100	

UL1061, UL1007

● Applicable Crimping Tool

Туре	Part Number	CL No.	Applicable Contact
Main press unit	Main press unit CM105		
Applicator	AP105-MDF6-1618S	901-4512-4	MDF6-1618SCF
Applicator	AP105-MDF6-2022S	901-4513-7	MDF6-2022SCF
Manual Crimping Tool	MDF6-TA1618HC	550-0203-5	MDF6-1618SC
Manual Crimping Tool	MDF6-TA2022HC	550-0204-8	MDF6-2022SC
Extraction Tool	DF-C-PO(A)	550-0170-8	MDF6-***SC(F)

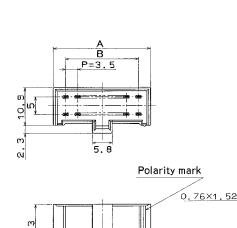
Note: If any trouble has occurred due to other tools, which are not designated by Hirose, Hirose won't guarantee any products.

The product information in this catalog is for reference only. Please request the Engineering Drawing for the most current and accurate design information. All non-Roll words to be a support of the second state of the second s

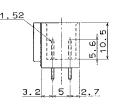
Double Row Pin Header: Straight Type



- •Board Hole Diameter : $\phi 1.3^{+0.1}_{0}$
- ●Applicable Board Thickness : 1.6±0.2



📙 🗆 O. 76



Part Number	CL No.	Number of Contacts	А	В	RoHS
MDF6- 4DP-3.5DSA(05)	547-0083-2-05	4	10.5	3.5	
MDF6- 6DP-3.5DSA(05)	547-0084-5-05	6	14	7	
MDF6- 8DP-3.5DSA(05)	547-0085-8-05	8	17.5	10.5	
MDF6-10DP-3.5DSA(05)	547-0086-0-05	10	21	14	
MDF6-12DP-3.5DSA(05)	547-0087-3-05	12	24.5	17.5	Yes
MDF6-14DP-3.5DSA(05)	547-0088-6-05	14	28	21	
MDF6-16DP-3.5DSA(05)	547-0089-9-05	16	31.5	24.5	
MDF6-18DP-3.5DSA(05)	547-0090-8-05	18	35	28	
MDF6-20DP-3.5DSA(05)	547-0091-0-05	20	38.5	31.5	

Unit: mm Cavity No. mark

ഗ

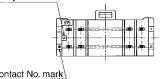
с.

11.3 3.5 5

ო

N.

Unit:



Note1: A packaging quantity is delivered by the bag unit (100 pcs.). If needed, please order the products per bag.

Double Row Pin Header: Right Angle Type



- •Board Hole Diameter : $\phi 1.3^{+0.1}_{0}$
- ●Applicable Board Thickness : 1.6±0.2

mm	
HS	
es	Contact No. mark

5.8

₩

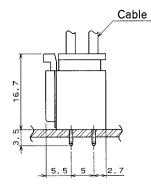
Polarity mark 0.76×1.52

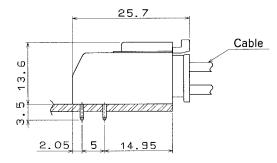
Part Number	CL No.	Number of Contacts	A	В	RoHS	
MDF6- 4DP-3.5DS(05)	547-0270-0-05	4	10.5	3.5		
MDF6- 6DP-3.5DS(05)	547-0271-2-05	6	14	7	Vaa	
MDF6- 8DP-3.5DS(05)	547-0272-5-05	8	17.5	10.5	Yes	
MDF6-10DP-3.5DS(05)	547-0273-8-05	10	21	14		

Note1: A packaging quantity is delivered by the bag unit (100 pcs.). If needed, please order the products per bag.

The product information in this catalog is for reference only. Please request the Engineering Drawing for the most current and accurate design information. All non-RoHS products have been dispersively and the state of the and the states of the states of

▲ Application Pattern





Precautions

1. Recommended Soldering Condition	Flow: 250°C for 10 seconds max.			
	Manual soldering: 300°C for 3 seconds max.			
2. Cleaning Condition	Refer to the "Nylon Connector Use Hand book".			
3. Connection Condition	Refer to the "Nylon Connector Use Hand book".			
4. Cautions	The color phase of this product is slightly different from that of the formed product according to			
	the manufacturing lot and future storage conditions, but the difference doesn't affect the			
	performance.			
5. Precations	Refer to the "Nylon Connector Use Hand book".			