MODEL 91 3/8" Diameter Single Turn **Cermet Trimming** Potentiometer



ELECTRICAL

10 to 2Meg
±20%
250 Vdc or rms not to exceed power rating
100mA or within rated power, whichever is less
0.5 at 70°C derating to 0 at 125°C
2 Ohms
174°
500 Vrms
1,000 Megohms
Essentially infinite
1% or 1 Ohm, whichever is greater

ENVIRONMENTAL

Temperature Coefficient, Maximum	±100ppm/°C
Operating Temperature Range	–55°C to +125°C
Thermal Shock	5 cycles, -55°C to +125°C (1% ΔRT, 1% ΔVR)
Moisture Resistance	Ten 24 hour cycles (1% Δ RT, IR 100 Megohms Min.)
Shock, 6ms Sawtooth	100G's (1% ΔRT, 1% ΔVR)
Vibration	20G's, 10 to 2,000 Hz (1% Δ RT, 1% Δ VR)
High Temperature Exposure	250 hours at 125°C (2% ΔRT, 2% ΔVR)
Rotational Life	200 cycles (3% Δ RT)
Load Life at 0.5 Watts	1,000 hours at 70°C (2% Δ RT)
Resistance to Solder Heat	260°C for 10 sec. (1% Δ RT)

MECHANICAL

Mechanical Stops	Solid
Stop Strength	12 ozin. (0.085 N-m)
Torque, Starting Maximum	5ozin. (0.042 N-m)
Weight, Nominal	.03 oz. (0.85 grams)
Specifications subject to change without notice.	

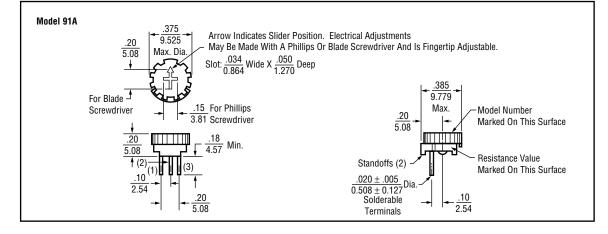


1-83

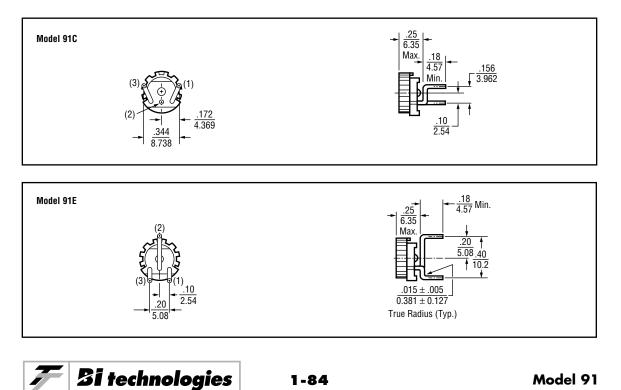
Model 91

1

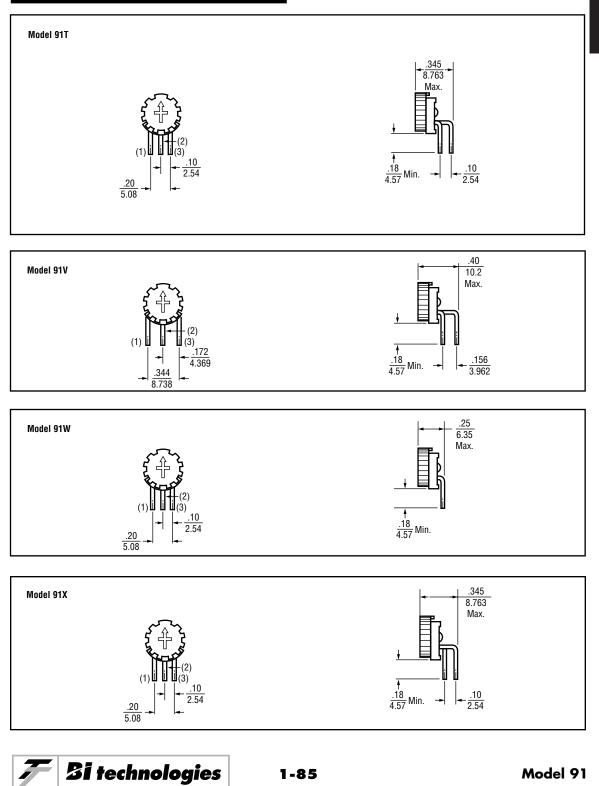
TOP ADJUSTMENT (Inch/mm)







SIDE ADJUSTMENT (Inch/mm)



1

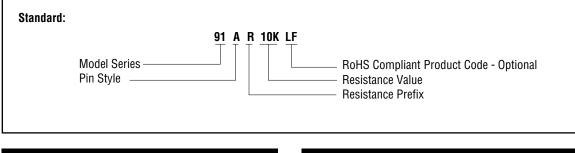
STANDARD RESISTANCE VALUES, OHMS

10	200	5K	50K	500K	
20	500	10K	100K	1Meg	
50	1K	20K	200K	2Meg	
100	2K	25K	250K		

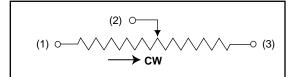
PACKAGING

Standard: Boxes Capacity = 100 Units

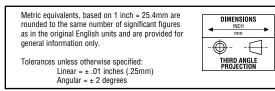
ORDERING INFORMATION



CIRCUIT DIAGRAM



NOTES





1-86

Model 91