

SAW Components

Data Sheet B7840





SAW ComponentsB7840Low-Loss Filter1575,42 MHz

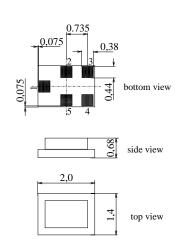
Data Sheet

Features

- Low loss RF filter for GPS receivers
- Unbalanced to balanced operation
- Low amplitude ripple
- Impedance transformation from 50 Ω to 100 Ω
- Package for Surface Mounted Technology (SMT)

Terminals

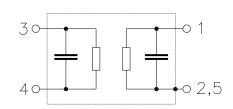
• Ni, gold-plated



Dimensions 2,0x1,4 mm², approx. weight 0,007 g

Pin configuration

1	Input, unbalanced
3, 4	Output, balanced
2, 5	Case ground



Туре	Ordering code	Marking and Package	Packing
		according to	according to
B7840	B39162-B7840-C710	C61157-A7-A82	F61074-V8151-Z000

Electrostatic Sensitive Device (ESD)

Maximum ratings

Operable temperature range	Т	- 40/+ 85	°C	
Storage temperature range	T _{stg}	- 40/+ 85	°C	
DC voltage	V _{DC}	3	V	
Source power		10	al Dura	8241525, 17102500 MHz
source 50 $\Omega, \mbox{ load 100 } \Omega$	Ps	5	dBm	elsewhere

2 Apr 25, 2003

2 , pr 20, 200

Chip Sized SAW Package



SAW Components						B7840
Low-Loss Filter					1575,4	2 MHz
Data Sheet						
Characteristics						
Operating temperature range: Terminating source impedance: Terminating load impedance:	Z _S		+85 °C 2 unbal. Ω bal.			
			min.	typ.	max.	
Nominal frequency		f _N	—	1575,42		MHz
Maximum insertion attenuation	1	α_{max}				
1574,42MHz	1576,42MHz*)	max	_	1,2	1,6	dB
1574,42MHz	1576,42 MHz		_	1,2	1,7	dB
Amplitude ripple in passband (р-р)	Δα				
1574,42MHz			_	0,1	0,3	dB
Output phase balance (φ(S ₃₁)–¢	$(S_{21})+180^{\circ})$					
1574,42MHz			-10	6	10	o
Output amplitude balance (S31/	(S ₂₁ I)					
1574,42MHz			-1,0	0,2	1,0	dB
Return loss						
1574,42 .	1576,42 MHz		11,0	21	—	dB
VSWR						
1574,42 .	1576,42 MHz			1,2	1,8	
Absolute attenuation		$\alpha_{ m rel}$				
100,0 MHz	960,0 MHz		40	48	—	dB
960,0 MHz	1425,0 MHz		35	42	—	dB
1425,0 MHz	1475,0 MHz		30	42	—	dB
1475,0 MHz	1515,0 MHz		20	32	—	dB
1515,0 MHz	1525,0 MHz		17	27	—	dB
1625,0 MHz	1635,0 MHz		12	30	—	dB
1635,0 MHz	1675,0 MHz		20	30	—	dB
1675,0 MHz	1750,0 MHz		30	34	—	dB
1750,0 MHz	1805,0 MHz		35	44	—	dB
1805,0 MHz	1980,0 MHz		40	47	—	dB
1980,0 MHz	2400,0 MHz		35	39	—	dB
2400,0 MHz	3155,0 MHz		40	52	—	dB
3155,0 MHz	6000,0 MHz		35	44	—	dB
						1

*) T_A= +25 °C

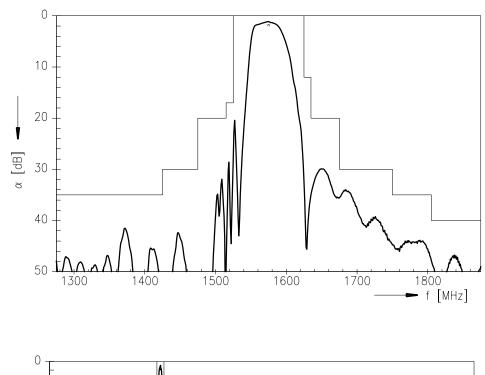
Apr 25, 2003

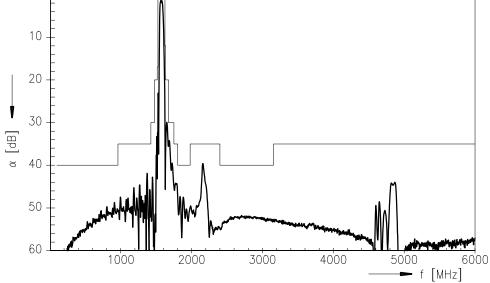


SAW Components	B7840
Low-Loss Filter	1575,42 MHz

Data Sheet

Transfer function





Apr 25, 2003

4



SAW Components	B7840
Low-Loss Filter	1575,42 MHz

Data Sheet

Published by EPCOS AG SAW MC WT, P.O. Box 80 17 09, 81617 Munich, GERMANY TEL ++49 89 636 09, FAX ++49 89 636 2 26 89

© EPCOS AG 2002. Reproduction, publication and dissemination of this brochure and the information contained therein without EPCOS' prior express consent is prohibited.

Purchase orders are subject to the General Conditions for the Supply of Products and Services of the Electrical and Electronics Industry recommended by the ZVEI (German Electrical and Electronic Manufacturers' Association), unless otherwise agreed.

This brochure replaces the previous edition.

For questions on technology, prices and delivery please contact the Sales Offices of EPCOS AG or the international Representatives.

Due to technical requirements components may contain dangerous substances. For information on the type in question please also contact one of our Sales Offices.

Apr 25, 2003