### Stacked Metallized PEN Film Chip Capacitor

## Type: **ECWU(X)**

Stacked metallized PEN film as dielectric with simple mold-less construction

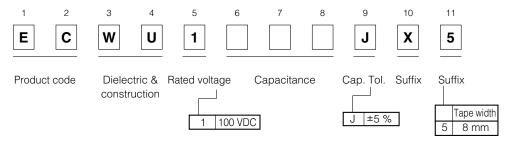
#### ■Features

- Small in size (minimum size 3.2 mm × 1.6 mm)
- ●85 °C, 85 %RH, W.V. × 1.0 for 500 hours
- For reflow soldering
- RoHS directive compliant

#### ■Recommended Applications

• General purpose (Coupling, By-pass)

#### ■Explanation of Part Numbers

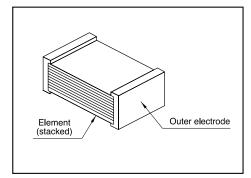


#### ■Specifications

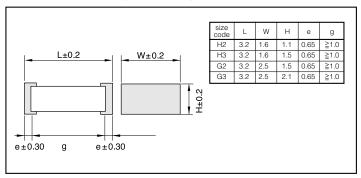
Category temp. range (Including temperature-rise on unit surface)	−55 °C to +105 °C
Rated voltage	100 VDC
Capacitance range	0.0010 μF to 0.010 μF (E12)
Capacitance tolerance	±5 % (J)
Withstand voltage	Between terminals : Rated volt. (VDC)×150 % 60 s
Dissipation factor ( $tan \delta$ )	tanδ≦1.0 % (20 °C, 1 kHz)
Insulation resistance (IR)	IR≧3000 MΩ (20 °C, 100 VDC, 60 s)
Soldering conditions	Reflow soldering: 240 °C max. and 60 s max. at more than 220 °C (Temp. at cap. surface) (Please consult us for Reflow 250 °C max product.)

<sup>\*</sup> In case of applying voltage in alternating current (50 Hz or 60 Hz sine wave) to a capacitor with DC rated voltage, please refer to the page of "Permissible voltage (R.M.S) in alternating current corresponding to DC rated voltage".

#### **■**Construction



#### ■Dimensions in mm (not to scale)



Design, Specifications are subject to change without notice. Ask factory for technical specifications before purchase and/or use Whenever a doubt about safety arises from this product, please inform us immediately for technical consultation without fail.

## **Panasonic**

# ■ Taping Specification for Automatic Mounting Refer to the page of taping specifications.

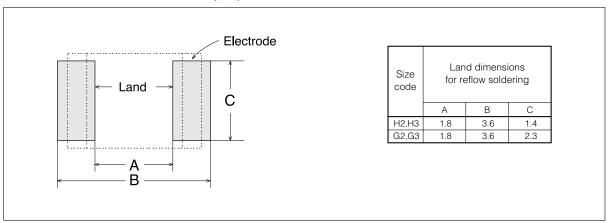
#### ■ Rating, Dimensions & Quantity/Reel

● Capacitance tolerance: ±5 %(J)

	Rated volt. 100 VDC						
Cap. (µF)	Part No	Dimensions (mm)			Code	Q'ty	
	Tail NO.	L	W	Н	Code	Q ty	
0.0010	ECWU1102JX5	3.2	1.6	1.1	H2		
0.0012	ECWU1122JX5	3.2	1.6	1.1	H2		
0.0015	ECWU1152JX5	3.2	1.6	1.1	H2	3000	
0.0018	ECWU1182JX5	3.2	1.6	1.1	H2	3000	
0.0022	ECWU1222JX5	3.2	1.6	1.1	H2		
0.0027	ECWU1272JX5	3.2	1.6	1.1	H2		
0.0033	ECWU1332JX5	3.2	1.6	1.5	НЗ		
0.0039	ECWU1392JX5	3.2	1.6	1.5	НЗ		
0.0047	ECWU1472JX5	3.2	1.6	1.5	НЗ		
0.0056	ECWU1562JX5	3.2	2.5	1.5	G2	2000	
0.0068	ECWU1682JX5	3.2	2.5	1.5	G2		
0.0082	ECWU1822JX5	3.2	2.5	2.1	G3		
0.010	ECWU1103JX5	3.2	2.5	2.1	G3		

cap.≥0.012 μF : Please use 100 VDC rating of ECWU(C)

#### ■Recommened for Land Dimensions (mm)



<sup>\*</sup> It is not warrantable that you can mount the capacitor without trouble under all the mounting condition when "Recommender for Land dimensions" is adopted.