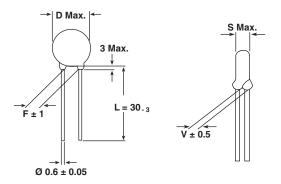
Vishay Draloric



BoHS

COMPLIANT

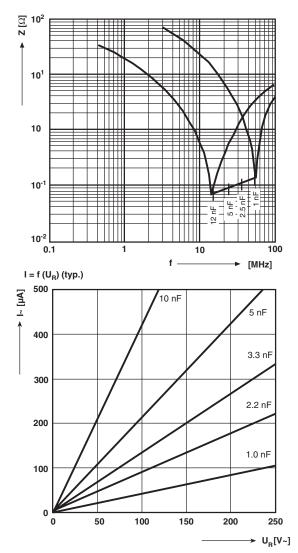
Ceramic AC Capacitors Class X1, 440 V_{AC}/Class Y2, 250 V_{AC}



• Dimensions in mm

Impedance (Z) as a function of frequency

(f) at $T_a = 20$ °C (average). Measurement with lead length 6 mm.



DESIGN:

Disc capacitors with epoxy coating

RATED VOLTAGE U_B:

(X1):	440 V _{AC} , 50 Hz (IEC 60384-14.2)
(Y2):	250 V _{AC} , 50 Hz (IEC 60384-14.2)
	250 V _{AC} , 60 Hz (UL1414, CSA C22.2)

DIELECTRIC STRENGTH BETWEEN LEADS:

Component test:

2500 V_{AC}, 50 Hz, 2 s, for parts with pitch \geq 7.5 mm As repeated test admissible only once with 2000 V_{AC}, 50 Hz, 2 s Random sampling test (destructive test): 1500 V_{AC} , 50 Hz, 60 s

DIELECTRIC STRENGTH OF BODY INSULATION:

2000 V_{AC}, 50 Hz, 60 s (destructive test)

DISSIPATION FACTOR tan δ :

 $\le 25 \bullet 10^{-3}$

INSULATION RESISTANCE Ris:

 \geq 6 • 10⁹ Ω

CATEGORY TEMPERATURE RANGE 9_A:

(- 40 to + 125) °C

CLIMATIC CATEGORY ACC. TO EN60068-1:

40/125/21

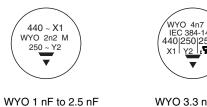
COATING:

Epoxy, dipped, insulating, flame retarding acc. to UL 94V-0

TAPING AND SPECIAL LEAD CONFIGURATIONS:

On request

MARKING (EXAMPLE):





WYO 3.3 nF to 12 nF

All approval marks are also shown on the label.



44

For technical questions contact: slcap@vishay.com



Ceramic AC Capacitors Class X1, 440 $V_{AC}/Class$ Y2, 250 V_{AC}

Vishay Draloric

ORDERING INFORMATION, CERAMIC X1 / Y2 CAPACITORS WYO							
CAPACITANCE (pF)	TOL. (%)	D x s (mm)	F ± 1* (mm)	d ± 0.05* (mm)	V ± 0.5* (mm)	ORDERING CODE	
1000		6.5 x 4.5					WYO102CMDDDKR
1500		8.0 x 4.5				WYO152CMDDCKR	
1800	± 20 %	8.0 x 4.5	5.0		1.4	WYO182CMDDDKR	
2200		9.0 x 4.5		0.6		WYO222 CMDDDKR	
2500		9.0 x 4.5				WYO252CMDDDKR	
3300		10.0 x 4.5				WYO332DCMDDDKR	
4700		12.0 x 4.5				WYO472□CM□□□KR	
5000		12.0 x 4.5				WYO502□CM□□□KR	
6800		17.0 x 4.5	7.5			WYO682□CM□□□KR	
8200		17.0 x 4.5				WYO822CMDDDKR	
0.010 μF		21.0 x 4.5				WYO103CMDDDKR	
0.012 μF		21.0 x 4.5				WYO123DCMDDDKR	

* Standard lead configuration, other lead spacing and diameter available on request.

ORDERING CODE					
	7th digit	Capacitance Tolerance	± 20 % = M		
	10th to 12th digit	Lead Configuration (see General Information)			
R	14th digit	RoHS Compliant Component			

APPROVALS							
	14 / 2 nd Issue (19 (1994) - Safety Te	93) incl. Am. 1 (1995 ests	i) - Safety Tests				
That approval	together with the CB	B Test Certificate substitu	ites the national appr	oval of the following	nations:		
Belgium	France	Italy	Austria	China	Japan	Spain	
Denmark	Greece	Luxembourg	Portugal	Singapore	Poland	United Kingdom	
Germany	Ireland	Netherlands	Sweden	Slovenia	Hungaria	Czech Republic	
Finland	Iceland	Norway	Switzerland	Korea	Israel		
Y2 - Capacitor: CB-Test Certificate: X1 - Capacitor: CB-Test Certificate: Minimum thickness of insulation: 0.4 m			DE-1-11476-A1 DE-1-11148-A1 nm	1 nF 12 nF 1 nF 12 nF	250 Vac 440 Vac	DE	
Underwriters La	aboratories Inc.						
UL 1414	Line-by-pass co	mponent		1 nF 12 nF	250 Vac	B <i>1</i> ,	
	Agency Files / L	icences	E 183 844 V1 S2			c RL us	
Canadian Stan	dards Association						
CSA C22.2	Line-by-pass co	mponent		1 nF 12 nF	250 Vac		
No 1-98	Agency Files / L	Agency Files / Licences		E 183 844 V1 S2		c RL us	

ORDERING INFORMATION							
<u>WYO</u>	<u>103</u>	M	<u>CM</u>	<u>CF0</u>	K	<u>R</u>	
SERIES	CAP. VALUE	TOLERANCE	RATED VOLTAGE	LEAD CONFIGURATION	INTERNAL CODE	RoHS COMPLIANT	

Document Number: 22202 Revision: 31-Jan-06 For technical questions contact: slcap@vishay.com



Vishay

Disclaimer

All product specifications and data are subject to change without notice.

Vishay Intertechnology, Inc., its affiliates, agents, and employees, and all persons acting on its or their behalf (collectively, "Vishay"), disclaim any and all liability for any errors, inaccuracies or incompleteness contained herein or in any other disclosure relating to any product.

Vishay disclaims any and all liability arising out of the use or application of any product described herein or of any information provided herein to the maximum extent permitted by law. The product specifications do not expand or otherwise modify Vishay's terms and conditions of purchase, including but not limited to the warranty expressed therein, which apply to these products.

No license, express or implied, by estoppel or otherwise, to any intellectual property rights is granted by this document or by any conduct of Vishay.

The products shown herein are not designed for use in medical, life-saving, or life-sustaining applications unless otherwise expressly indicated. Customers using or selling Vishay products not expressly indicated for use in such applications do so entirely at their own risk and agree to fully indemnify Vishay for any damages arising or resulting from such use or sale. Please contact authorized Vishay personnel to obtain written terms and conditions regarding products designed for such applications.

Product names and markings noted herein may be trademarks of their respective owners.