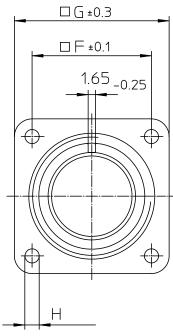
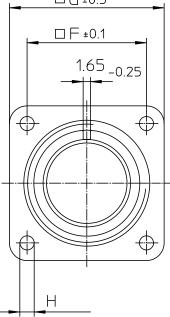
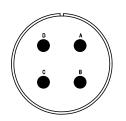


	D max.						
	1-						
NO.	BESCHREIBUNG / DESCRIPTION						
1	ISOLIERKÖRPER STIFT / INSULATOR PIN						
5	KONTAKTSTIFT/ CONTACT PIN						
8	DOSENGEHÄUSE / SHELL	7					







	Note: Due to an automatic nomenclature system, numbers generated may not be sequential.		all dimensions are in mm	drawing for	
Ī	Notiz: Durch ein automatisches Benennungssystem können Nummerierungen entstehen, die nicht fortläufend sind.		Dimensions without tolerance indications are general tolerances in acc. with DIN7168m		CUSTOMER
L	Nummenerungen entstenen, die nicht fortlaufend sind.			description CA3102E24-22P	
	Material Specification:		ITT	Box mounting receptacle	
	Shell Material: Aluminium alloy			g p	
ĺ	Shell Plating: Olive drab chromate coating over cadmium plating	ng	Engineered for life	0-14 0 ( B' ( 1 + 04 00	
Ī	Insulator Material: Neoprene		ITT CANNON GreatH D - 71384 Weinstadt/Germany	Solder Cup / Pin / Layout: 24-22	
	Contact Material: Copper alloy		© All rights reserved. Reproduction or issue to third in any form page page whatever is only penalthed with written authorization of ITT Carnon 1/11 and 1/1		sion
ı	Contact Plating: Hard silver		whatever is only permitted with written a	8. Feb 11	

MASSE / DIMENSIO

1 1/2-18NEF-2A

20.6

34.2 35.3 34.9 44.5 3.7

A
B
C
D
F