# **Surface Mount Fuses**

NANO<sup>2®</sup> Fuse > 250V/350V VAC/VDC Time Lag > 462 Series

#### **462 Series Fuse** RoHS









#### **Agency Approvals**

AGENCY	AGENCY FILE NUMBER	AMPERE RANGE
<b>P</b>	E67006	500mA - 4A
DE	40022235 40027839	1A, 1.6A, 3.15A, 4A 2A
M	5007679-1170-0040 / 88238	500mA - 5A

### **Electrical Characteristics for Series**

% of Ampere Rating	Opening Time		
125%	1 hour, Minimum		
200%	2 minutes, Maximum		
1000%	10 milliseconds, Minimum 100 milliseconds, Maximum		

#### **Description**

The 462 series Nano<sup>2®</sup> Surface Mount Fuse has time-lag current characteristics with interrupting ratings rated at 250V and 350V. It complies with IEC 60127-4 Universal Modular Fuse-Links.

#### **Features**

- Heat resistant plastic housing, UL 94 V-0
- Designed for line or low voltage applications
- Low voltage drop
- Internationally approved

- High pulse resistance
- Lead-free -- compatible with lead-free solders and higher temperature profiles
- Available in ratings of 500mA to 5A

### **Applications**

- Lighting ballast
- AC/DC adaptor primary protection
- Transformerless AC/DC converter circuit
- High DC voltage power distribution system

## **Electrical Specifications by Item**

Ampere Rating (A) Code	Max		Nominal Cold Nominal	Nom	Nom	Agency Approvals <sup>3</sup>				
		Voltage Rating (V) <sup>5</sup>	Interrupting Rating	Resistance Melti	Melting I²t (A²sec)	Voltage Drop (mV)	Power Dissipation (mW)	<b>.</b> 71	Ô <sup>V</sup> È	M
0.500	0500			0.2270	0.43	160	200	Χ		X
0.630	0630			0.1570	0.80	160	200	Χ		X
0.800	0800		100A @ 350VAC/VDC <sup>4</sup>	0.1300	1.40	160	250	Χ		X
1.00	1100			0.0867	2.70	140	250	X	X	X
1.25	1125			0.0602	5.20	130	250	X		X
1.60	1160	250	150A @	0.0443	9.70	130	280	Χ	X	X
2.00	1200		250VAC/VDC	0.0335	5.44	120	300	Χ	X	Р
2.50	1250			0.0278	8.00	120	450	X		Р
3.15	1315			0.0204	14.00	110	600	X	X	Р
4.00	1400			0.0158	21.00	110	800	Χ	X	Р
5.00	1500		150A @ 250VAC/VDC	0.0124	40.00	110	1000			Р

- Cold resistance measured at less than 10% of rated current at 23°C

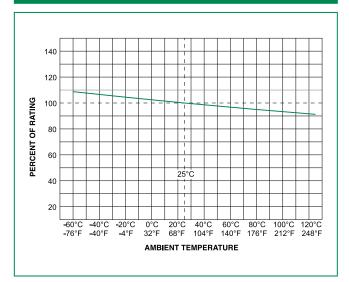
. Cold resistance measured at less than IU% of rated current at 23°C. Pt values slated for 8ms opening time Agency Approval Table Key: X = Approved or Certified, P = Pending UL Recognition - IR at 100A @ 350 VAC/VDC Rated at 350VAC/VDC per UL Recognition under UL248 (up to 4A only). Rated at 250VAC/VDC per VDE under IEC standard 60127-4. ©2009 Littelfuse, Inc.

If you have special electrical characteristic needs, please contact Littelfuse to discuss application specific options.

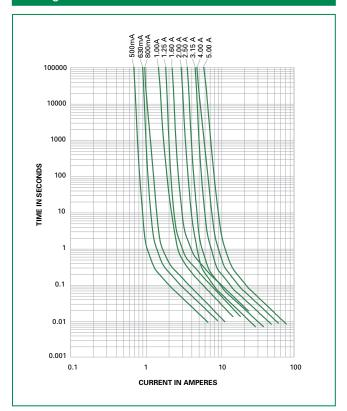
462 Series



### **Temperature Rerating Curve**

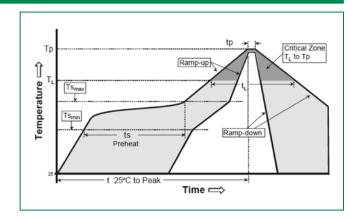


## **Average Time Current Curves**



# **Soldering Parameters**

Reflow Co	ndition	Pb – free assembly	
	-Temperature Min (T <sub>s(min)</sub> )	150°C	
Pre Heat	-Temperature Max (T <sub>s(max)</sub> )	200°C	
	-Time (Min to Max) (t <sub>s</sub> )	60 – 120 seconds	
Average R (T <sub>L</sub> ) to pea	amp-up Rate (Liquidus Temp k)	5°C/second max.	
T <sub>S(max)</sub> to T <sub>L</sub> - Ramp-up Rate		5°C/second max.	
D (1	-Temperature (T <sub>L</sub> ) (Liquidus)	217°C	
Reflow	-Temperature (t <sub>L</sub> )	60 - 90 seconds	
PeakTemperature (T <sub>P</sub> )		250 <sup>+0/-5</sup> °C	
Time within 5°C of actual peak Temperature (t <sub>p</sub> )		20 - 40 seconds	
Ramp-down Rate		5°C/second max.	
Time 25°C	to peakTemperature (T <sub>P</sub> )	8 minutes max.	
Do not exceed		260°C	



# **Surface Mount Fuses**

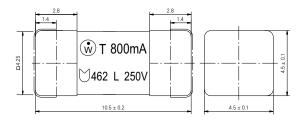
NANO<sup>2®</sup> Fuse > 250V/350V VAC/VDC Time Lag > 462 Series

#### **Product Characteristics**

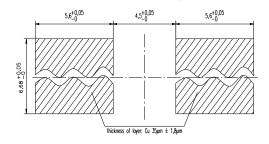
Materials	<b>Body:</b> Plastic UL 94 V-0 <b>Cap:</b> Tin-plated brass		
Product Marking	<b>Body:</b> Brand Logo, "T" for Time-Lag, Current Rating, L Voltage Rating, UMF logo		
Solderability	IEC 60068-2-58		
Reistance to Soldering Heat	IEC 60068-2-58		

Operating Temperature	-40°C to +85°C with proper derating	
Climatic Category	IEC60068-1, -2-1, -2-2, -2-78 (-40°C to +85°C / 21 days)	
Vibration	IEC60068-6 (24 cycles of 15 mins each, 1-60 Hz at 0.75mm amplitute, 60-2000 Hz at 10g acceleration)	
Moisture Sensitivity Level	Level 1 J-STD-020C	

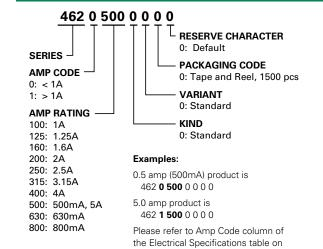
#### **Dimensions**



#### Recommended Pad Layout



## **Part Numbering System**



the first page of this document.

### **Packaging**

Packaging Option	Packaging Specification	Quantity	Quantity & Packaging Code
16mm Tape and Reel	IEC 60286, part 3	1500	0