Catalog: 1654001 Issue Date: 08.2010

Filtered Modular Jacks with Enhanced Performance

LC Series



UL Recognized CSA Certified









Shield 2 RJ11

Shield 1 RJ11

Shield 2 R.145

Shield RJ45

LC Series

- Chip capacitors provide enhanced filtering performance on each line
- Available with block or sleeve inductance
- Available with board grounded shield or spring fingered panel ground interface

Performance Data

Typical Insertion Loss

Line to ground (stop band) in 50 Ohm circuit

	Frequency – MHz						
Model	30	60	80	100	200	500	1000
S – Ferrite Sleeves	28	40	51	40	27	24	22
B – Ferrite Blocks	30	41	59	40	31	28	24

Line to line (pass band) in 50 Ohm circuit

	Frequency – MHz						
Model	2	5	10	30	50	70	100
S – Ferrite Sleeves	-	4	8	18	24	30	40
B – Ferrite Blocks	1	8	11	21	28	33	37

Model dimensions and PC board layout on pages 255-259

Specifications

Contacts:

Material: Phosphor Bronze
Plating: 50 microinches gold
Barrier underplating: 100 microinches nickel
Resistance:

Initial: 20 m Ω max. After 500 mating cycles: 30 m Ω max.

Capacitors:

Type: Monolithic ceramic chip Standard Value: 820 pF Standard Tolerance: ± 20%

Ferrites:

Housing Material:

Type: High resistivity, nickel zinc ceramic Sleeves: Single-aperture cylinders Block: Multi-aperture rectangular prism

Shield Material: Tin-plated copper alloy

Dielectric Withstanding Voltage:

Line to Line and Line to Ground: 1000 VAC for 60 seconds

Glass-filled polyester (UL94V-0)

Printed Circuit Board Retention:

Before soldering: 1 lb. minimum
After soldering: 20 lb. minimum

Available Part Numbers

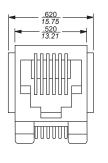
RJ11-2LC1-S	RJ11-6LC2-S
RJ11-2LC1-B	RJ11-6LC2-B
RJ11-2LC2-S	RJ45-6LC1-S
RJ11-2LC2-B	RJ45-6LC1-B
RJ11-4LC1-S	RJ45-6LC2-S
RJ11-4LC1-B	RJ45-6LC2-B
RJ11-4LC2-S	RJ45-8LC1-S
RJ11-4LC2-B	RJ45-8LC1-B
RJ11-6LC1-S	RJ45-8LC2-S
RJ11-6LC1-B	RJ45-8LC2-B

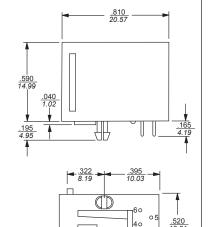
Model Dimensions

Corcom Product Guide

L, LC, LCT and X Series RJ Jack Dimensions

RJ11 - No Shield

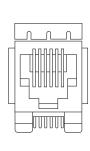


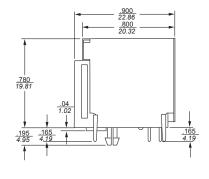


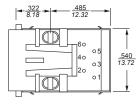
03

Part No.				
	RJ11-2L-S	RJ11-2L-B	RJ11-2X	
	RJ11-4L-S	RJ11-4L-S	RJ11-4X	
	RJ11-6L-S	RJ11-6L-S	RJ11-6X	

RJ11 - Style 2 Shield





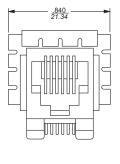


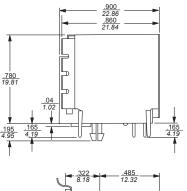
Catalog: 1654001

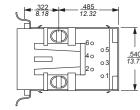
Issue Date: 08.2010

Part No.					
RJ11-2LC2-S	RJ11-2LC2-B	RJ11-4L2-S	RJ11-6L2-B		
RJ11-4LC2-S	RJ11-4LC2-B	RJ11-6L2-S	RJ11-6LCT2-S		
RJ11-6LC2-S	RJ11-6LC2-B	RJ11-4L2-B	RJ11-6LCT2-B		

RJ11 - Style 1 Shield

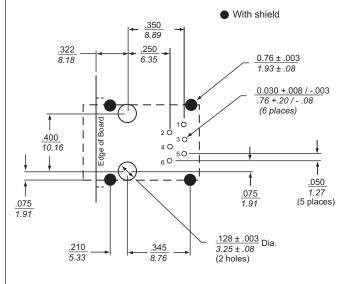






Part No.					
RJ11-2LC1-S	RJ11-2LC1-B	RJ11-4L1-S	RJ11-6L1-B		
RJ11-4LC1-S	RJ11-4LC1-B	RJ11-6L1-S	RJ11-6LCT1-S		
RJ11-6LC1-S	RJ11-6LC1-B	RJ11-4L1-B	RJ11-6LCT1-B		

RJ11 - PC Board Layout



For all RJ11 L, LC, LCT and X Series Models Shown from Component Side

All tolerances ± 0.010 [0.25] unless otherwise noted

255

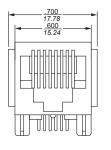


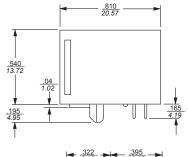
Catalog: 1654001 Issue Date: 08.2010

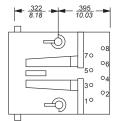
Model Dimensions (continued)

L, LC, LCT and X Series RJ Jack Dimensions (continued)

RJ45 - No Shield

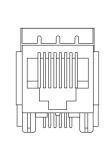


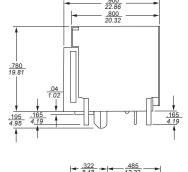


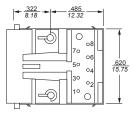


Part No. RJ45-8L-B RJ45-6X RJ45-8X

RJ45 - Style 2 Shield







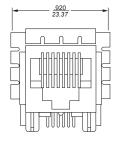
	Part	No.
RJ45-6LC2-S	RJ45-8LC2-S	RJ45-6LC2-E
RJ45-6L2-S	RJ45-8L2-S	RJ45-6L2-B

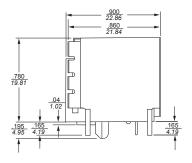
B RJ45-8LC2-B RJ45-6L2-B RJ45-8L2-B

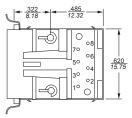
RJ45 - Style 1 Shield

RJ45-6L-S RJ45-8L-S

RJ45-6L-B



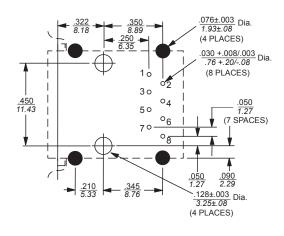




Part No.				
RJ45-6LC1-S	RJ45-8LC1-S	RJ45-6LC1-B		
RJ45-6L1-S	RJ45-8L1-S	RJ45-6L1-B		
RJ45-8LCT1-S	RJ45-8LCT1-B	RJ45-8LC1-B		
		RJ45-8L1-B		

RJ45 - PC Board Layout

RJ45-8LCT2-S RJ45-8LCT2-B



For all RJ45 L, LC, LCT and X Series Models Shown from Component Side

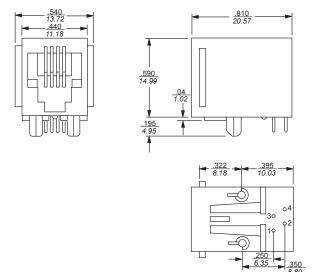
All tolerances ± 0.010 [0.25] unless otherwise noted

Catalog: 1654001 Issue Date: 08.2010

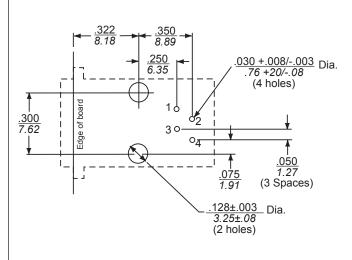
Model Dimensions (continued)

L, LC, LCT and X Series RJ Jack Dimensions (continued)

RJH - No Shield



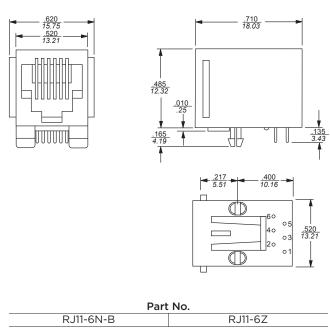
RJH - PC Board Layout



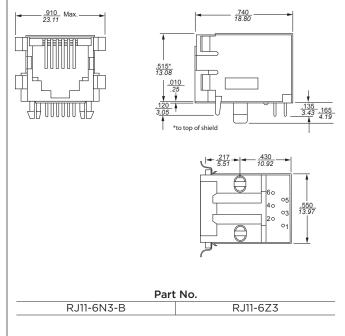
N and Z Series RJ Jack Dimensions

Part No. RJH-4-L-B

RJ11 - Low Profile, No Shield



RJ11 Low Profile, Style 3 Shield



All tolerances ± 0.010 [0.25] unless otherwise noted