Low Profile Filtered Modular Jacks

N Series



UL Recognized CSA Certified



Shield 3 RJ11



Catalog: 1654001

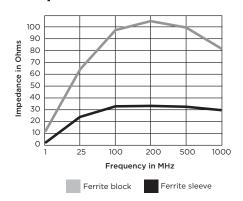
Issue Date: 08.2010

Shield 4 RJ45

N Series

- Low profile SignalSentry filtered jack
- Available with sleeve or block inductors
- Available unshielded or shielded with board grounded shield or spring fingered panel ground interface

Typical Impedance in Ohms





Unshielded Ferrite Block

Specifications

Contacts:

Material: Phosphor Bronze
Plating: 50 microinches gold
Barrier underplating: 100 microinches nickel
Resistance:

Initial: 20 m Ω max. After 500 mating cycles: 30 m Ω max.

Ferrites:

Type: High resistivity, nickel zinc ceramic Sleeves: Single-aperture cylinders Block: Multi-aperture rectangular prism

Shield Material: Tin-plated copper alloy

Housing Material: Black glass-filled polyamide
(STANYL TE250F3)

Dielectric Withstanding Voltage:

Line to Line and Line to Ground: 1000 VAC for

60 seconds

Printed Circuit Board Retention:

Before soldering: 1 lb. minimum
After soldering: 20 lb. minimum

Available Part Numbers

RJ11-6N-B	RJ45-8N-B	
	RJ45-8N-S	
RJ11-6N3-B	RJ45-8N3-B	
	RJ45-8N3-S	
RJ11-6N4-B	RJ45-8N4-B	
	RJ45-8N4-S	

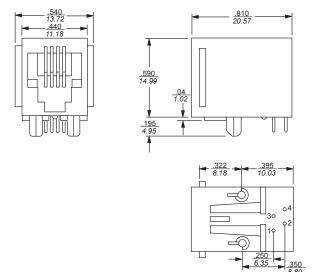
Model dimensions and PC board layout on pages 255-259

Catalog: 1654001 Issue Date: 08.2010

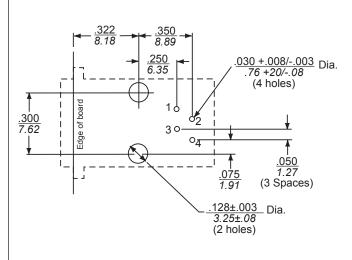
Model Dimensions (continued)

L, LC, LCT and X Series RJ Jack Dimensions (continued)

RJH - No Shield



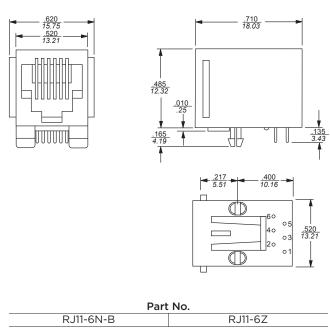
RJH - PC Board Layout



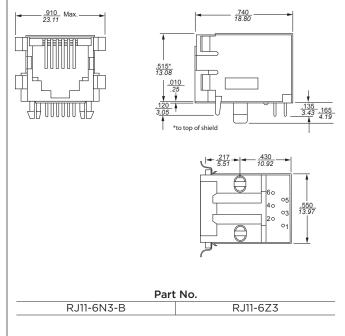
N and Z Series RJ Jack Dimensions

Part No. RJH-4-L-B

RJ11 - Low Profile, No Shield



RJ11 Low Profile, Style 3 Shield



All tolerances ± 0.010 [0.25] unless otherwise noted

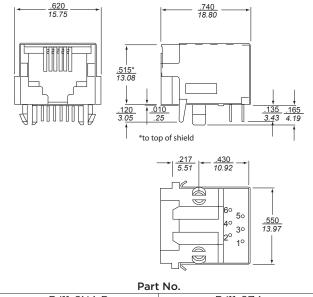


Catalog: 1654001 Issue Date: 08.2010

Model Dimensions (continued)

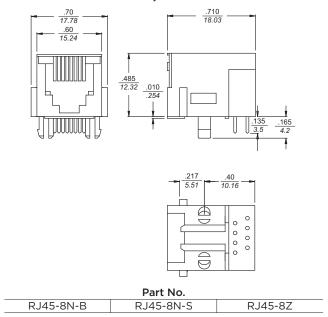
N and Z Series RJ Jack Dimensions (continued)

RJ11 Low Profile, Style 4 Shield

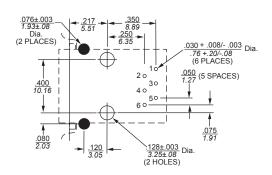


RJ11-6N4-B RJ11-6Z4

RJ45 - Low Profile, No Shield

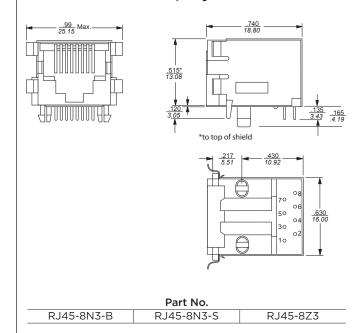


RJ11 Low Profile, PC Board Layout



For all RJ11 N and Z Series Models Shown from Component Side

RJ45 - Low Profile, Style 3 Shield



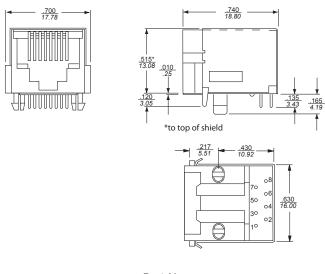
All tolerances ± 0.010 [0.25] unless otherwise noted

Catalog: 1654001 Issue Date: 08.2010

Model Dimensions (continued)

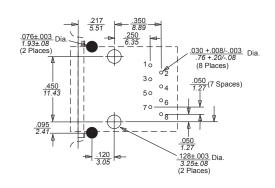
N and Z Series RJ Jack Dimensions (continued)

RJ45 Low Profile, Style 4 Shield



Part No.		
RJ45-8N4-B	RJ45-8N4-S	RJ45-8Z4

RJ45 Low Profile PC Board Layout



For all RJ45 N and Z Series Models Shown from Component Side

All tolerances ± 0.010 [0.25] unless otherwise noted