Round Single Pole Specialty Rocker Switches

Features/Benefits

- Round actuator and body
- Nice styling
- Multiple illuminated versions available
- IP65 splash proof rubber boot option



Typical Applications

- Appliances, small and large
- Office equipment
- Computers and peripherals
- Audio/Video equipment
- RoHS compliant



Specifications

CONTACT RATING:

UL: 16 AMPS @ 125 VAC, 10 AMPS @ 250 VAC. VDE μ T85: 16 AMPS @ 125 VAC, 10 AMPS @ 250 VAC. ELECTRICAL LIFE: 10,000 make and break cycles at full load. INSULATION RESISTANCE: $10^8 \Omega$ min.

DIELECTRIC STRENGTH: 1,500 VRMS @ sea level. OPERATING TEMPERATURE: -20°C to + 85°C

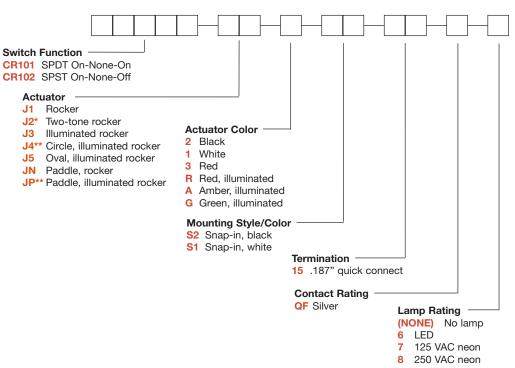
Materials

HOUSING AND ACTUATOR: 6/6 nylon (UL94V-2), matte finish. ILLUMINATED ACTUATOR: Polycarbonate, matte finish. CENTER CONTACTS: Silver plated, copper alloy. END CONTACTS: Silver plated AgSn02ln03. ALL TERMINALS: Silver plated, copper alloy.

NOTE: Specifications and materials listed above are for switches with standard options. For information on specific and custom switches, consult Customer Service Center

Build-A-Switch

To order, simply select desired option from each category and place in the appropriate box. Available options are shown and described on pages G-83 through G-85. For additional options not shown in catalog, consult Customer Service Center.



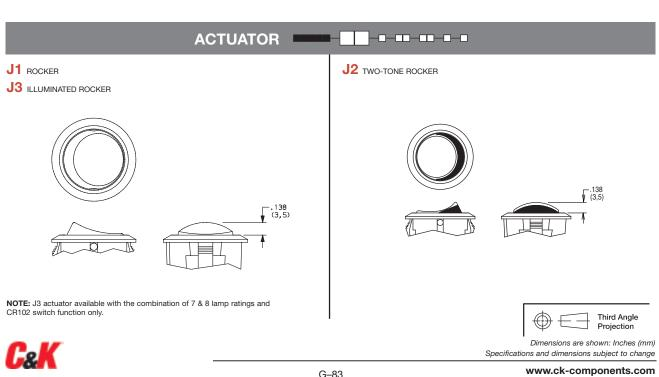
- Refer to table on page 84 for actuator options.
- VDE rating for JP: 10 A @ 125 VAC / 6 A at 250 VAC.

Dimensions are shown: Inches (mm) Specifications and dimensions subject to change

CR Series Round Single Pole Specialty Rocker Switches

SWITCH FUNCTION

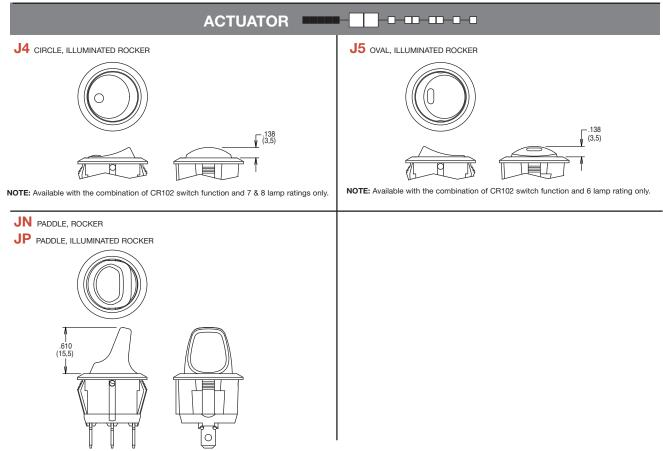
	<u> </u>	SWITCH FUNCTION			CONNECTED TERMINALS			
		Pos. 1 Pos. 2 Pos. 3		Pos. 1 Pos. 2 Pos. 3				
			4	4		4	4	
NO. POLES	MODEL NO.	C&K marking on opposite side		C&K marking on opposite side			SCHEMATIC	
	CR101	ON	NONE	ON	2-3		2-1	1 2 3
						N/A		OR For 7 & 8 Illuminated Versions
SP	CR102	ON	NONE	OFF				1 2 +
				3030 (0,8) (8, -280 (7,1)	.1)	.780 DIA. (ø19,8)	086 DIA.	





G

CR Series Round Single Pole Specialty Rocker Switches



NOTE: JP actuator available with the of CR102 switch function and 7 & 8 lamp ratings only

ACTUATOR COLOR

ACTUATOR	OPTION CODE	ACTUATOR COLOR		
	2	BLACK		
J1	1	WHITE		
	3	RED		
10 14	R	RED, ILLUMINATED		
J3, J4 J5, JP	Α	AMBER, ILLUMINATED		
J5, JP	G	GREEN, ILLUMINATED		

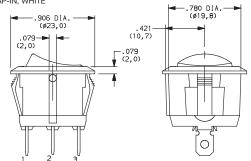
OPTION CODE	ACTUATOR COLOR		
	TOP	воттом	
1	WHITE	RED	
2	WHITE	BLACK	
3	RED	WHITE	
4	BLACK	WHTE	
5	BLACK	RED	

J2 actuator only

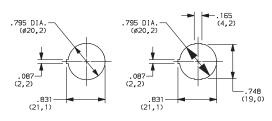
MOUNTING STYLE/COLOR



\$1 SNAP-IN, WHITE



PANEL MOUNTING





Dimensions are shown: Inches (mm) Specifications and dimensions subject to change



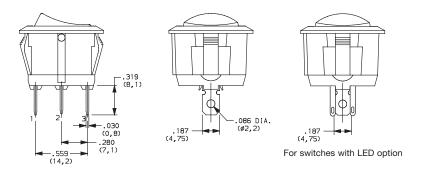
www.ck-components.com

Rocker

CR Series Round Single Pole Specialty Rocker Switches

TERMINATION

15 .187" QUICK CONNECT



CONTACT MATERIAL

OPTION CODE	CONTACT AND TERMINAL MATERIAL		RATINGS	RATINGS		
QF	SILVER	POWER	16 AMPS @ 125 VAC; 10 AMPS @ 250 VAC	₽ 2 2 2 2 3 2 3 2 3 2 3 3 3 3 3 3 3 3 3 3		

^{*} Note: See Technical Data section of this catalog for RoHS compliant and compatible definitions and specifications.

LAMP RATING

(NONE) NO LAMP

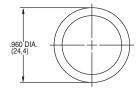
6 LED RATING @ 10 mA V_f=1.85V

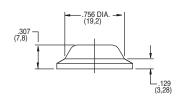
7 125 VAC 33kΩ NEON

8 250 VAC 150kΩ NEON

ACCESSORIES

377C00000 IP65 SPLASH PROOF RUBBER BOOT







Dimensions are shown: Inches (mm) Specifications and dimensions subject to change



