

Series 193 Data Sheet Side Actuated DIP Switch

Side Actuated, Surface Mount DIP Switches

Features

Optimized Mechanical Features

- Coplanarity: 0.1mm/.004" maximum
- Enclosed actuators shield contacts from foreign particles throughout life of switch
- Gull-wing terminal configuration
- Compatible with SMT assembly including IR and Vapor-phase (up to 260°C)
- SPST configuration,2 through 10 positions

Optimized Contact System

- Contact wiping action on make and break
- Integral terminal and contact locked into high temperature plastic base
- Lock-over-center design provides positive detent action
 Optimized active context design incorporating
- Optimized, active contact design incorporating dimple-to-flat surface wiping interface with high contact force

Materials

- Gold plated contacts for long-term contact corrosion resistance
- · Tin plated terminals for better solderability
- · UL 94V-0 plastics
- RoHS compliant

Electrical and Mechanical Specifications

Switch Function

SPST-2 through 10 positions

Switch Contact Resistance

50 milliohms maximum initial

100 milliohms maximum at end of life

Insulation Resistance

1,000 megohms minimum between insulated terminals

Dielectric Strength

500 VAC for 1 minute between adjacent switches

Nonswitching Rating


100 mA or 50 VDC maximum

Switch Capacitance

5.0 pF maximum between adjacent closed switches

Operating Temperature

–40°C to +85°C



Actuation Life

7,000 cycles switching 50 mA @ 24 VDC **Coplanarity**

Coplanarity of 0.1mm / .004" max

Allowable Solder Time

Up to 60 seconds at 260°C

Vibration

Per MIL-STD-202F, method 204D, condition B (.06" or 15G'S between 10 HZ to 2K HZ) with no contact inconsistencies greater than 1 microsecond

Shock

Per MIL-STD-202F, method 213B, condition A (50G'S) with no contact inconsistencies greater than 1 microsecond

Sealing

Bottom epoxy seal standard

Marking

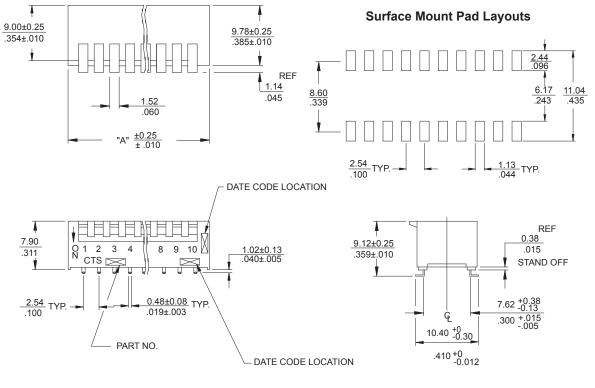
Special side or top marking available-consult CTS

Packaging

Standard : Anti-static tube packaging Optional : Tape and reel packaging

<u>1 - 2</u> CTS Electrocomponents

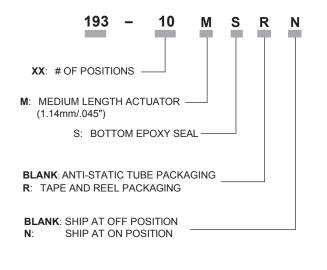
CTS SERIES 193



DIMENSION: mm inch

"A" Overall Dimensions		No. of Switch Positions	Part Number
7.26 /	.286	2	193–2MS
9.80 /	.386	3	193–3MS
12.34 /	.486	4	193–4MS
14.88 /	.586	5	193–5MS
17.42/	.686	6	193–6MS
19.96 /	.786	7	193–7MS
22.50 /	.886	8	193–8MS
25.04 /	.986	9	193–9MS
27.58 /	1.086	10	193–10MS

Ordering Information



2 - 2 CTS Electrocomponents © 2008 CTS Corporation. All rights reserved. Information subject to change.