
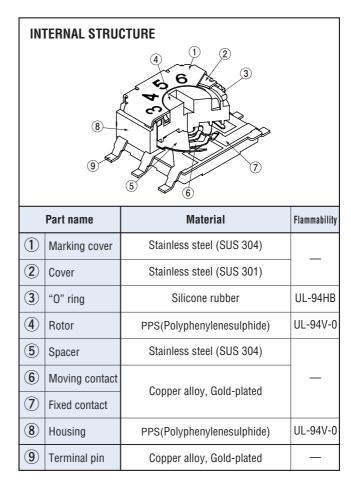
ROTARY CODED SWITCHES (SMD)

5H-7000

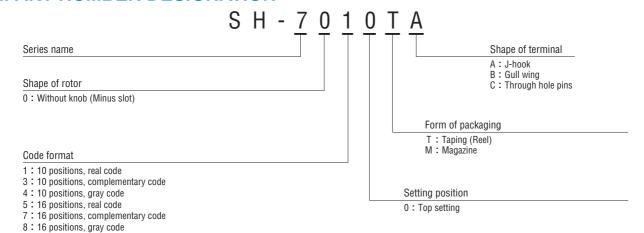


FEATURES

- RoHS compliant
- Center Common terminal pins location
- High digit visibility
- Gray code output available
- Washable



PART NUMBER DESIGNATION



% Please refer to the LIST OF PART NUMBERS when placing orders.

CODE FORMAT

No. of positions		16 positions																
"	No. of positions		10 positions															
Position		0	1	2	3	4	5	6	7	8	9	Α	В	С	D	Е	F	
	Real code	8									•	•	•	•	•	•	•	•
		4					•	•	•	•					•	•	•	•
		2			•	•			•	•			•	•			•	•
		1		•		•		•		•		•		•		•		•
	Complemen- tary code	8	•	•	•	•	•	•	•	•								
Code		4	•	•	•	•					•	•	•	•				
Coue		2	•	•			•	•			•	•			•	•		
		1	•		•		•		•		•		•		•		•	
	Gray code	8									•	•	•	•	•	•	•	•
		4					•	•	•	•	•	•	•	•				
		2			•	•	•	•					•	•	•	•		
		1		•	•			•	•			•	•			•	•	

…Contact closed

ILIST OF PART NUMBERS

Setting	Shape of	Shape of	Form of	Bina	ry coded dec	imal	Binary	Pieces in		
position	rotor	terminal	packaging	Real code	Complementary code	Gray code	Real code	Complementary code	Gray code	package
	Minus slot	J-hook A Gull wing B Through hole pins	Taping	SH-7010TA	SH-7030TA		SH-7050TA	SH-7070TA		500 pcs./reel
			Magazine	SH-7010MA	SH-7030MA		SH-7050MA	SH-7070MA		50 pcs./stick
Top setting			Taping	SH-7010TB	SH-7030TB	SH-7040TB	SH-7050TB	SH-7070TB	SH-7080TB	500 pcs./reel
Top setting			Magazine	SH-7010MB	SH-7030MB	SH-7040MB	SH-7050MB	SH-7070MB	SH-7080MB	50 pcs./stick
			Taping							
		C	Magazine	SH-7010MC	SH-7030MC		SH-7050MC	SH-7070MC		50 pcs./stick

STANDARD SPECIFICATIONS

Circuit type	BCD (Real code, Complementary code, Gray code) BCH (Real code, Complementary code, Gray code)		
Operating temperature range	−40 ~ 85 °C		
Storage temperature range	-40 ~ 105 °C (Gray code)		
Sealing	Washable by "O" ring		
Net weight	Approx. 0.38 g		

IELECTRICAL CHARACTERISTICS

Contact rating Non-switching Switching Minimum	DC50 V 100 mA DC5 V 100 mA DC20 mV 1 μA
Contact resistance	100 mΩ maximum
Insulation resistance	1000 MΩ (DC100 V) minimum
Dielectric strength	AC250 V, 60 s

 $[\]divideontimes$ Verify the above part numbers when placing orders.

Taping and magazine version can be supplied only in reel or stick unit.

MECHANICAL CHARACTERISTICS

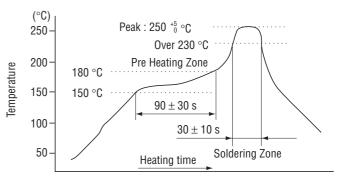
No. of positions	10, 16				
Adjustment torque	3 ~ 20 mN·m { 3~ 204 gf·cm} maximum				
Stepping angle	36° (10 positions) 22.5° (16 positions)				
Solderability	245 ± 3 °C, 2 ~ 3 s				
Soldering heat	Flow: 260 ± 3 °C as the temperature in a pot of molten solder, immersion from head of terminal to backside of board,5 ~ 6 s, two times maximum Reflow: Peak temperature 255 °C (Please refer to the profile below.)				
	Manual soldering : 350 ± 10 °C, 3 ~ 4 s				
Shear (adhesion)	5 N {0.51 kgf} 10 s				
Substrate bending	Width 90 mm, bend 3 mm, 5 s, 1 time				
Pull-off strength	5 N {0.51 kgf} 10s				

{ }: Reference only

IENVIRONMENTAL CHARACTERISTICS

Vibration	Amplitude 1.5 mm or Acceleration 98 m/s², 10-500-10 Hz, 3 directions for 2 h each
Shock	490 m/s², 11 ms 6 directions for 3 times each
Load life	10000 steps minimum, DC5 V, 100 mA
Humidity	40 °C, Relative humidity 90 ~ 95 %, 240 h
High temperature exposur	e 85 °C, 96 h 105 °C, 96 h (Gray code)
Low temperature exposure	–40 °C, 96 h
Thermal shock	$-40 \ (0.5 \ h) \sim 85 \ ^{\circ}\text{C} \ (\ 0.5 \ h\), 5 \ \text{cycles} \\ -40 \ (0.5 \ h) \sim 105 \ ^{\circ}\text{C} \ (\ 0.5 \ h\), 5 \ \text{cycles} \ (\text{Gray code})$

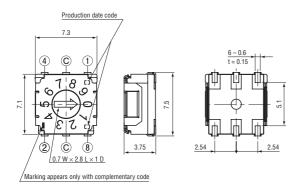
⟨Reflow profile for soldering heat evaluation⟩



リフロー回数:2回 Reflow: two times maximum

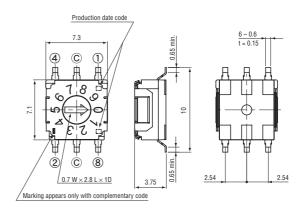
IOUTLINE DIMENSIONS

- SH-7010A (Real code)
- SH-7030A (Complementary code)



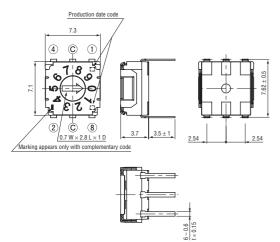
Unless otherwise specified, tolerance: \pm 0.3 (Unit: mm)

- SH-7010B (Real code)
- SH-7030B (Complementary code)

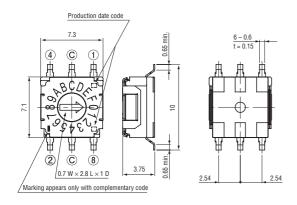


OUTLINE DIMENSIONS

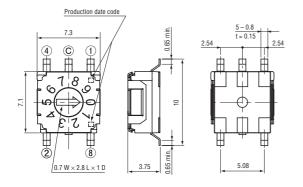
- SH-7010C (Real code)
- SH-7030C (Complementary code)



- SH-7050B (Real code)
- SH-7070B (Complementary code)

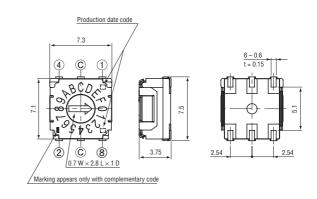


● SH-7040B (Gray code)

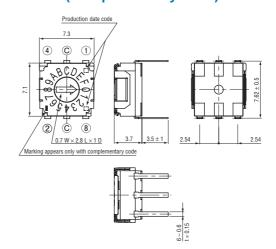


Unless otherwise specified, tolerance: \pm 0.3 (Unit: mm)

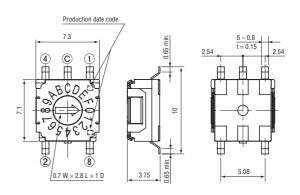
- SH-7050A (Real code)
- SH-7070A (Complementary code)



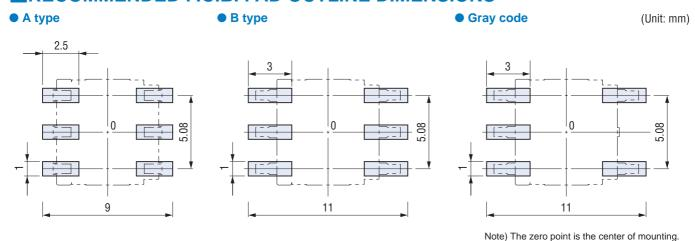
- SH-7050C (Real code)
- SH-7070C (Complementary code)



● SH-7080B (Gray code)



IRECOMMENDED P.C.B. PAD OUTLINE DIMENSIONS



ITERMINAL CONNECTION / P.C.B. THROUGH HOLE DIMENSIONS

(Unit: mm)

	Top setting (Through hold)						
Terminal pin layout (Bottom view)	Top setting (Through hole) Real code Complementary code						
P.C.B. dimensions (Bottom view)	2.54 ± 0.1 6 - \$\phi\$ 1 hole SH-7000 case						

PACKAGING SPECIFICATIONS

<Taping packaging specifications>

- Taping version is packaged in 500 pcs. per reel. Orders will be accepted for units of 500 pcs., i.e., 500, 1000, 1500, pcs., etc.
- Taping version is boxed with one reel (500 pcs.).

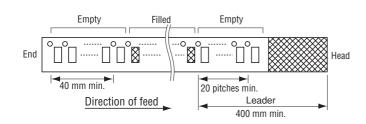
Maximum number of consecutive missing pieces = 2 Leader length and reel dimension are shown in the diagrams below:

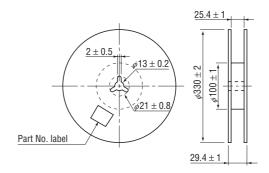
Embossed tape dimensions

Reel dimensions

(Unit: mm)

(Conforms to JIS C 0806-3) (In accordance with EIAJ ET-7200A)

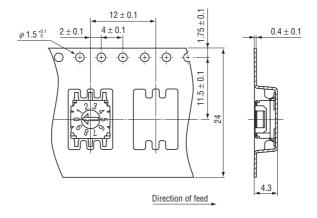




SH-70 □ 0TA

SH-70 □ 0TB

(Unit: mm)



PACKAGING SPECIFICATIONS

<Magazine packaging specifications>

• Please order the multiple numbers of the specific packing quantities.

Pieces in package: 50 pcs./stick

Magazine dimensions

(Unit:mm)

