



- PC Board Mountable Pressure Sensor
- 0-50 mV Output
- Voltage Excitation
- Gage, Absolute, and Differential
- Temperature Compensated

DESCRIPTION

The 1220 is a temperature compensated, piezoresistive silicon pressure sensor packaged in a dual-inline configuration and intended for cost sensitive applications where excellent performance and long-term stability are required.

When using the 1220 with a fixed voltage reference and current set resistor as shown in the application schematic, a span of 50mV and 1% interchangeability can be achieved. Integral temperature compensation is provided over a range of 0-50°C using laser-trimmed resistors. Gage, absolute, and differential pressure ranges from 0-2 psi to 0-100 psi are available. Multiple lead and tube configurations are available for specific applications.

Please refer to the 1220 1psi datasheet for low pressure applications. For current excitation, please refer to the Model 1210.

FEATURES

- Dual-in-Line Package
- 0°C to 50°C Compensated Temperature Range
- ±0.1% Non Linearity
- 1.0% Interchangeable Span (provided by current set resistor)
- Solid State Reliability

APPLICATIONS

- Medical Instruments
- Airspeed and Altitude Measurements
- Process Control
- Factory Automation
- Vacuum Measurement
- Handheld Calibrators

STANDARD RANGES

Range	psia	psid	psig
0 to 2		•	•
0 to 5	•	•	•
0 to 15	•	•	•
0 to 30	•	•	•
0 to 50	•	•	•
0 to 100	•	•	•



PERFORMANCE SPECIFICATIONS

Supply Voltage: See application schematic

Ambient Temperature: 25°C (unless otherwise specified)

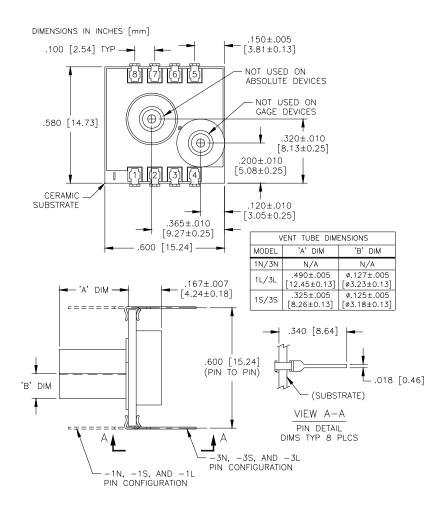
PARAMETERS	MIN	TYP	MAX	UNITS	NOTES		
Span	49.5	50	50.5	mV	1		
Zero Pressure Output	-2		2	mV	2		
Pressure Non Linearity	-0.1	±0.05	0.1	%Span			
Pressure Hysteresis	-0.05	±0.01	0.05	%Span			
Input & Output Resistance	2500	4400	6000	Ω			
Temperature Error – Span	-0.5	±0.3	0.5	%Span	3		
Temperature Error – Zero	-0.5	±0.1	0.5	%Span	3		
Thermal Hysteresis – Zero		±0.1		%Span	3		
Supply Voltage Reference		1.235		V	1		
Response Time (10% to 90%)		1.0		mS	4		
Output Noise (10Hz to 1kHz)		1.0		μV p-p			
Long Term Stability (Offset & Span)		±0.1		%Span	5		
Pressure Overload			3X	Rated	6		
Compensated Temperature	0		50	°C			
Operating Temperature	-40		+125	°C			
Storage Temperature	-50		+150	°C			
Weight			3	grams			
Solder Temperature	250°C Max 5 Se	ec.					
Media		Non-Corrosive Dry Gases Compatible with Silicon, Pyrex, RTV, Ceramic, Nickel, Gold, and Aluminum					

Notes

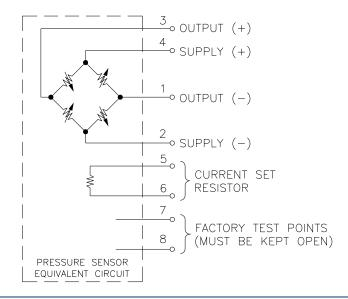
- 1. Refer to application schematic.
- Best fit straight line.
- 3. Maximum temperature error between 0°C and 50°C with respect to 25°C. For 2psi devices, Temperature Error -- Zero is ±1.25%.
- 4. For a zero-to-full scale pressure step change.
- 5. Long term stability over a one year period with constant voltage and temperature.
- 6. 2X maximum for 100 psi device. 20psi maximum for 2 and 5 psi devices.



DIMENSIONS

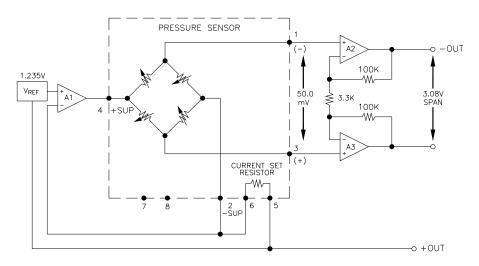


CONNECTIONS



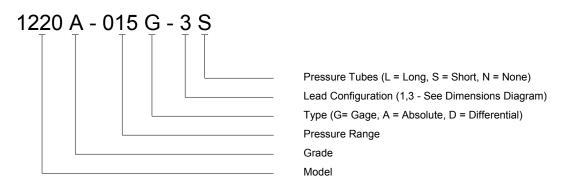


APPLICATION SCHEMATIC



APPLICATION SCHEMATIC

ORDERING INFORMATION



NORTH AMERICA

Measurement Specialties 45738 Northport Loop West Fremont, CA 94538 Tel: 1-800-767-1888

Fax: 1-510-498-1578

Sales: pfg.cs.amer@meas-spec.com

EUROPE

Measurement Specialties (Europe), Ltd.
26 Rue des Dames
78340 Les Clayes-sous-Bois, France

Tel: +33 (0) 130 79 33 00 Fax: +33 (0) 134 81 03 59

Sales: pfg.cs.emea@meas-spec.com

ASIA

Measurement Specialties (China), Ltd. No. 26 Langshan Road Shenzhen High-Tech Park (North) Nanshan District, Shenzhen 518107 China

Tel: +86 755 3330 5088 Fax: +86 755 3330 5099

Sales: pfg.cs.asia@meas-spec.com

The information in this sheet has been carefully reviewed and is believed to be accurate; however, no responsibility is assumed for inaccuracies. Furthermore, this information does not convey to the purchaser of such devices any license under the patent rights to the manufacturer. Measurement Specialties, Inc. reserves the right to make changes without further notice to any product herein. Measurement Specialties, Inc. makes no warranty, representation or guarantee regarding the suitability of its product for any particular purpose, nor does Measurement Specialties, Inc. assume any liability arising out of the application or use of any product or circuit and specifically disclaims any and all liability, including without limitation consequential or incidental damages. Typical parameters can and do vary in different applications. All operating parameters must be validated for each customer application by customer's technical experts. Measurement Specialties, Inc. does not convey any license under its patent rights nor the rights of others.