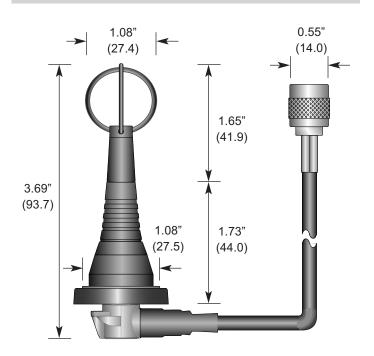
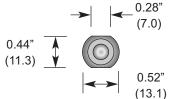



ANT-DB1-RMT-xxx DATA SHEET

Product Dimensions









Description



Designed for permanent mounting through a metal surface such as an automobile roof or trunk, this RMT antenna offers compact outstanding performance in a durable and futuristic housing. The antenna may be operated at either or both of two frequency bands. It is supplied with 14.1 feet (4.3m) of RG-58 cable and can be terminated in an FCC Part 15 compliant RP-SMA connector or a TNC connector.

⊘ Features

- Dual-band (860-960MHz and 1.8GHz)
- Compact & futuristic
- Through-hole mount
- Low VSWR
- Excellent performance
- Omni-directional pattern
- Fully weatherized
- **Durable construction**
- RP-SMA or TNC connector

Electrical Specifications

Freg. Bands. Band 1 860-960MHz

Band 2 1.8GHz

Bandwidth 200MHz Wavelength 1/4-wave

<1.5 typ. at center **VSWR**

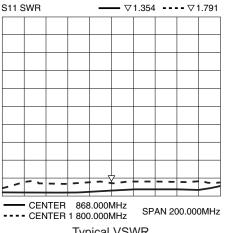
Impedance 50 ohms

RP-SMA or TNC Connector Cable 14.1' RG-58 coax

Ordering Information

- ANT-DB1-RMT-RPS (with RP-SMA connector)
- ANT-DB1-RMT-TNC (with TNC connector)

VSWR Graph



Typical VSWR

