

Specification

Model No. : FXP100

Part No. : **FXP100.07.0100A**

Product Name : Flexible WiMAX antenna

Features : High Efficiency Wide-Band Antenna

31*53*0.2mm

International Patent#: US 2009/0189825 A1

RoHS ✓



REVISION STATUS

Version	Date	Page	Revision Description	Prepared	Approved
01	20 November 2008	All	New release	Matthias John, AHFR	



1. Introduction

This flexible wideband WiMAX antenna has been designed by DIT Antenna High Frequency and Research Centre in Dublin, Ireland. Taoglas and DIT have developed this range of solutions following years of expertise and collaboration in design of high performance antennas.

1.1 Key Advantages

- 1. Highest efficiency in small size 31*53*0.2mm.
- 2. Flexible can be fitted to curved surfaces
- 3. Highly reliable and robust
- 4. Rectangular shape Easy to integrate. Other antenna designs come in irregular shapes and sizes making them hard to integrate.

2.0 Electrical Characteristics

No	Parameter	Specification					
1	Working Frequency	2100~4320MHz					
2	Dimensions	31*53*0.2mm					
3	VSWR	2 max (depends on the special environment)					
4	Polarization	Linear					
5	Impedance	50 Ω					
6	Operating Temperature	-40°C~+105°C					
7	Termination	Cu (Environmentally Friendly Pb Free)					

^{*} Actual Electrical value will depend on customer ground plane size



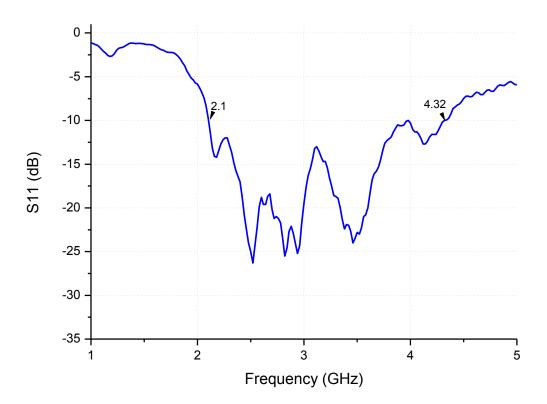
3.0 Key Antenna Performance Indicators

Measured in chamber

Gain (Ground Length: 33mm, Coax Cable Length: 150mm, UF-L Connector)

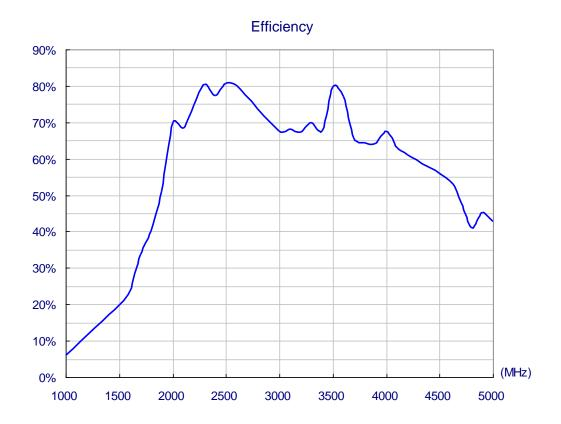
WiMAX Antenna peak gain parameter Summary												
Band (GHz)	2.1	2.3	2.5	2.7	2.9	3.1	3.3	3.5	3.7	3.9	4.1	4.3
Peak Gain (dBi)	1.2	1.9	2.1	2.5	2.6	3.2	2.1	1.3	1.5	1.2	1.5	2.6

Measured S11



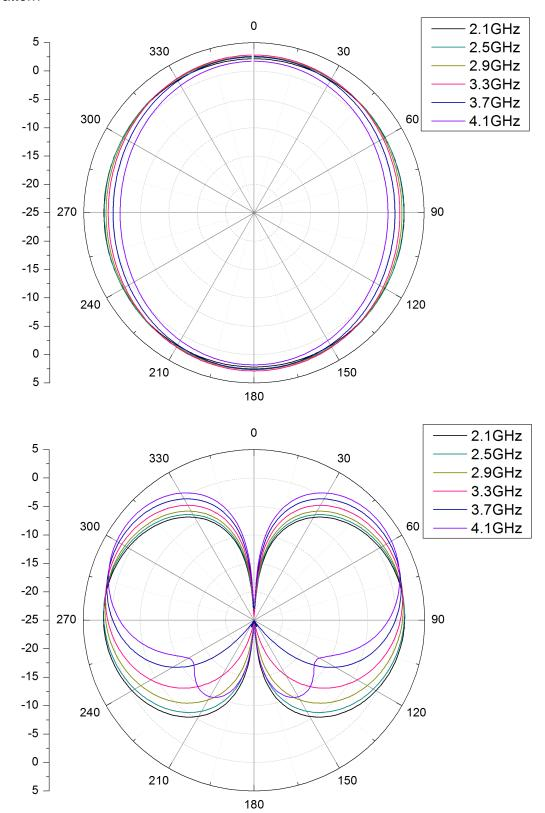


Radiation Efficiency



taoglas

Radiation Pattern



© All Rights Reserved - International Patent Pending Taoglas Limited, Unit 3 Enniscorthy Technology Centre, Enniscorthy, Co. Wexford, Ireland www.taoglas.com



4.0 Drawings


4.1 Shape and Dimensions

31 mm



Antenna only



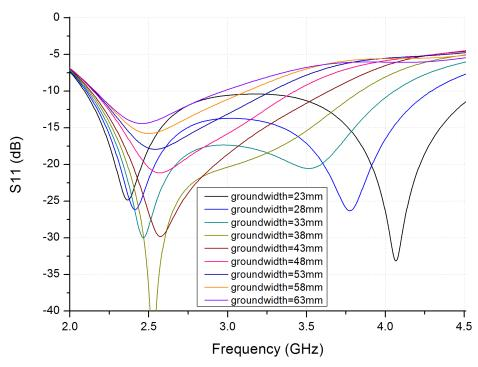


on 31x33mm Ground plane

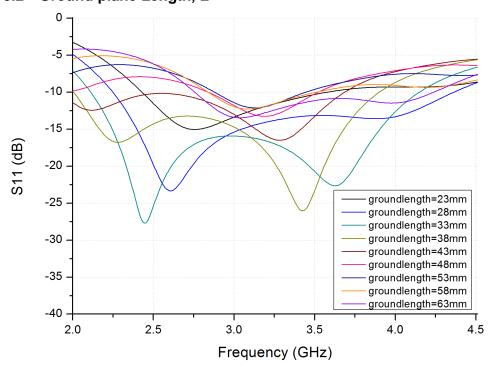


5.0 Sensitivity to Ground plane Dimensions (Simulation)

5.1 Ground plane Width W



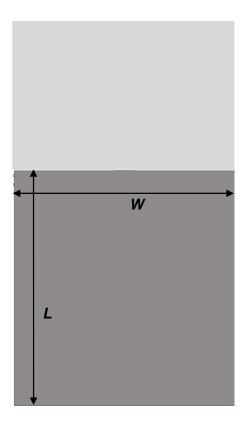
5.2 Ground plane Length, L



© All Rights Reserved - International Patent Pending Taoglas Limited, Unit 3 Enniscorthy Technology Centre, Enniscorthy, Co. Wexford, Ireland www.taoglas.com

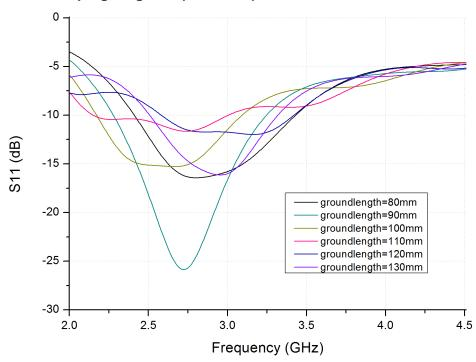


5.3 Handset Ground plane, 45mm × 110mm

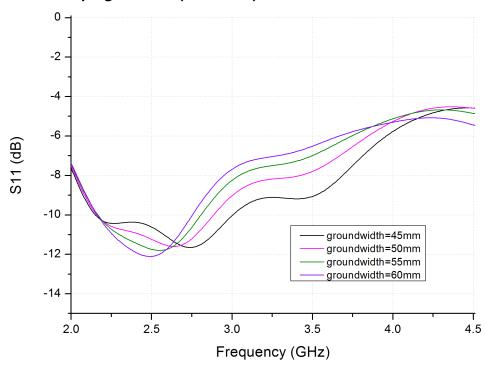




5.3.1 Sweeping length L, (W=45mm)



5.3.2 Sweeping width W(L=110mm)



© All Rights Reserved - International Patent Pending Taoglas Limited, Unit 3 Enniscorthy Technology Centre, Enniscorthy, Co. Wexford, Ireland www.taoglas.com