

Type SBC (Square Ceramic) Series



This range of Power Wirewound Resistors are wound on continuous glass fibre elements or have a ceramic core depending on resistance value. The element is housed in a ceramic case and sealed with an inorganic silica filler. Their construction gives a resistor with high insulation resistance and low surface temperature, capable of withstanding high overload currents. These resistors are ideally suited to a variety of applications within industrial and commercial environments, where performance and reliability are of prime importance. Applications include fan force ovens, cooker hoods, power supplies and triac based speed controls. Custom Design Variants in value and style are welcomed.

Key Features

- Up to 17 Watts
- Fusible Styles
- Vertical or Axial
- Non Flammable
- Special Solvent Resistance
- Customer Specials Invited
- Widely Available from Distribution

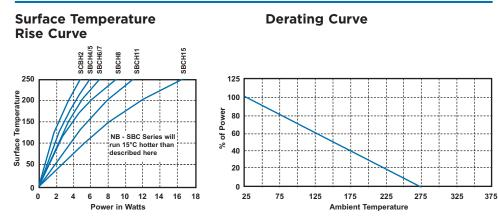
Type SBC (Square Ceramic) Series

Characteristics -Electrical

Resistance Values:	Series E24 5% E12 10% (see tables for value limits per style)
Resistance Tolerance:	±5% ±10%
Maximum Continuous Voltage:	√P x R
Load Life:	ΔR <±3% 1000 hours at 70°C
Power Rating:	See Surface Temperature Curve (below)

Characteristics -Environmental and Mechanical

Temperature Coefficient of Resistance:	200ppm/°C (400ppm/°C below 18R)			
Resistance to Solder Heat:	ΔR < 0.2% (350°C for 2.5 seconds)			
Voltage Coefficient of Resistance:	Negligible			
Operating Temperature Range:	-55°C to +350°C			
Load Stability:	$\Delta R < 5\%$ (full load at 70°C for 1000 hours)			
Long Term Damp Heat:	$\Delta R < 0.2\%$ (21 days at 40°C for 93% humidity)			
Shelf Life:	ΔR < 1.0% (per 12 months)			
Insulation Resistance:	> 10000M			
Dielectric Strength:	2000V RMS			
Lead Material:	Steel - Solder coat			
Marking:	Legend mark, Manufacturer name, type, ohmic value and tolerance.			



Type SBC - SBCH (Axial Power Resistor)

We offer three ceramic profiles for the main wattage sizes. These are for additional heat dissipation and vertical mounting of resistors. The suffix for each style is as follows:-

SBC Standard SBCH 4

SBCH 4/5/6/7



SBCH 8/11/15

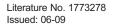
Type SBCHE (For Vertical Mounting)

0

We offer SBCHE Styles with one lengthened lead for vertical mounting. See additional hardware on last page.



One Lead Length 20mm longer than case length. Supplied with one longer lead wrapped back in flute in ceramic.



Dimensions are shown for reference purposes only.

Dimensions are in millimetres unless otherwise specified.

Specifications subject to change.

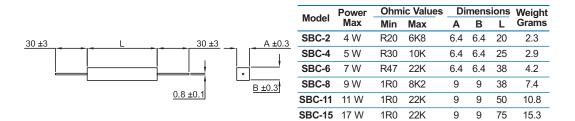
tycoelectronics.com passives.tycoelectronics.com



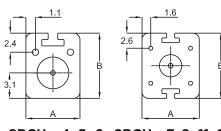


Type SBC (Square Ceramic) Series

Type SBC - (No Flutes in Ceramic)



Type SBCH - (Flutes in Ceramic)

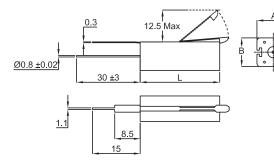


Model	Power	Ohmic Values		Dimensions			Weight	
wodel	Max	Min	Max	Α	в	L	Grams	
SBCH-4	4 W	R20	6K8	7	8	20	2.2	
SBCH-5	5 W	R30	10K	7	8	25	3.5	
SBCH-6	7 W	R47	22K	7	8	38	5.0	
SBCH-7	7 W	R33	10K	9	10	25	6.0	
SBCH-8	9 W	1R0	8K2	9	10	38	8.0	
SBCH-11	I 11 W	1R0	22K	9	10	50	10.0	
SBCH-1	5 17 W	1R0	22K	9	10	75	15.0	

SBCH - 4, 5, 6 SBCH - 7, 8, 11, 15

L = Length of Ceramic Section

Type SBCLF - (Externally Fused Style)



Model	Power	Ohmic	Values	Dimensions		
	Max	Min	Max	Α	в	L
SBCLF-4	4 W	2R2	2K2	10	9	25
SBCLF-5	5.5 W	2R2	5K6	10	9	38
SBCLF-7	7 W	3R3	8K2	10	9	50
SBCLF-10	10 W	4R7	12K	10	9	75
Solder for fuse is SnPb 60:40						

Type SBCV - (Vertical Mount Style)



Model	Power Max	Ohm	Ohmic Values		Dimensions		
		Min	Max	Α	В	L	
SBCV-6	7 W	R47	22K	9	10	25	
SBCV-8	9 W	1R0	8K2	9	10	38	
SBCV-11	11 W	1R0	22K	9	10	50	
SBCV-15	17 W	1R0	22K	9	10	75	
					-		

Lead drawn through hole in ceramic

Literature No. 1773278 Issued: 06-09 Dimensions are shown for reference purposes only.

Dimensions are in millimetres unless otherwise specified. Specifications subject to change.

tycoelectronics.com passives.tycoelectronics.com

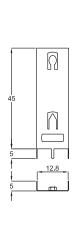


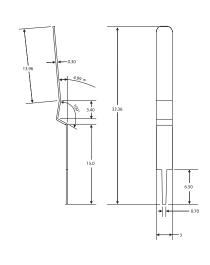
High Power Resistor



Type SBC (Square Ceramic) Series

Accessories



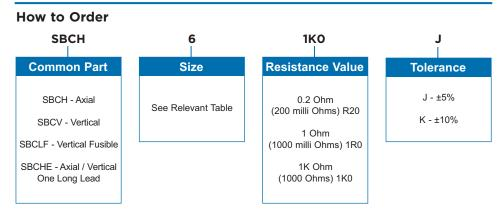


This device is used with models SBCV.

Order LC1 Support.

These can be used with SBCH/SBCV models.

Order BCV Support Pillar.



N.B. All resistors are supplied with arklone proof seal

Dimensions are in millimetres unless otherwise specified.