PANDUIT®



Kits for the MRO and Construction Markets

INDEX: SA-EL03CB02A	PAGE
PAN-TERM® Terminal Kits PAN-TERM Terminal Plastic Kit Boxes PAN-TERM Terminal Steel Kit Boxes Industrial Maintenance Steel Kit Boxes Steel Kit Storage Slide Racks	3 4 4 - 5
P-CONN ™ Screw-On Wire Connector Kit P-CONN Screw-On Wire Connector Plastic Kit	
PAN-STEEL™ Stainless Steel Cable Tie Kit PAN-STEEL Cable Tie Plastic Kit Box	-
PAN-TY® Cable Tie Kits PAN-TY Cable Tie Plastic Kit Boxes PAN-TY Cable Tie Accessories Steel Kit Box PAN-TY Cable Tie and PAN-TERM Terminal Steel Kit Box	6 7
PANDUIT Heat Shrink Tubing Heat Shrink Tubing Plastic Kit Boxes Thick Wall Heat Shrink Standard Packages -	8
Lockout Kits	10-11 10 10 11



2

PANDUIT® Lockout Kits

PANDUIT Lockout Kits (Continued)

Electrician's Lockout Kit



h SL-MLD	electrical sources. Multiple Lockout Device
SL-MLD	
SL-WS	Wall Switch Lockout
SL-CB	Circuit Breaker Lockout
SL-P	Plug Lockout
ich	
S	L-CB L-P

Power and Panel Distribution Lockout Kit



	PSL-KT-P	PWR Contents
Designed t	o be mounted close to power	and distribution panel boards
	1	Each
Screwdriv	er	PSL-MLD Multiple Lockout Device
PSL-STAT	ION Metal Wall Mount	PSL-P Plug Lockout
	Cabinet	
	2	Each
PSL-5RED	-LS Long Shackle Padlocks	PSL-CBL Molded Case/ Enclosed
	w/Red Labels	Systems Circuit Breaker Lockouts
PSL-CB	Circuit Breaker Lockouts	PSL-CBIL Circuit Breaker Lockouts
	2	5 Each
PVT-23-	Q Safety Tags, Legend: DO N	NOT OPERATE-ELECTRICIANS AT WORK

Order the number of kits required.

All PANDUIT electrical products are warranted to be free from defects in material and workmanning at the time of sale but our deligation under this warranty is in the sale of the sale of

whatsoever in connection therewith.
This warranty is made in lieu of and excludes all other warranties, expressed or implied. THE IMPLIED WARRANTIES OF MERCHANTABILITY AND FITNESS FOR

A PARTICULAR USE ARE SPECIFICALLY EXCLUDED. Neither seller nor manufacturer shall be liable for any other injury, loss or damage, whether direct or consequentia, traing out of the use of, or the inability to use, the product. The information contained in this literature is based on our experience to date and is believed to be realiselle. It is intended as a guide for use by persons having technical skill at their own discretion and risk. We do not guarantee slovable results or assume any liablity in connection with its use. Dimensions contained herein are for reference purposes only for specific dimensional requirements consult the recommendation to infringe only admin an all-care to openial under, or a recommendation to infringe any existing patients. This supersocke and voids all previous literature, etc.

PANDUIT® Lockout Kits

PANDUIT Lockout Kits

- These kits provide fundamental lockout/tagout products conveniently stored in a sturdy plastic box or pouch for easy access
- · Each kit contains instructions

MRO Lockout Kit



	PSL-KT-MR	OA Contents	
For Mainter	nance Departments who must lockout a	variety of electr	rical and mechanical energy sources.
	1 Each		2 Each
Screwdrive		PSL-WS	Wall Switch Lockouts
PSL-BX	Carrying Case	PSL-CB	Circuit Breaker Lockouts
PSL-MLD	Multiple Lockout Device	PSL-P	Plug Lockouts
PSL-V4RE	D Gate Valve Lockout - 5.0" (127mm)		3 Each
PSL-V2RE	D Gate Valve Lockout -2.5" (64mm)	PSL-5RED-LS	Long Shackle Padlocks w/Red
PSL-BV2			Labels
PSL-CL110	110V Plug Lockout		10 Each
		PVT-44	Safety Tags, Legend: DO NOT
			OPERATE-MAINTENANCE DEPT.

· Choose from 4 Lockout Kits: MRO Kit,

Contractor Kit, Electrician's Kit and Power and Panel Distribution Lockout Kit

Contractor Lockout Kit



	PSL-KT-	CONA Content	s
	ctrical Contractor to identify personn cout capability for many projects.	iel working on a pi	oject required to be locked out and
	1 Each		3 Each
Screwdrive	r	PSL-5RED-L	S Long Shackle Padlocks
PSL-KT	Carrying Case		w/Red Labels
PSL-1A	Lockout Hasp - 1.0" (25mm) Jaw Diameter	PSL-5RED	Standard Shackle Padlocks w/ Red Labels
PSL-MLD	Multiple Lockout Device	PSL-WS PSL-CB	Wall Switch Lockouts Circuit Breaker Lockouts
		PSL-P	Plug Lockouts
PVT-	98 Safety Tags, Legend: EQUIPME	15 Each NT LOCKED OUT	BY Name, Dept., Date & Time

PANDUIT® Terminal and Wire Connector Plastic Kit Boxes

- · Inexpensive kits available with non-insulated and insulated terminals
- Rugged polypropylene material
- Positive latch prevents accidental opening
- Once top is closed, terminals remain in their compartments



KP-1075 Kit Box



20 Each	10 Eac	:h	5 Each
PV18-8R	PV10-8R	BSV18X	JN418-212
PV18-6F	PV10-10R	BSV14X	
PV14-8F	DNF14-250	BSV10X	
PV14-10R	DNF18-250		

KP-1165 Contents Insulated rings, forks, splices, disconnects, wire joints and crimping tool.

KP-1075 Contents

50 and 100 pc. terminal boxes available as refills. Refer to Terminal Catalog, SA-TM09CB01A.







!R!



	KP-116	6 Contents	
insulated rir ping tool.	ngs, forks, splice	s, disconnects, v	vire joints and
B Each_	10 Ea	ich	5 Each
-8R	P10-8R	BS10	JN218-216
-10R	P10-10R	D18-250B	

1 Each CT-160 Tool KP-1000 Box s D14-188B

50 and 100 pc. terminal boxes available as refills. Refer to Terminal Catalog, **SA-TM09CB01A**.

P-CONN® Screw-On Wire Connector Plastic Kit Boxes

100 Each

Drange P73





50 and 100 pc. terminal boxes available as n Refer to Terminal Catalog, SA-TM09CB01A.

Wing style and n		connectors and	f "Quick-Spin"
100 Each Yellow P1 Orange P73	Red P2	15 Each Blue P4	PQS1 Tool PQS2 Tool Reusable Box
	KP-3059	6 Contents	

5 Each JN418-212

1 Each CT-160 Tool KP-1000 Box

Order the number of kits required. 10

PANDUIT PAN-TY and PAN-STEEL Cable Tie Plastic Kit Boxes

PAN-Ty and PAN-STEEL Cable Tie Plastic Kit Boxes

- Inexpensive kits available with nylon cable ties and stainless steel cable ties
- Rugged polypropylene material
- Positive latch prevents accidental opening
- Once top is closed, cable ties remain in their compartments

PAN-TY Cable Tie Plastic Kit Box



	P-506A Contents	
Natural nylon cable ties a	and mounts for indoor u	ise.
PLT1M-C PLT1.5I-C PLT2S-C Cable Ties	50 Each ABM2S-A Mounts	1 Each KP-505 Box
KI	P-506A-0 Contents	
Weather resistant cable t	ies and mounts for out	door use.
100 Each PLT1M-C0 PLT1.5I-C0 PLT2S-C0	50 Each ABM2S-AT-0 Mounts	1 Each KP-505 Box
Cable Ties		
	KP-505 Contents	
	000 00	

Cable ties and mounts are available as refills.
Refer to Cable Ties & Wiring Accessories Catalog, SA101N275C-WC.

PAN-STEEL Cable Tie Plastic Kit Box



Order the number of kits required.

100 Each	50 Each	10 Each	1 Each
MLT2S	MMP350H	PCSS-5"	HTMT Tool
MLT2H	Marker Plate	PCSH-5"	KP-505 Box
Stainless		Cushion Sleeve	
Steel Ties			

(1) Plastic Box Only		

Stainless steel cable ties, marker plates and cushion sleeving are available as refills.

Refer to PAN-STEEL Catalog SA101N16J-NL.

PANDUIT® PAN-TY® Cable Tie Steel Kit Boxes

PAN-Ty and PAN-STEEL Cable Tie Plastic Kit Boxes

- Sturdy steel kits have individual compartments with
 a starter selection of nylon cable ties, mounts
 and terminals
 Convenient carrying handle

 Once top is closed, cable ties, mounts and terminals remain in their compartments

PAN-TY Cable Tie and Accessories Steel Kit Box



PLT1M-C	TM2S8-C	1 Each STS2 Tool
PLT1.5I-C	ABM2S-A-C	K-503 Box
PLT2S-C	Mounts	
PLC2S-S10-C Cable Ties		

KP-504 Contents

Refer to page 5 for storage slide racks and base.

Cable ties and mounts are available as refills.
Refer to Cable Ties & Wiring Accessories Catalog, SA101N275C-WC.

PAN-TY Cable Tie and PAN-TERM® Terminal Steel Kit Box



K-205 Contents Natural nylon cable ties with tool and terminals with crimping tool.					
100 E	Each	50 Each	1 Each		
PLT1M-C PLT1.5I-C PLT2S-C	BSV18X-C BSV14X-C PV18-6I F-C	BSV10X-C PV10-10LF-C Terminals	GTS Cable Tie Tool CT-100 Crimping Tool K-200 Box		
Cable Ties	PV14-8LF-C PV14-10LF-C	rerminais	K-200 BOX		
	Terminals				

K-200 Contents

50 and 100 pc. terminal boxes are available as refills. Refer to Terminal Catalog **SA-TM09CB01A**.

Cable ties are available as refills. Refer to Cable Tie & Wiring Accessories Catalog, SA101N275C-WC.

Order the number of kits, slide racks and bases required.

PANDUIT® Industrial Maintenance Steel Kit Boxes

PAN-TERM® Terminal Steel Kit Boxes


- · Sturdy steel kits have individual compartments with a starter selection of terminals
- · Additional terminals available
- · Convenient carrying handle
- Once top is closed, terminals remain in their compartments

K-1102 Contents
Vinyl insulated locking forks and butt splices.









50 Each PV10-10LF BSV10X

<u>1 Each</u> CT-100 Crimping Tool K-1000 Box

50 and 100 pc. terminal boxes are available as refills. Refer to Terminal Catalog SA-TM09CB01A.

Industrial Maintenance Steel Kit Boxes



50 and 100 pc. terminal boxes are available as refills.
Refer to Terminal Catalog SA-TM09CB01A.
Cable ties, marking tape and marker pens are available as refills.
Refer to Cable Tie & Wiring Accessories Catalog, SA101N275C-WC.

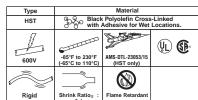
K1-PNKIT Contents						
Nylon insulate	ed terminals,	cable ties,	marking syst	em and		
installation to	ol.					
100 Each		50 Each		25 Each		
DNF18-250	PN18-6LF	BSN18	PN10-10LF	BSN10		
DNF14-250	PN18-8F	BSN14	PN10-10R			
PN14-610R	PN14-10R	DV10-25	0			
PN18-610R	PN14-8LF					
100 Each			1 Each			
PLT2S Cable Ties		CT-260 Installation Tool				
MP 150 Marker Tags		PMD-0-9 Marking Dispenser and Tape				
PX-0 Marker Pen			-			
K-1001 E	Вох					

HST Thick Wall Heat Shrink

PANDUIT Heat Shrink Tubing Standard Packages



- Suitable for wet locations and direct burial according to UL 486D Provides excellent protection above or below ground level Adhesive lined inner wall seals and protects against moisture









Thick Wall Heat Shrink Part Number System

	<u>H\$</u>	<u>T 0.4 - 3 - Q 2</u>		
				1
TYPE	Expanded Diameter	PC Length	Package Quantity	Color
HST	0.440"(10.2mm)	3 - 3"(76.2mm)	1 - 1 Pc.	None-Blad
	0.880"(20.3mm)	6 - 6"(152.4mm)	2 - 2 Pcs.	2 - Red
	1.1 - 1.10"(27.9mm)	9 - 9"(228.6mm)	3 - 3 Pcs.	
	1.5 - 1.50"(38.1mm)	12 - 12"(304.8mm)	5 - 5 Pcs.	
	2.0 - 2.00"(50.8mm)	48 - 4"(1.2M)	X - 10 Pcs.	
	3.0 - 3.00"(76.2mm)		Q - 25 Pcs.	

Ordering information - HST in Standard Packages

Part Number	Minimum Expanded I.D. In. (mm)	Maximum Recovered I.D. In. (mm)	Conductor Size Range AWG/MCM (mm²)	Minimum Cable O.D. In. (mm)	Maximum Connector O.D. In. (mm)	Tube Length In. (mm)	Std. Pkg. Qty.
HST0.4-6-3	.40" (10.1)	.15" (3.8)	#12-#6	0.170"	.350"	6" (152.4)	3 Pcs.
HST0.4-6-X‡			(4-10)	(4.3)	(8.9)	6" (152.4)	10 Pcs.
HST0.8-6-3	.80" (20.3)	.20" (5.1)	#8-#1/0	.240"	.650"	6" (152.4)	3 Pcs.
HST0.8-6-X‡			(10-50)	(6.1)	(16.5)	6" (152.4)	10 Pcs.
HST0.8-9-X‡					' '	9" (228.6)	10 Pcs.
HST0.8-12-5‡						12" (304.8)	5 Pcs.
HST1.1-6-3	1.10" (27.9)	.37" (9.4)	#2-#4/0	.400"	.875"	6" (152.4)	3 Pcs.
HST1.1-6-X‡			(35-95)	(10.1)	(22.2)	6" (152.4)	10 Pcs.
HST1.1-9-2						9" (228.6)	2 Pcs.
HST1.1-9-X‡						9" (228.6)	10 Pcs.
HST1.1-12-5‡						12" (304.8)	5 Pcs.
HST1.5-9-X	1.50" (38.1)	.50" (12.7)	#3/0-400 MCM	.600"	1.190"	9" (228.6)	10 Pcs.
HST1.5-12-1			(95-185)	(15.2)	(30.2)	12" (304.8)	1 Pc.
HST1.5-12-5						12" (304.8)	5 Pcs.
HST2.0-9-5	2.00" (50.8)	.65" (16.5)	250-750 MCM	.750"	1.600"	9" (228.6)	5 Pcs.
HST2.0-12-2			(240-500)	(19.1)	(40.6)	12" (304.8)	2 Pcs.
HST3.0-12-2	3.00"(76.2)	1.00" (25.4)	600-1250 MCM (300-625)	1.20" (30.5)	2.250" (57.2)	12" (304.8)	2 Pcs.

Order in multiplies of Std. Pkg. Qly.

‡For Red, add 2 to end of part number package suffix (Example HST0.4-3-Q2)

≈ Shrink ratios are approximations; please refer to above ordering information for the exact Min. Expanded and Max. Recovered I.D.'s.

Order the number of kits, slide racks and bases required.


PANDUIT® Heat Shrink Tubing in Plastic Boxes

- Provide organized storage for a wide variety of parts in one convenient location
- Informative label eliminates guesswork: -specifies correct heat shrink usage based on wire size and/or connector size
- -provides reorder part number information
- Once top is closed, loose pieces remain in there six compartments
- · Available with non-adhesive or adhesive lined heat shrink tubing for dry and damp locations

























PANDUIT® Industrial Maintenance Steel Kit Boxes & Slide Racks



See below for storage slide racks and base

	K-504 Contents						
100 Each		50	30 Each				
DV18-250B	DV14-250B	BSV18X	PV10-10LF	P1 P-Conn"			
PV18-6LF	PV14-10R	BS14X	PV10-10R	P73 P-Conn			
PV18-8F	PV14-8LF	DV10-250					
Terminals		Terminals					
100 Each		25 Each		20 Each			
PLT2S Cable Ties		BVS10X		P2 P-CONN			
Terminals							
1 Each							
CT-260 Installation Tool							
PMD-0-9 Marking Dispenser and Tape							
K-1001 Box							

K-503 Contents

50 and 100 pc. terminal boxes are available as refills. Refer to Terminal Catalog **SA-TM09CB01A**.

Cable ties and mounts are available as refills.

Refer to Cable Tie & Wiring Accessories Catalog, SA101N275C-WC.

- · Storage slide racks are available in two-drawer, four drawer and six-drawer models. Holds PANDUIT steel kit boxes
- · Base accommodates all three storage
- Mounting holes are supplied on top and bottom for mounting to benches, shelves, or other slide racks



Base and slide racks are sold separately

SR2 Contents

SR6 Contents (1) SIx-Drawer Slide Rack - 16.375" high by 15.25" wide by 11.75" deep

SRB Contents commodates SR2, SR4 and SR6 Slide Racks

Slide racks will accommodate the following PANDUIT kits:

K-1000 K-1001 K-1100 K1-PNKIT K2-PVKIT K-503 K-504 K-1100 K-1102 K-1103 K-1104

Order the number of kits, slide racks and bases required.