

## POWER TRANSFORMER PC MOUNT: SPLIT PACK

# FS24-250

#### **Description:**

The FS24-250 is a dual primary and dual secondary, split bobbin design which operates with either a parallel input of 115V or a series input of 230V. The output voltage will be either 24.0V with a center-tap under a 0.25A load with the secondaries wired in series, or 12.0V under a 0.5A load with the secondaries wired in parallel. The split bobbin design eliminates the need for costly electrostatic shielding.

## **Electrical Specifications (@25C)**

1. Maximum Power: 6.0VA

2. Primary: Series: 230V; Parallel: 115V

3. Secondary: Series: 24.0V CT@ 0.25A; Parallel: 12.0V @ 0.5A

4. Voltage Regulation: 25% TYP @ full load to no load

5. Temperature Rise: 25C TYP6. Hipot tested 100% at 2500 VRMS

#### **Construction:**

Three flange bobbin construction with primaries and secondaries wound side by side for low capacitive coupling.

#### **Agency File:**

UL: File E53148, UL 5085-2 (506), Class B General Purpose Transformer, cUL: File E53148, UL 5085-2 (506), Class B General Purpose Transformer, Canadian Use (CSA 22.2, No.66.2-06)

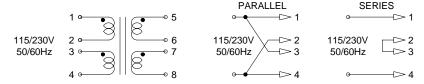
This model is also available in Class 2, UL 5085-3 (1585) version as FS24-250-C2



Dimens	sions:		Units in inches.					
Τ	W	L	А	В	С	D	Е	F

1.312 1.312 1.625 0.250 0.350 1.280 0.041 0.020 0.234 Weight: 0.44 lbs

## Schematic:




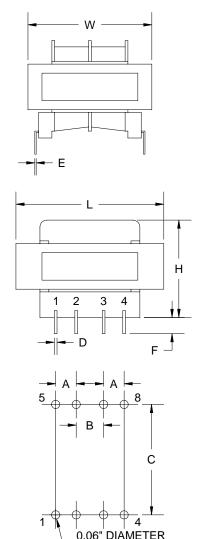
**RoHS Compliance:** As of manufacturing date February 2005, all standard products meet the requirements of 2002/95/EC, known as the RoHS initiative.

As of April 7, 2008, UL standards 506 and 1585 will be migrated to UL 5085-2 and 5085-3, respectably.

Web: www.TriadMagnetics.com Phone 951-277-0757 Fax 951-277-2757

22520B Temescal Canyon Road Corona, California 92883





**Board Layout** 

HOLE

Publish Date: April 11, 2008

<sup>\*</sup> Upon printing, this document is considered "uncontrolled". Please contact Triad Magnetics' website for the most current version.