

POWER TRANSFORMER PC MOUNT: SPLIT PACK

FS12-090

Description:

The FS12-090 is a dual primary and dual secondary, split bobbin design which operates with either a parallel input of 115V or a series input of 230V. The output voltage will be either 12.6V with a center-tap under a 0.09A load with the secondaries wired in series, or 6.3V under a 0.18A load with the secondaries wired in parallel. The split bobbin design eliminates the need for costly electrostatic shielding.

Electrical Specifications (@25C)

- 1. Maximum Power: 1.1VA
- 2. Primary: Series: 230V; Parallel: 115V
- 3. Secondary: Series: 12.6V CT@ 0.09A; Parallel: 6.3V @ 0.18A
- 4. Voltage Regulation: 25% TYP @ full load to no load
- 5. Temperature Rise: 25C TYP
- 6. Hipot tested 100% at 2500 VRMS

Construction:

Three flange bobbin construction with primaries and secondaries wound side by side for low capacitive coupling.

Agency File:

UL: File E53148, UL 5085-2 (506), Class B General Purpose Transformer, cUL: File E53148, UL 5085-2 (506), Class B General Purpose Transformer, Canadian Use (CSA 22.2, No.66.2-06)

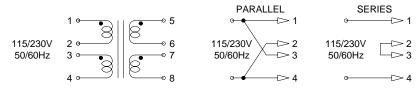
This model is also available in Class 2, UL 5085-3 (1585) version as FS12-090-C2



Dimensions: Units in inches.								
Н	W	L	А	В	С	D	E	F
0.937	1.125	1.375	0.250	0.250	1.200	0.041	0.020	0.234
M_{a}								

Weight: 0.17 lbs


Schematic:

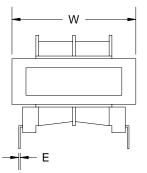


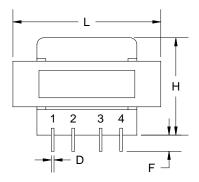
RoHS Compliance: As of manufacturing date February 2005, all standard products meet the requirements of 2002/95/EC, known as the RoHS initiative.

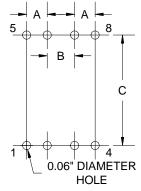
As of April 7, 2008, UL standards 506 and 1585 will be migrated to UL 5085-2 and 5085-3, respectably.

* Upon printing, this document is considered "uncontrolled". Please contact Triad Magnetics' website for the most current version.









Board Layout