

**POWER AMPLIFIER SUPPORT COMPONENTS** 

# **APPLICATION NOTE PA95**


HTTP://WWW.APEXMICROTECH.COM (800) 546-APEX (800) 546-2739

## **EVALUATION KIT**

EK19 is an easy to use engineering platform for prototype evaluation. It accommodates only the straight pin version of the amplifier. The PC board is also a good starting point for an application specific layout. Provided items include: PC board, heatsink rated at 5.3°C/W, socket, thermal washers, ceramic bypass capacitors and transient voltage suppressors. The amplifier is sold separately. Common hardware such as screws, nuts and user's preference for I/O connectors are not provided.

## **HEATSINKS**

The following heatsinks are mechanically compatible with this amplifier. Thermal ratings are for optimum mounting in free air.



#### HS20 1.3°C/W

The HS20 is designed to be fastened vertically to a PC board with screws.




### HS27 5.3°C/W

The HS27 is designed to be fastened vertically to a PC board by soldering.

Many other heatsinks can be used with this amplifier if a hole is drilled and deburred. Requirements for the potential heatsink or chassis member are flatness of 2 mils per inch in an area large enough to fit the package.


# SOCKET



## **MS06**

Part number MS06 consists of 2 socket strips. These are mounted directly in a print circuit board. Use a spacer between the PCB and the heatsink to avoid short circuits.

## **THERMAL WASHER**



# TW13

### NOTES:

- 1. Base material is Kapton MT, 0.002" thick. Do not allow the washer to touch pins of the amplifier.
- 2. For optimum thermal transfer, avoid abrasive handling of washers which can damage their 0.5mil thick layer of thermal compound with which each side is coated.
- 3. The dry thermal compound will flow filling header to heatsink voids as soon as the material reached 60°C.
- 4. Do not store unused thermal washers above 40°C.
- 5. A new washer must be used for each mounting.
- 6. Part number TW13 consists of a package of 10 washers.
- 7. Thermal resistance is 0.2°C/W.