PW172KB



Universal 15 – 19 Watt Series

ITE Switch-Mode Power Supply

3 Year Warranty

- •100-240VAC Universal Input
- •Desktop and Wall-Plug Style with either fixed blades, or Interchangeable Blades* (Kit sold separately)
- •5V to 48V Single Output Models, up to 19W
- Modified and Custom Designs Available
- •Regulated Output with Low Ripple
- Impact-Resistant Polycarbonate Enclosure
- •No load Power Consumption < 0.5W
- •Meets EISA Requirements (see next page for details).
- •Meets Energy Star Level IV



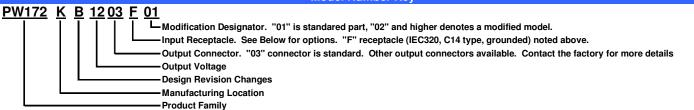






1 of 3

Specifications	All Specifications are typical at nominal input, full load at 25°C unless otherwise stated.
AC Input 100-240VAC, -/-10% (class I), +6%, -10% (class II), 47-63	MTBF 3 Hz, 1Ø. >100,000 hours (calculated)
Input Current	Hold-up Time
90VAC: 0.5A	18 ms min. @ 115VAC
Inrush Current	Overvoltage Protection
Inrush limiting provided.	Built-in
Input Fuses	Overload Protection
Internal Primary Current Fuse is provided.	Hiccup Mode
Efficiency	Short Circuit Protection
Meet EISA Requirements – see page 2	Hiccup Mode
Output Voltage	Topology
See chart.	Switching – Fixed Frequency Flyback
Output Power	Approvals and Safety Standards
See chart	EN/IEC/CSA/UL60950-1, EMC: EN55022/55024/61000
Ripple and Noise	Dielectric Withstand
1% pk-pk max., 20MHz BW	Input-Output: 3000VAC, Input-GND: 1500VAC, Output-GND: 500VDC
Line & Load Voltage Regulation	Operating Temperature
Excluding Cord: Line: +/- 1%, Load: +/-5%.	0° to 40°C, no derating
Transient Response	Storage Temperature
500μs max., 50% load step, typical	-30 to +85°C.
Minimum Load	Relative Humidity
Not required.	5% to 95%, non-condensing
Case Material:	Altitude
Black 94V0 Polycarbonate	0 to 10,000 ft.
Case Dimensions: See outline drawing.	Output Connections: Cable: 18AWG, 1800mm (5V & 6V models: 1500mm), 2 conductor. Connector: 2.5mm barrel type (Ault #3) connector, center contact (+). Other connector options are available.



SL Power Electronics Corp • 6050 King Drive Ventura, CA 93003 • Phone 805.486.4565 • Fax 858.712.2040 • Email: info@slpower.com • www.slpower.com

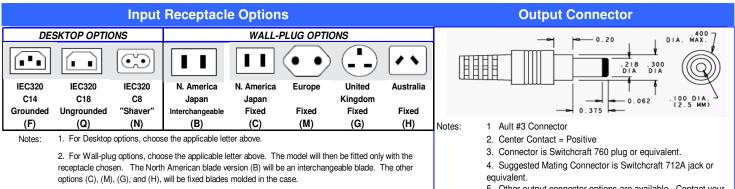
PW172KB

Universal 15-19 Watt Series ITE Switch Mode Power Supply

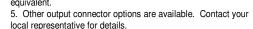
3 Year Warranty

Model Number	Volts (V)	Output Current (max)	Max Watts	Ripple (Vp-p max)
PW172KB0503F01	5 V	3.00 A	15.0 W	50mV
PW172KB0603F01	6 V	2.50 A	15.0 W	60mV
PW172KB0903F01	9 V	2.00 A	18.0 W	90mV
PW172KB1203F01	12 V	1.50 A	18.0 W	120mV
PW172KB1503F01	15 V	1.20 A	18.0 W	150mV
PW172KB1803F01	18 V	1.00 A	18.0 W	180mV
PW172KB2403F01	24 V	0.75 A	18.0 W	240mV
PW172KB4803F01	48 V	0.40 A	19.2 W	480mV

Note: Part numbers above include #3 output connector and IEC320 C14 grounded input receptacle. See below for other options.



3. Blade Kit is available which will include one each of a EU, UK, and Aust blade. Kit part number is KT1027K. Can be used with (B) version only, to allow blades to be interchanged.



2007 Energy Independence and Security Act - EISA

The Energy Independence and Security Act of 2007 was passed in December of 2007 and addresses minimum efficiency standards and standby levels for Class A external power supplies that are 250 Watts and under. This law stipulates that external power supplies manufactured on July 1, 2008 and beyond meet certain minimum efficiency and standby criteria as defined below.

Minimum Efficiency Criteria:

Active mode is defined as when a power supply's input is connected to a line voltage AC and it's output is connected to a DC or AC load, drawing a portion of the product's power output. Depending upon the power rating for the power supply, it must meet the minimum efficiency criteria outlined below.

Energy-Efficiency Criteria for Active Mode:

Output Power on Adapter Label	Minimum Average Efficiency Percentage	
0 to < 1 Watt	\geq 0.50 * output power on the label	
> 1 watt to \leq 51 watts	\geq [0.09 * Ln (output power on adapter label)] + 0.50	
> 51 watts	≥ 0.85	
Energy Consumption Criteria for No Load Mode: The power supply must also meet a requirement for when its input is connected to line voltage AC but its output is not connected to a load.		

n the nower output of the supply, it must keep its energy consumption below the following value Depe

Depending upon the power output of the supply, it mus	t keep its energy consumption below the following values.
Output Power on Adapter Label	Maximum Power Consumption in No-Load Mode
0 to < 250 Watts	≤ 0.50 watts

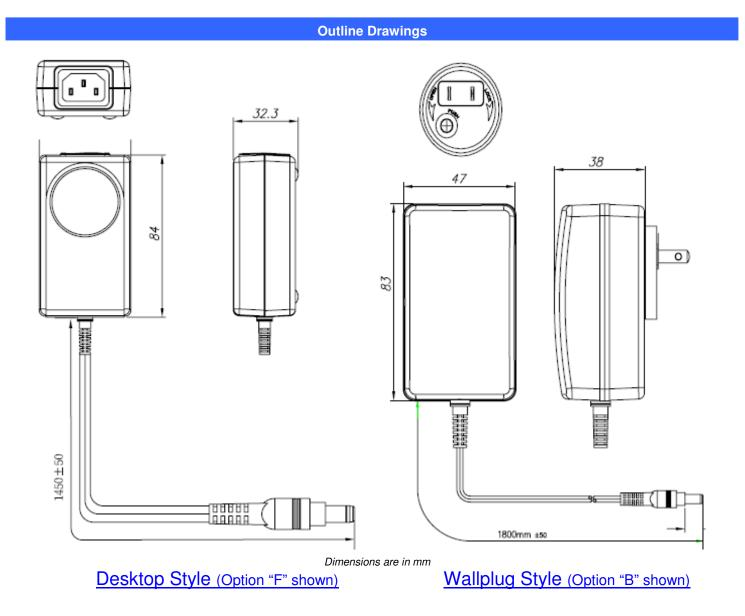
(0 to < 250 Watts	<u> </u>	5



Universal 15-19 Watt Series

ITE Switch Mode Power Supply

3 Year Warranty



Data Sheet © 2009 SL Power Electronics Corp. The information and specifications contained herein are believed to be correct at the time of publication. Rev. 8-10-2009 However, SL Power accepts no responsibility for consequences arising from reproduction errors or inaccuracies. Specifications are subject to change without notice.