Rev. 7.8.09 4 LPS40 Series

LPS40 Series

40 Watts

Total Power: 40 - 55 Watts **Input Voltage:** 85 - 264 VAC 120 - 300 VDC # of Outputs:

Single



- Universal input
- 3" x 5" footprint
- Less than 1U high
- Remote sense
- Terminal block option (-T)
- Built-in EMI filter
- Low output ripple
- Adjustable output
- Overvoltage protection
- Overload protection
- 110 KHz switching frequency
- LPX40 enclosure kit available

Safety

• UL UL60950 E132002

CSA 22.2-234 Level 3 CSA

LR53982C

• NEMKO EN 60950/EMKO-TUE P94100375 (74-sec)203

Certificate and report 1119, 1125, 1126, 1127

• CE Mark (LVD)





1 of 3

Electrical Specifications

Input

Input range: 85 - 264 VAC; 120 - 300 VDC

Frequency: 47 - 440 Hz

< 18 A peak @ 115 VAC; < 36 A peak @ 230 VAC, cold start @ 25 °C Inrush current:

Input current: 1 A max. (RMS) @ 115 VAC Efficiency: 70% typical at full load

EMI filter: FCC Class B conducted; CISPR 22 Class B conducted;

EN55022 Class B conducted; VDE 0878 PT3 class B conducted

Safety ground < 0.5 mA @ 50/60 Hz, 264 VAC input

leakage current:

Output

Maximum power: 40 W for convection; 55 W with 30CFM forced air

Adjustment range: -5. +10% minimum

Hold-up time: 20 ms @ 40 W load, 115 VAC nominal line

Overload protection: Short circuit protection on all outputs

Case overload protected @ 110-145% above peak rating

Overvoltage protection: 5 V output; 5.7 to 6.7 VDC. Other outputs 10% to 25% above nominal

output

Remote sense: Compensates for 0.5 V lead drop minimum

Will operate without remote sense connected

Reverse connection protected





Rev. 7.8.09_4 LPS40 Series 2 of 3

Environmental Specifications

Operating temperature: 0° to 50 °C ambient. Derate each output 2.5% per degree from 50° to 70 °C, -20 °C start up.

Storage temperature: -40 °C to +85 °C Temperature coefficient: ± 0.4% per °C

Electromagnetic Designed to meet IEC 801, -2, -3, -4, -5, -6, Level 3

susceptibility:

Humidity: Operating; non-condensing 5% to 95% RH

Vibration: Three orthogonal axes, sweep at 1 oct/min, 5 min. dwell at four major resonances 0.75G peak 5Hz

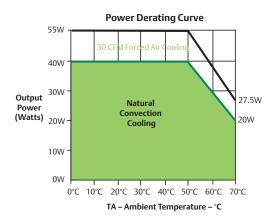
to 500Hz, operational

MTBF demonstrated: > 550,000 hours at full load and 25 °C ambient conditions

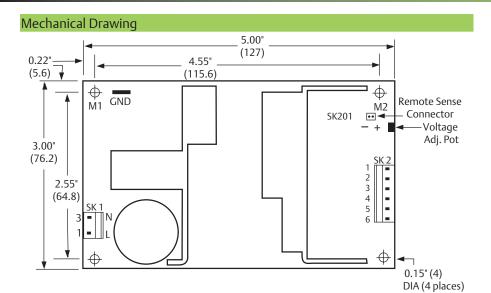
Ordering Information											
Model Number	Output Voltage	Minimum Load	Maximum Load with Convection Cooling	Maximum Load with 30CFM Forced Air	Peak Load ¹	Regulation ²	Ripple P/P (PARD) ³				
LPS41(-T)	3.3 V	0A	8 A	11 A	12 A	± 2%	50 mV				
LPS42(-T)	5 V	0A	8 A	11 A	12 A	± 2%	50 mV				
LPS43(-T)	12 V	0A	3.3 A	4.5 A	5 A	± 2%	120 mV				
LPS44(-T)	15 V	0A	2.6 A	3.6 A	4 A	± 2%	150mV				
LPS45(-T)	24 V	0A	1.7 A	2.3 A	2.5 A	± 2%	240mV				
LPS48(-T)	48 V	0A	0.9 A	1.2 A	1.3 A	± 2%	480 mV				

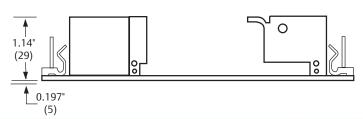
^{1.} Peak current lasting < 30 seconds with a maximum 10% duty cycle.

- 2. At 25 °C including initial tolerance, line voltage, load currents and output voltages adjusted to factory settings.
- 3. Peak-to-peak with 20 MHz bandwidth and 10 μ F in parallel with a 0.1 μ F capacitor at rated line voltage and load ranges.
- 4. (-T) indicates Terminal Block option for input and output (instead of Molex type)



Rev. 7.8.09_4 LPS40 Series 3 of 3





Pin Assignments										
Connector	LPS41	LPS42	LPS43	LPS44	LPS45	LPS48				
SK1-1	Line	Line	Line	Line	Line	Line				
SK1-3	Neutral	Neutral	Neutral	Neutral	Neutral	Neutral				
SK2-1	+3.3V	+5V	+12V	+15V	+24V	+48V				
SK2- 2	+3.3V	+5V	+12V	+15V	+24V	+48V				
SK2-3	+3.3V	+5V	+12V	+15V	+24V	+48V				
SK2-4	Common	Common	Common	Common	Common	Common				
SK2-5	Common	Common	Common	Common	Common	Common				
SK2-6	Common	Common	Common	Common	Common	Common				
SK201-1	+Sense	+Sense	+Sense	+Sense	+Sense	+Sense				
SK201-2	-Sense	-Sense	-Sense	-Sense	-Sense	-Sense				

Mating Connectors

AC Input: Molex 09-50-8031 (USA) Not required for (-T) option

09-91-0300 (UK) PINS: 08-52-0113

DC Outputs: Molex 09-50-8061 (USA) Not required for (-T) option

09-91-0600 (UK) PINS: 08-52-0113

Remote Molex 22-01-2025 Sense: PINS: 08-52-0123

Emerson Network Power Connector Kit #70-841-006, includes all of the above

- 1. Specifications subject to change without notice.
- 2. All dimensions in inches (mm), tolerance is ±0.02" (±0.5mm)
- 3. Mounting holes M1 and M2 should be grounded for EMI purposes.
- 4. Mounting hole M1 is safety ground connection.
- 5. Specifications are for convection rating at factory settings at 115 VAC input, 25°C unless otherwise stated.
- 6. Warranty: 2 year
- 7. Weight: 0.5 lbs/0.23kg

Americas

5810 Van Allen Way Carlsbad, CA 92008 USA

Telephone: +1 760 930 4600 Facsimile: +1 760 930 0698

Europe (UK)

Waterfront Business Park Merry Hill, Dudley West Midlands, DY5 1LX United Kingdom

Telephone: +44 (0) 1384 842 211 Facsimile: +44 (0) 1384 843 355

Asia (HK)

14/F, Lu Plaza 2 Wing Yip Street Kwun Tong, Kowloon Hong Kong

Telephone: +852 2176 3333 Facsimile: +852 2176 3888

For global contact, visit:

www.PowerConversion.com techsupport.embeddedpower @emerson.com

While every precaution has been taken to ensure accuracy and completeness in this literature, Emerson Network Power assumes no responsibility, and disclaims all liability for damages resulting from use of this information or for any errors or omissions.

Emerson Network Power.

The global leader in enabling business-critical continuity.

AC Power

Connectivity

DC Power

Embedded Computing

Embedded Power

Monitoring

Outside Plant

Power Switching & Controls

Precision Cooling

Racks & Integrated Cabinets

Services

Surge Protection

EmersonNetworkPower.com

Emerson Network Power and the Emerson Network Power logo are trademarks and service marks of Emerson Electric Co. ©2009 Emerson Electric Co.