ENFIS UNO Tag Array Green 520nm

Smart, powerful, compact, efficient, reliable light

Features & Benefits

- Intense, high-power Green spot source
- Ultra-high power density
- Long-life and reliable, high-performance due to excellent thermal conductivity

Outline Specification

- 2100 mW Typical Radiant Flux
- 980 Lumens Typical Luminous Flux
- 0.5cm² Aperture
- 4200mW/cm² Power density
- Input Power: 38W
- Typical thermal resistance <0.7°C/W

Light Engine Integration

Enfis can eliminate the time, cost and risk of integration by offering our arrays as part of a complete light engine solution

Thermal Management

Enfis arrays are designed to provide excellent thermal conductivity and to be integrated effectively with thermal hardware to ensure optimum performance and life

Optics


Enfis Uno arrays provide excellent spot source with Lambertian emission characteristics. Enfis technical experts can advise a range of optical solutions to match your requirements.

Power Management

Enfis provides a range of featurerich, powerful drivers and power supplies for our arrays. Our applications team can provide you with a solution for your specific requirements.

Applications & Markets

- Architectural lighting
- Entertainment lighting
- Backlighting
- Signs
- Illumination
- Effect lighting
- Forensics



ENFIS LIMITED Technium 2, Kings Road, Swansea Waterfront, Swansea, SA18PJ, UK Tel +44 (0)1792 485660 Fax +44 (0)1792 485537 www.enfis.com info@enfis.com

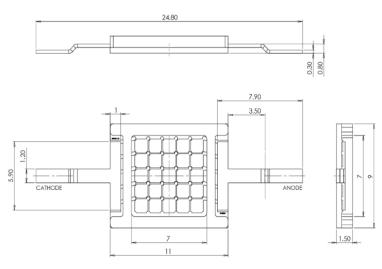


ENFIS UNO Tag Array Green 520nm

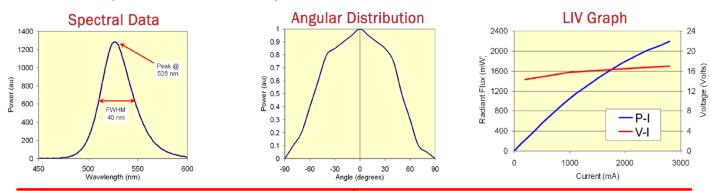
Technical Specification

Electro-Optical Characteristics

Item	Min	Тур	Max
Rated Current If (mA)		2350	
Forward Voltage Vf (Volts)	14	16	20
Peak Wavelength λp (nm)	510	520	530
Dominant Wavelength λd (nm)	518	528	538
Spectral Width Δλ (nm)	32	37	42
Total Radiant Flux ΦR (mW)	1500	2100	
Radiant Flux Density ΦR/A (mW/cm ²)	3000	4200	
Total Luminous Flux ΦL (Lumens)	700	980	
Luminous Flux Density ΦL/A (Im/cm ²)	1400	1960	
Total Electrical Power P (W)		38	



All measurements performed at a heatsink temperature of 25°C



Heat Generation

Proper thermal design of the end product is of paramount importance. The operational junction temperature of each LED chip should be kept below 125°C. Please contact Enfis for further support in this matter.

Handling LED Array

Contact with the encapsulation on the surface of the LED array must be avoided to prevent damage. Do not apply pressure to the encapsulation or allow it to come into contact with sharp objects. During operation the encapsulation will be hot and contact should be avoided

Static Electricity

Care must be taken when handling, these products are sensitive to static electricity. Observe static handling precautions.



Cleaning

Avoid touching the LED array surface. To clean—BLOW surface with either dry air or nitrogen gas

Eye Safety Precautions

The light output of the products may cause injuries to human eyes in circumstances where the products are viewed directly with unshielded eyes for more than a few seconds.

Please refer to IEC 60825-1:2001 for further information



ENFIS LIMITED Technium 2, Kings Road, Swansea Waterfront, Swansea, SA18PJ, UK Tel +44 (0)1792 485660 Fax +44 (0)1792 485537 www.enfis.com info@enfis.com

